# OPERATIONAL READINESS REVIEW GUIDANCE

March 2022

Public Health Emergency Preparedness (PHEP) Cooperative Agreement

Budget Period 3: July 1, 2021 – June 30, 2022



# **Acknowledgements**

This document was developed by the Centers for Disease Control and Prevention (CDC), Center for Preparedness and Response (CPR), Division of State and Local Readiness (DSLR). The PHEP ORR was informed by 10 work groups representing more than 200 subject matter experts from CDC, state and local jurisdictions, and national partners who identified state and local preparedness evaluation priorities and proposed new evaluation content.

## Rachel Nonkin Avchen, MS, PhD

Chief, Evaluation and Analysis Branch, DSLR

## Christine Kosmos, RN, BSN, MS

Director, DSLR

### **Kate Corvese Noelte**

MPH Deputy Division Director, DSLR

## Christopher Reinold, PhD

Team Lead, Measurement, Evaluation, and Translation, Evaluation and Analysis Branch, DSLR

## **Project Team**

Suzette Brown

Brenda Chen

Michael Fanning

**David Hurst** 

**Terrance Jones** 

**Thomas Morris** 

Nevin Krishna

Paul Renard

Brenda Silverman

**Linda Tierney** 

Jessica Tomov

## Other CDC Contributors

CDC Centers, Institutes, and Offices subject matter experts

## **Special Thanks**

Association of Public Health Laboratories

Association of State and Territorial Health Officials

Federal Emergency Management Agency

PHEP recipients and state and local preparedness subject matter experts

**Public Health Accreditation Board** 

National Association of County and City Health Officials

U.S. Department of Health and Human Services, Office of the Assistant Secretary for Preparedness and Response

iii

# **Table of Contents**

IN	TRODUCTION	4
SE	ECTION 1: JURISDICTIONAL DESCRIPTIVE AND DEMOGRAPHIC INFORMATION	5
	Section Organization	. 5
	Jurisdictional Structure Sheet (JSS)	. 6
	Critical Contact Sheet (CCS)	. 8
	Jurisdictional Data Sheet (JDS) States, Directly Funded Locality (DFLs), Local Planning Jurisdictions, Territories and Freely Associated States (TFAS)	11
	Partner Planning Sheet (PPS)	14
	Workforce Development and Training (WDT)	17
SE	ECTION 2: EVALUATION OF PLANS	20
	Section Organization	20
	Capability 1: Community Preparedness	21
	Capability 2: Community Recovery	27
	Capability 3: Emergency Operations Coordination	29
	Capability 4: Emergency Public Information and Warning	37
	Capability 5: Fatality Management	41
	Capability 6: Information Sharing	46
	Capability 7: Mass Care	49
	Capability 8: Medical Countermeasure Dispensing and Administration	53
	Capability 9: Medical Materiel Management and Distribution	61
	Capability 10: Medical Surge	69
	Capability 11: Nonpharmaceutical Interventions	74
	Capability 12: Public Health Laboratory Testing	76
	Capability 13: Public Health Surveillance and Epidemiological Investigation	81
	Capability 14: Responder Safety and Health	87
	Capability 15: Volunteer Management	92

SEC	TION 3: OPERATIONS	95
9	Section Organization	95
(	Operational Activity	96
F	Facility Setup Drill (FSD)	102
9	Site Activation Drill (SAD)	103
9	Staff Notification and Assembly Drill (SNA)	105
[	Dispensing Throughput Drill (DTD)	107
	Tabletop Exercise (TTX) – Anthrax TTX, Pandemic Influenza TTX, Administrative Preparedness TTX, Incident Management COOP TTX, Laboratory COOP TTX	108
	Annual PHEP Exercise (Vulnerable Populations) with Access and Functional Needs (AFN) Partners and Joint Functional Exercise with Emergency Management and Health Care Coalitions (PAR)	
F	Pandemic Influenza: Critical Workforce Group FE (CWG)	114
	Pandemic COVID-19 FE: Vaccination for Critical Workforce Groups and Disproportionately Impacted Populations (VAC)	118
,	Anthrax Distribution Full-scale Exercise (FSE) (DST)	129
,	Anthrax: Dispensing FSE (DSP)	131
F	Pandemic Influenza: FSE (PAN)	133
F	Pandemic COVID-19 Incident Response (RSP)	139
	PHEP-funded Laboratory Response Network for Biological Threats (LRN-B) Biological Sample Testing (LAB)	156
Į	PHEP-funded Laboratory Response Network for Chemical Threats (LRN-C) Chemical Sample Testing Using Core Methods; PHEP-funded LRN-C Chemical Sample Testing Using Additional Methods; and PHEP-funded LRN-C Specimen Packaging and Shipping Exercise (SPaSE) (LAB)	157
F	PHEP 24/7 Emergency Contact Drill (BIDIRECTIONAL)	159
APP	PENDIX A: KEY TERMS	160
APP	PENDIX B: 24/7 EMERGENCY CONTACT DRILL	174
(	Overview	174
F	Phase I: Predrill Activities	177
F	Phase II: Drill Activities	180
ŗ	Phase III: Post-drill Activities	180

APPENDIX C: ORR ELEMENTS COMMON TO THE PUBLIC HEALTH ACCREDITATION					-		-
AND PROJECT PUBLIC HEALTH READY (PPHR) STANDARDS	•	• •	•	•	• •	• •	181
APPENDIX D: REFERENCES			•		• •		197
APPENDIX E: ANSWER CHOICE			•		• •		204
Section 1: Jurisdictional Descriptive and Demographic Information							204
Section 2: Evaluation of Plans							217
Section 3: Operations							239

# Introduction

The Centers for Disease Control and Prevention (CDC), Center for Preparedness and Response (CPR), Division of State and Local Readiness (DSLR) administers the Public Health Emergency Preparedness (PHEP) cooperative agreement program. The PHEP program helps build and strengthen public health systems that are ready to respond to and recover from public health emergencies. CDC's Operational Readiness Review (ORR) is a rigorous, evidence-based assessment used to evaluate PHEP program planning and operational functions. The overall evaluation strategy is guided by the <a href="Public Health Emergency Preparedness and Response Capabilities: National Standards for State, Local, Tribal, and Territorial Public Health, which CDC released in 2018 and updated in 2019.">2018 and updated in 2019</a>.

The ORR evaluation is intended to identify strengths and challenges facing preparedness programs as well as recognize areas for improvement and technical assistance. All 62 PHEP recipients and local planning jurisdictions with Cities Readiness Initiative (CRI) funding are required to participate in the ORR process. State recipients are not only responsible for ensuring statewide planning and operational function via the ORR but are also responsible for monitoring, tracking, and conducting local ORRs within their state. States may, at their discretion, review other local planning jurisdictions. See the Jurisdictional Structure Sheet (JSS) for instructions on how to include other local jurisdictions.

CDC encourages PHEP recipients and CRI-funded local planning jurisdictions to use the ORR to demonstrate that 1) risk assessments guide preparedness planning, 2) risk-based, all-hazards emergency plans are maintained, and 3) trainings, drills, and exercises are conducted on a timely basis.

The operational readiness review is not intended to replace other review processes, either at the state or local level. Partial ORR credit is granted for jurisdictions with valid accreditation from the Public Health Accreditation Board (PHAB) or from Project Public Health Ready (PPHR) recognition.

<u>PHAB</u>: Current accreditation exempts recipients from review of planning measures for Capability 13: Public Health Surveillance and Epidemiological Investigation with relevant ORR credit applied for those measures. States have the option to exempt local planning jurisdictions with current PHAB accreditation from Capability 13 review.

PPHR: This is a criteria-based training and recognition program created by the National Association of County and City Health Officials (NACCHO) and the CDC to help local health departments (LHDs) develop core public health preparedness competencies. This intensive 18-month program provides LHDs with the structure to build training and preparedness capacity using a continuous quality improvement model. Local planning jurisdictions with current PPHR recognition may be exempt from Section 2: Evaluation of Plans (capability planning elements) of the ORR. States will designate any local exemptions as applicable. The JSS form provides more detail.

# **Section 1: Jurisdictional Descriptive and Demographic Information**

# **Section Organization**

The ORR is organized into three sections: 1) descriptive and demographic, 2) planning, and 3) operations. Section 1 provides guidance about reporting and evaluating descriptive information for the jurisdiction and is organized as described below.

The dark blue tables provide information about the specific element, pertinent detail on what is required for data entry, and why it is important. The light blue tables describe how the reviewer will evaluate the information and when updates are required (submission frequency). Whether responsible for data entry or review, jurisdictions should read both tables to fully understand the ORR guidelines.

Element	Data Entry Guidance	Significance
Standardized nomenclature is used to label each measure. Elements and sub-elements are uniquely labeled using the three-letter acronym of the form.	Data entry guidance provides detail and clarifies expectations about what is measured.	The implication of the element is described.
<ul> <li>Jurisdictional Structure Sheet (JSS)</li> <li>Jurisdictional Data Sheet (JDS)</li> <li>Partner Planning Sheet (PPS)</li> </ul>		
<ul> <li>Workforce Development and Training (WDT)</li> <li>For example, "JSS2.a" refers to the Jurisdictional Structure Sheet, element 2, sub-element a.</li> </ul>		
Note. The Critical Contact Sheet (CCS) collects contact information (name, phone, address, and email) about key staff and is not numbered since reference can easily be made to the person or position title.		

Reviewer Guidance	Documentation	Submission Frequency
Reviewer guidance provides detail and clarifies expectations about content	Documentation provides examples about the type of information recipients can submit as evidence to substantiate responses to elements. The examples of required documentation are not exhaustive.	Submission frequency details when ORR data must be submitted for documentation and validation.
components the reviewer must identify to deem the information acceptable as sufficient evidence.	Evidence must include a creation or revision date that is in the acceptable range for a given element's submission frequency (annual, three years, or five years). Draft documents, such as updates to plans or after-action-reports (AARs), are acceptable with written acknowledgement by the PHEP director, or proxy, that the evidence is valid and used to support the PHEP program. Draft plans that do not meet the criteria will be adjudicated by the reviewer as <b>insufficient evidence</b> in the ORR.	Review means the data entered should be re-examined for accuracy. Update means any data that is no longer accurate should be edited. Validate means that supporting evidence must be routinely maintained and documents must have dates within the required range.

# **Jurisdictional Structure Sheet (JSS)**

## **Definition**

The primary purpose of the JSS is to confirm the organizational configuration the state maintains for preparedness planning and evaluation. Preparedness directors or their proxies must complete and submit the JSS before any local ORRs can begin. Only states complete this information.

Element	Data Entry Guidance	Significance
JSS1 ORR evaluation of Public Health Emergency Preparedness and Response Capabilities include  (Select relevant capabilities 1–15 for each local planning jurisdiction.)	Review the structure of local planning jurisdictions. States must review all local jurisdiction receiving CRI funding and those previously identified as planning partners. However, states are required to determine what planning capabilities are evaluated at the local level. See <a href="Public Health Emergency Preparedness">Public Health Emergency Preparedness</a> and Response Capabilities: National Standards for <a href="State">State</a> , Local, Tribal, and Territorial Public Health. States must demonstrate local jurisdictional coverage for all capabilities exempted from local review. Additionally, states can choose to evaluate additional local jurisdictions.	Public Health Emergency Preparedness and Response Capabilities: National Standards for State, Local, Tribal, and Territorial Public Health describes the components necessary to advance jurisdictional public health preparedness and response capacity. The capability standards serve as a state, local, tribal, and territorial resource to assess, build, and sustain preparedness and response capacity.
Reviewer Guidance	Documentation	Submission Frequency
Review information for accuracy and completeness. Ensure it is understood that states must substantiate oversight of any exempted local capability during the state ORR.	Submit the JSS. PHAB accreditation and NACHHO recognition dates are sent directly to CDC. States exempting locals of planning capabilities without valid accreditation or recognition dates will be required to submit supporting evidence in the relevant planning forms that document how the state provides that capability for a local jurisdiction	Review annually and update as necessary.

Element	Data Entry Guidance	Significance
JSS2.a-b Accreditation  a. Public Health Accreditation Board (PHAB)  b. Project Public Health Ready (PPHR)	Review expiration date for accreditation and upload corresponding accreditation certificate (or equivalent evidence). Accreditation evidence indicates a jurisdiction's interest in waiving applicable components of the ORR.	PHAB is a national public health accreditation program that demonstrates a health department's commitment to quality improvement, performance management, accountability, transparency, and the capacity to deliver the 10 Essential Public Health Services. The accreditation process focuses on general public health surveillance and epidemiological investigation and parallels Capability 13 review in the ORR; thus, PHAB accreditation qualifies for limited exemption from components of the ORR review process. States have the option to exempt local planning jurisdictions with current PHAB accreditation from Capability 13 review.  PPHR is a criteria-based training and recognition program created by NACCHO and CDC to help LHDs develop core public health preparedness competencies. This intensive 18-month program provides LHDs with the structure to build training and preparedness capacity using a continuous quality improvement model. Local planning jurisdictions with current PPHR recognition may be exempt from Section 2: Evaluation of Plans (capability planning elements) of the ORR. States will designate any local exemptions as applicable.
Reviewer Guidance	Documentation	Submission Frequency
JSS2.a Review accreditation documentation. If current PHAB accreditation is substantiated, Capability 13, Public Health Surveillance and Epidemiological Investigation is exempt from ORR. States have the option to exempt local planning jurisdictions with current PHAB accreditation from Capability 13 review.  JSS2.b Review accreditation documentation. If current PPHR recognition is substantiated, states have the option of waiving any of the 15 planning capabilities in the local ORR.	Submit documentation of current PHAB accreditation/reaccreditation or PPHR recognition, such as approval notification or certificate; it is not necessary to upload the evidence submitted for accreditation/recognition.	Review annually and update as necessary.

## **Critical Contact Sheet (CCS)**

## **Definition**

The CCS Form is used to maintain accurate, up-to-date information for essential personnel. Contact information for every position is required. However, it is acceptable for a single contact to routinely cover multiple positions. Enter the same contact information for each relevant position. Vacant positions must include contact information for the person providing temporary coverage for that function.

Element	Element Data Entry Guidance	
CCS1.a-f Primary CDC PHEP project officer	<b>S1.a-f</b> Primary CDC PHEP project officer  Provide the name of the current primary CDC PHEP project officer and related contact information	
CCS2.a-f Backup CDC PHEP project officer or team lead	Provide the name of the current and backup CDC PHEP project officer or team lead assigned and related contact information	
CCS3.a-f U.S. marshal	Provide the name of the current U.S. marshal and related contact information	U.S. marshal often serves to verify receipt, stage, store (RSS) security
CCS4.a-f Backup U.S. marshal	Provide the name of the backup U.S. marshal and related contact information	
<b>CCS5.a-j</b> Health department emergency operations center (EOC)	Provide the general contact number and address for the health department or emergency management EOC. If there is not a health department EOC number this can be skipped, but the emergency management agency (EMA) EOC number and address must be entered.	
CCS6.a-j Continuity of operations (COOP) EOC	Provide the name and address of the current COOP primary contact; if this is dependent on type of incident or event, provide the position title that will be responsible.	
CCS7.a-j EMA EOC	Provide the name and address of the current primary emergency management agency contact. If this is dependent on type of incident or event, provide the position title that will be responsible.	
<b>CCS8.a-k</b> Health commissioner, secretary of health, state health officer (SHO), minister of health	Provide the name of the lead health officer or health commissioner for the jurisdiction and related contact information.	
CCS9.a-k PHEP director	Provide the name and related contact information of the PHEP director	
CCS10.a-I Medical countermeasure (MCM) coordinator	Provide the name of the MCM coordinator and related contact information	
CCS11.a-I Medical countermeasure (MCM) backup coordinator	Provide the name of the MCM backup coordinator and related contact information	

Element	Data Entry Guidance	Significance	
CCS12.a-l CHEMPACK coordinator	Select "Yes" if the CHEMPACK coordinator is the same as the MCM coordinator. If CHEMPACK coordinator is someone different, provide related contact information.		
<b>CCS13.a-k</b> Law enforcement agencies responsible for MCM security	Provide the name of the current law enforcement agency primary contact and related contact information. If this is dependent on type of incident or event, provide the position title that will be responsible. The agency phone number or non-emergency dispatch number must be entered if a position title (rather than person) is listed as the security contact.		
<b>CCS14.a-k</b> Backup law enforcement agency responsible for MCM security	Provide the name and related contact information for the current backup law enforcement agency or department contact.		
<b>CCS15.a-f</b> Distribution (RSS) lead, supervisor, or chief: name	Provide the name of the current public health department personnel that serves as the distribution planning lead. A contractor is not an acceptable entry.		
CCS16.a-f Backup distribution lead	Provide the name of the current public health department personnel that serves as the distribution planning lead backup. A contractor is not an acceptable entry.		
<b>CCS17.a-k</b> Department of health, public information officer (PIO)	Provide the name of the PIO and related contact information		
CCS18.a-k Department of health, Deputy PIO	Provide the name of the deputy PIO and related contact information.		
CCS19.a-g Influenza program coordinator	Provide the name and related contact information of the current public health department point of contact for the influenza program/coordinator.		
CCS20.a-k Immunization program coordinator	Provide the name and related contact information of the current public health department point of contact for the immunization program/coordinator.		
CCS21.a-g Laboratorian	Provide the name and related contact information of the current public health department laboratory point of contact.		
CCS22.a-g Epidemiologist	Provide the name and related contact information of the current public health department epidemiology point of contact.		
<b>CCS10.a-k</b> Disabilities/Access and Functional Needs (D/ AFN) coordinator or equivalent	Provide the name and related contact information of the current D/AFN point of contact.		

Reviewer Guidance	Documentation	Submission Frequency
Review information for accuracy and completeness regarding staff names, titles, and contact information. Confirm email and phone numbers work and are actively monitored and test the 24/7 number. If a position is vacant, contact information for the staff providing temporary coverage is required; coverage of multiple positions by the same person is acceptable. For instance the MCM coordinator might also cover CHEMPACK coordination.	CCS variables must be complete.	CCS must be reviewed and updated as necessary every six months at a minimum. Update immediately if there is a change to any contact information or staff vacancy.

# Jurisdictional Data Sheet (JDS) States, Directly Funded Locality (DFLs), Local Planning Jurisdictions, Territories and Freely Associated States (TFAS)

## **Definition**

The JDS is used to gather information about the jurisdiction's population and staffing to support medical countermeasure distribution and dispensing. Plans must provide coverage for the entire jurisdictional population given a worst-case scenario. Local planning jurisdictions includes locals with Cities Readiness Initiative (CRI) funding.

Element	Data Entry Guidance	Significance
JDS.State1, JDS.DFL1, JDS.TFAS1, JDS.CRI1 Jurisdiction population.	Population will be automatically entered using Census Bureau data ( <a href="www.census.gov">www.census.gov</a> ). If adjustments to the population estimate are necessary to account for commuters, tourists, or other impacts, insert a modified population.  Provide reasons and source(s) used to update the population in the comments.	MCM dispensing and administration includes vaccines, antiviral drugs, antibiotics, and antitoxins. Dispensing and administrating might require different footprints and staffing rhythms. Identify capacity for both operations in the JDS. Overall population coverage is based on a scenario that requires dispensing/administering MCM to the entire population within 48 hours.
<b>JDS.State2</b> Number of city, county, local, and tribal health departments.	Provide the number of all health departments (not just CRI areas) within the state.	
<b>JDS.State3</b> Number of county, city, tribal, and local health departments required to develop local mass prophylaxis plans.	Provide the number of all health departments (not just CRI areas) required to develop mass prophylaxis plans. This number should not be greater than the number of counties, cities, tribes, and local health departments referenced above.	
<b>JDS.State4, JDS.DFL2, JDS.TFAS2</b> Total sites that receive materiel directly from the RSS facility.	Given worst-case scenario for the primary risk-based threat, provide the total number of sites that receive materiel directly from the RSS whether regional distribution or local dispensing sites (Point of Dispensing (POD) or Dispensing/Vaccination Clinic (DVC)).	Awareness of total number of sites receiving MCM from RSS is necessary to effectively manage distribution and dispensing to the jurisdiction.
Closed POD (CPOD) section.	Collect information about types of CPODs, including health care entities, businesses, government agencies, military installations, academic institutions, and community-based agencies.	CPOD aggregate coverage is used to determine population covered by open POD or alternate sources. In a worst-case scenario, open PODs are used to prophylax those not covered in CPOD plans.

Element	Data Entry Guidance	Significance
JDS.State5a, JDS.DFL3a, JDS.TFAS3a, JDS. CRI2a Jurisdiction dispenses prophylaxis directly to public health responders or critical infrastructure personnel (CIP).	Select "yes" if the jurisdiction dispenses through a closed POD.	
JDS.State5b, JDS.DFL3b, JDS.TFAS3b, JDS. CRI2b Jurisdiction administers vaccine directly to public health responders or CIP.	Select "yes" if the jurisdiction administers through a closed DVC. Select "no" if not responsible for coverage.	
JDS.State6, JDS.DFL4, JDS.TFAS4, JDS.CRI3 Population served by CPODs	Provide the total number of people served by all CPOD types within the jurisdiction (include CPOD population covered by health care entities, businesses, governmental agencies, federally recognized tribal nations, military installations, academic institutions, community-based agencies, and alternate dispensing methods). Estimate should include family and friends if head of household option is utilized.	The total population that is expected in open PODs is reduced by the aggregate number expected at a CPOD.
JDS.State7, JDS.DFL5, JDS.TFAS5, JDS.CRI4 Number of CPODs.	Provide the aggregate number of CPODs in the jurisdiction (include health care entities, businesses, governmental agencies, federally recognized tribal nations, military installations, academic institutions, community-based agencies, and alternated dispensing methods).  States must provide total number of CPODs including CRI and	Jurisdiction awareness of written CPOD plans validates overall coverage.
	other local jurisdictions for the entire state.	
JDS.DFL6, JDS.TFAS6, JDS.CRI5 Number of CPODs exercised.	Provide annual number of CPODS (if any) that were exercised at any level (drill, functional exercise (FE), full-scale exercise (FSE), or event or incident).	
Open POD section		
JDS.DFL8 JDS.TFAS8, JDS.CRI7 Population to be covered by open PODs.	This is automatically calculated based on individuals not included in the total closed POD population estimate. The information should be used in conjunction with the POD planning form for the worst-case scenario with the jurisdiction dispensing to the entire population.	Population not covered by CPOD must be covered by open PODs. Remaining population equals number to cover within 48-hour window in worst-case scenario.

Element	Data Entry Guidance	Significance
<b>JDS.DFL9 JDS.TFAS9, JDS.CR18</b> Hours available to complete dispensing operations.	Operational window (hours available) will be 48 hours less number of hours for federal, state and local distribution.	Operational window (hours available) will be 48 hours less number of hours for federal, state and local distribution.
JDS.DFL10, JDS.TFAS10, JDS.CRI9 Open PODs: total population per hour to process.	This is automatically calculated based on the following formula:  Remaining population to be covered by open PODs  Hours available to complete dispensing operations	Whether PODs have the same footprint and throughput or not, throughput per hour must meet worst-case scenario capacity. Estimated number per hour allows for planning based on throughput of all identified open PODs. However, consideration also must be given for any PODs using a head of household model, which allows one family member to receive prophylaxis for other family members, reducing the number of individuals who must visit open PODs to meet population needs in a worst-case scenario.
JDS.DFL11, JDS.TFAS11, JDS.CRI10 Roll-up: Current number of open PODs.	Provide the total number of public PODs in the jurisdiction that would open to give prophylaxis to the entire population. Do not include backup PODs in this number. For the purposes of this estimate, consider drive-through PODs as open PODs. Do not include alternate methods of dispensing.  States must include total number of public PODs in CRI and other local jurisdictions that would open to give prophylaxis to the entire population.	This number should line up with number of primary PODs listed in CAP8.5.
JDS.State9, DFL12, JDS.TFAS12, JDS.CRI11 Total number of primary open (public) PODs.	Provide annual number of open PODs (if any) that were exercised at any level (drill, FSE, or incident).	

Reviewer Guidance	Documentation	Submission Frequency
Review information for accuracy and completeness. The JDS must provide a complete picture of the jurisdiction's capacity to provide MCM coverage to the entire population given a worst-case scenario requiring provision of MCMs to the entire population within 48 hours.	JDS variables must be complete.	At a minimum, review annually and update as necessary.

# **Partner Planning Sheet (PPS)**

## **Definition**

The PPS synthesizes information about how each reported partner supports public health preparedness and response. Strong, fully engaged community (jurisdictional) partners are critical for public health preparedness. Public and private partners are often perceived as trusted sources and support preparedness by working with the health department to provide input and mitigate identified health risks for the communities they serve. Partners also help identify community roles and responsibilities and coordinate the delivery of essential health services to strengthen community resilience as early as possible before, during, and after a public health emergency. Jurisdictions can leverage partner insights to develop and disseminate information that address the needs of at-risk populations that may be disproportionately impacted by the incident or event.

Element	Data Entry Guidance	Significance
PPS1.a-h Partner Detail	Submit partners that support public health preparedness,	Engaging community partners that work with
a. Partner name and type	response, or recovery activities. Identified partners may support risk-mitigation, coordinate delivery of public health messages and	at-risk populations is essential for preparedness planning. The 2019 Pandemic and All-Hazards
<ul> <li>b. Access and functional needs group represented</li> </ul>	services, and improve emergency operation and preparedness services for their communities.	Preparedness and Advancing Innovation Act (PAHPAIA), Public Law No. 116-22 requires the
c. Preparedness phase of partner engagement (pre-incident, response, recovery)	<b>Capability 1, Function 2:</b> Strengthen community partnerships to support public health preparedness.	health and medical needs of all individuals, including at-risk populations, be protected. The Americans with Disabilities Act (ADA) also
d. Participation in jurisdictional risk assessment (JRA)	<b>Capability 1, Function 3:</b> Coordinate with partners and share information through community social networks.	protects people with disabilities and prohibits discrimination. Updated in 2008, the ADA Amendments Act (ADAAA) mandates that
e. Communication support (public information and warning)	<b>Capability 1, Function 4:</b> Coordinate training and provide guidance to support community involvement.	individuals with access and functional needs be included in all disaster plans developed for
f. Exchange of information between partners (information sharing)	<b>Capability 2, Function 2:</b> Support recovery operations for public health and related systems for the community.	a community under Title II. PAHPAIA defines at-risk individuals as children, pregnant women, older adults, individuals with disabilities, or
g. Participation in training	<b>Capability 4, Function 3:</b> Establish and participate in information system operations.	others who may have access or functional needs in the event of a public health emergency, as
h. Participation in exercises or incidents/events	Capability 4, Function 5: Issue public information alerts, warnings, and notifications.	determined by the Secretary of Health and Human Services. See <u>Integrating People with</u> <u>Access and Functional Needs into Disaster</u>
	<b>Capability 5, Function 2:</b> Identify and facilitate access to public health resources to support fatality management.	Preparedness Planning for States and Local Governments, HHS 2020.
	Capability 6, Function 1: Identify stakeholders.	
	<b>Capability 7, Function 1:</b> Determine public health role in mass care operations.	

Reviewer Guidance	Documentation	Submission Frequency
PPS1.a Evidence must document the partner name and type. Verify evidence describes the partner type accurately.  PPS1.b Not all partners are engaged with AFN populations. However, for partners that represent those populations, evidence must document which AFN populations are represented using the CMIST framework. CMIST is an acronym for Communication; Maintaining Health; Independence; Support, Safety, and Self-Determination; and Transportation. Examples of partners using CMIST include groups that work with older adults; children and youth; people with chronic illnesses and disabilities; people experiencing homelessness and transportation instability; and people with language barriers.  Note: Partners identified for information sharing between government agencies (see PPS1.f) may not represent AFN stakeholders. May indicate N/A for these partners. See also PAR3.a for additional guidance.  PPS1.c Not all partners are engaged during all stages of an incident, nor in all roles. Evidence must define the responsibilities of each partner and describe when the partner is involved based on the phases of preparedness (pre-incident planning, response, and recovery).  If partners are identified that do not participate in all phases of response, probe the jurisdiction for clarity about any additional partners that may complement the missing phase of representation. Credit is still given for the engaged partner if evidence documents involvement in the selected phase(s).  PPS1.d Public health JRAs must be conducted once every five years. A collaborative and flexible risk assessment includes input from HCCs and other health care organizations, as well as other community partners and stakeholders. Evidence must substantiate that indicated partners were involved and at minimum include partners from HCCs or other health care organizations. See also CAP1.1.	At minimum, partner documentation must indicate both parties (health department and partner) acknowledge roles and responsibilities of the engagement. There is no required format to present evidence of partner engagement, but evidence must demonstrate ongoing engagement with each identified partner.  Examples of Acceptable Evidence  - After-action report (AAR) or other exercise planning document with partner named in exercise participant list at minimum; identified role in exercise including any role in exercise planning worksheet/matrix.  - PPS1.e At least two examples (required) of participation by partners in the JRA or equivalent that represent populations likely to be disproportionality impacted by an incident/event.  - Sign in logs demonstrating participation in various meetings.  - Written agreements with agencies/ stakeholders; signatory pages; letters of acknowledgement; memoranda of understanding/agreement (MOUs/MOAs), etc.	At a minimum, review annually and update as necessary.

Reviewer Guidance	Documentation	Submission Frequency
<b>PPS1.e</b> Review level of coordination with partner to develop and disseminate information with respective populations. Effective message development and dissemination requires active participation by key partners. Partners may be used to leverage community networks to provide input or respond to information prior to, during, or after an incident. Crosswalk evidence with relevant ORR operational submissions.		
<b>PPS1.f</b> Review documentation for partner's ability to exchange health-related information and situational awareness among federal, state, local, territorial, and tribal levels of government and the private sector. This must include routine sharing of information, as well as issuing of public health alerts across any levels of government in preparation for, and in response to, events or incidents of public health significance. Credit for <i>joint functional exercise with emergency management and HCC</i> must demonstrate some level of information exchange. See Section 3: Operations, PAR3.		
<b>PPS1.g-h</b> Community preparedness stipulates training and participation in exercises, incidents, and events help solidify roles, increase knowledge, and support community involvement in preparedness efforts. Evidence must substantiate that partners involved in response and recovery are actively engaged in training and exercises. Crosswalk evidence with ORR operational submissions.		

# **Workforce Development and Training (WDT)**

## **Definition**

According to principles outlined by the Homeland Security Exercise and Evaluation Program (HSEEP), the foundation of preparedness is built on plans, trainings, and exercises. Jurisdictional priorities must guide the development of exercise objectives and related staff training and practice. Simulations and real-world experiences can substantiate preparedness efforts when incorporated in a progressive, coordinated manner through planned staff training and education.

Element	Data Entry Guidance	Significance
<b>WDT1.a-b</b> Workforce development for preparedness includes  a. Training requirements and  b. Documentation and tracking.	Based on jurisdictional capacity, a preparedness-specific workforce development training plan must be in place, at minimum, for preparedness staff and ideally agency wide.  Provide information about how required elements of preparedness and response training are tracked for all applicable public health staff. Documenting the completion of required training is an important step in assuring workforce capacity.	Workforce development can be challenging to strategically plan. A comprehensive approach to training builds a capable and competent workforce. Maintaining professional development for preparedness can maximize training investments and lead to better response, outcomes, and recovery.
Reviewer Guidance	Documentation	Submission Frequency
WDT1.a-b Review workforce development and training plans for all phases of the preparedness cycle, relative to the needs of the jurisdiction. The National Incident Management System (NIMS) and Incident Command System (ICS) or equivalent trainings must be documented for the preparedness and response workforce, at minimum. Examine the plan for completeness and probe for missing information that must be included.	<ul> <li>Examples of Acceptable Evidence</li> <li>Examples of a general plan or process to develop and train applicable preparedness staff or the entire health department; plan can be specifically focused on preparedness training or it can be an agency-wide training plan that includes preparedness topics.</li> <li>Individual staff development plans.</li> <li>PHAB accredited jurisdictions can submit documentation submitted for Measure 8.2.3A, professional and career development for all staff.</li> <li>PPHR recognized jurisdictions can submit documents submitted for PPHR measure #3, completion and maintenance of workforce development plan and staff competencies, sections A (training topics), C (training delivery), and D (workforce development, maintenance, and tracking).</li> <li>Workforce development training plan or equivalent.</li> </ul>	At a minimum, review and submit annual updates as applicable.

Element	Data Entry Guidance	Significance
<b>WDT2</b> Integrated preparedness planning workshop (IPPW) date, formerly training and exercise planning workshop (TEPW).	<b>WDT2</b> Provide date of most recent workshop.	The IPPW is a meeting that establishes the strategy and structure for an exercise program, in addition to broader preparedness efforts, while setting the foundation for the planning, conduct, and evaluation of individual exercises. This meeting should occur on a periodic basis depending on the needs of the program and any grant or cooperative agreement requirements (HSEEP 2020).
Reviewer Guidance	Documentation	Submission Frequency
WDT2 Evidence must include the most recent date; annual plans must have an electronic date stamp or equivalent within one year of the budget period for which the training plan is reviewed.  Crosswalk evidence with ORR operational submissions. Confirm naming convention and dates for overlapping drills, exercises, and incidents align.	<ul> <li>Examples of Acceptable Evidence</li> <li>Examples of process in place to develop and train all applicable preparedness staff, either focused training or as part of agency-wide training.</li> <li>TEPW or IPPW.</li> </ul>	At a minimum, review and submit annual updates as applicable.

Element	Data Entry Guidance	Significance
<ul> <li>WDT3.a-b Multiyear integrated preparedness planning (IPP), formerly MYTEP, includes</li> <li>a. Number of additional planning years and</li> <li>b. Area(s) for improvement.</li> </ul>	<ul> <li>WDT3.a A progressive exercise approach requires a multiyear cycle, adjusted annually to reflect unexpected changes in focus or priority. Provide a progressive multiyear exercise program that describes a series of increasingly complex exercises, which builds on the previous plan.</li> <li>Multiyear IPP must reflect, at minimum, three additional years of planning beyond the current budget period, resulting in a four-year training plan.</li> <li>WDT3.b From operational requirements submitted (see OPS1.i) select those tabletop, functional, or full-scale exercises or incidents that were referenced during the IPPW to inform and update current and future yearly training and IPP. Include incidents that altered exercise priorities and objectives in the current and subsequent year plans. Use the same naming convention for the same exercises and incidents when entering throughout the ORR (see OPS1.b). Include all areas identified during the past year that were on the current IPPW. Include capability, applicable function, task, and any relevant improvement documentation. Corrective actions and improvement areas should be tracked and continually reported on an annual basis until issues are resolved and improvements made.</li> </ul>	The IPP combines elements of the integrated preparedness cycle to encourage scheduling and conducting risk assessments, plans, and training prior to exercises in each cycle for a more integrated, validation function. Preparedness priorities help exercise planners design and develop a multiyear exercise program that should have a linear approach to quality improvement (HSEEP 2020).

Reviewer Guidance	Documentation	Submission Frequency
Consistent with the HSEEP 2020 approach to exercise planning, PHEP recipients are expected to create a progressive, multiyear training and exercise program with increasingly complex exercises to improve operational readiness across multiple hazards.  WDT3.a Multiyear IPPs must include at least three additional years of planning beyond the current budget period (four years total) of progressive exercise planning with a focus on preparedness priorities.  WDT3.b Evidence for improvement areas are linked to operational submissions. The indicated topic area or description must be consistent with the conclusions reached from the exercise or incident/event. Evidence must also demonstrate a continuous process of tracking and addressing areas of improvement as part of the preparedness training cycle.	<ul> <li>Examples of Acceptable Evidence</li> <li>AARs.</li> <li>Real world incident corrective actions.</li> <li>TEPW/IPPW meeting notes or other evidence of integrated preparedness priorities.</li> <li>Training plans with exercise participation included.</li> </ul>	At a minimum, review and submit annual updates.

# **Section 2: Evaluation of Plans**

# **Section Organization**

The ORR is organized into three sections: 1) descriptive and demographic, 2) planning, and 3) operations. Section 2 provides guidance about reporting and evaluating jurisdictional plans, by capability, and is organized as described below.

The dark blue tables provide information about the specific element, pertinent detail on what is required for data entry, and why it is important. The light blue tables describe how the reviewer will evaluate the information and when updates are required (submission frequency). Whether responsible for data entry or review, jurisdictions should read both tables to fully understand the ORR guidelines.

Element	Purpose	Significance
Standardized nomenclature is used to label each measure. Elements and sub-elements are uniquely labeled based on which capability is referenced from the <u>Public Health Emergency Preparedness and Response Capabilities:</u> National Standards for State, Local, Tribal, and Territorial <u>Public Health</u> .  For example, "CAP1.1a" refers to Capability 1: Community Preparedness, element 1, sub-element a.	The purpose of the measure is explained and reference made to each capability's applicable function, task, and resource from the <u>Public Health Emergency Preparedness and Response Capabilities: National Standards for State, Local, Tribal, and Territorial Public Health</u> . The ORR does not measure every function, task, or resource element for each capability.	The implication of the measure is described.
Reviewer Guidance	Documentation	Submission Frequency
Reviewer guidance provides detail and clarifies expectations about content components the reviewer must identify to deem the information acceptable as sufficient evidence.	Documentation provides examples about the type of information recipients can submit as evidence to substantiate responses to elements. The examples of required documentation are not exhaustive.  Evidence must include a creation or revision date that is in the acceptable range for a given element's submission frequency (annual, three years, or five years). Draft documents, such as updates to plans or AARs, are acceptable with written acknowledgement by the PHEP director, or proxy, that the evidence is valid and used to support the PHEP program. Draft plans that do not meet the criteria will be adjudicated by the reviewer as <b>insufficient evidence</b> in the ORR.	Submission frequency details when ORR data must be submitted for documentation and validation. <b>Review</b> means the data entered should be reexamined for accuracy. <b>Update</b> means any data that is no longer accurate should be edited. <b>Validate</b> means that supporting evidence must be routinely maintained and documents must have dates within the required range.

# **Capability 1: Community Preparedness**

Public Health Emergency Preparedness and Response Capabilities: National Standards for State, Local, Tribal, and Territorial Public Health

## **Definition**

Community preparedness is the ability of communities to prepare for, withstand, and recover from public health incidents in both the short and long term. Public health supports community preparedness through engagement and coordination with a cross-section of state, local, tribal, and territorial partners and stakeholders to

- Support the development of public health, health care, human services, mental/behavioral health, and environmental health systems that support community preparedness
- · Participate in awareness training on how to prevent, respond to, and recover from incidents that adversely affect public health
- Identify at-risk individuals with access and functional needs who may be disproportionately impacted by an incident or event
- Promote awareness of and access to public health, health care, human services, mental/behavioral health, and environmental health resources that help protect the community's health and address the access and functional needs of at-risk individuals
- Engage in preparedness activities that address the access and functional needs of the whole community as well as cultural, socioeconomic, and demographic factors
- · Convene or participate with community partners to identify and implement additional ways to strengthen community resilience
- Plan to address the health needs of populations that have been displaced because of incidents that have occurred in their own or distant communities, such as after a radiological or nuclear incident or natural disaster

Element	Purpose	Significance
<b>CAP1.1a</b> Date of the most recently conducted JRA or equivalent.	JRA identifies potential hazards, unique vulnerabilities, and community risk factors that could impact the jurisdiction's public health, medical, and mental/behavioral health infrastructure. Enter the date when the process was finalized.  Capability 1, Function 1: Determine risks to the health of the jurisdiction.  Task 1: Conduct a public health JRA. Identify and prioritize jurisdictional risks, risk-reduction strategies, and risk-mitigation efforts in coordination with community partners and stakeholders.  P1: (Priority) Procedures in place to identify at-risk populations that may be disproportionately impacted by incidents or events.	A JRA collates a multitude of inputs and yields an output that identifies contributing factors that might impact health outcomes in the jurisdiction. A collaborative and flexible risk assessment should include input from existing hazard and vulnerability analyses including those from emergency managers and community partners (health centers, faith-based groups, etc.). The identified threats and hazards are used by preparedness programs to strengthen planning and response protocols and capabilities.

Reviewer Guidance	Documentation	Submission Frequency
CAP1.1a Evidence must document the jurisdiction's most recent JRA (or equivalent) was conducted within five years at the time of review. The evidence must demonstrate that relevant population estimates obtained from the U.S. Census Bureau or other relevant sources were used to estimate the jurisdictions' population size and demographic characteristics. Crosswalk evidence with PPS for inclusion of partners representing populations with access and functional needs.	<ul> <li>Examples of Acceptable Evidence</li> <li>Any risk assessment that includes a health component is acceptable.</li> <li>Documentation that the assessment was conducted within the last five years. Documentation must include month and year.</li> </ul>	At a minimum, review annually and update as necessary; JRA or equivalent must be conducted, at a minimum, every five years.

Element	Purpose	Significance
<b>CAP1.1b</b> Hazards identified in the assessment.	JRA identifies potential hazards, unique vulnerabilities, and community risk factors that could impact the jurisdiction's public health, medical, and mental/behavioral health infrastructure.  Capability 1, Function 1: Determine risks to the health of the jurisdiction.  Task 1: Conduct a public health JRA. Identify and prioritize jurisdictional risks, risk-reduction strategies, and risk-mitigation efforts in coordination with community partners and stakeholders.  P1: (Priority) Procedures in place to identify at-risk populations that may be disproportionately impacted by incidents or events.	A <b>hazard analysis</b> or risk assessment evaluates potential hazards, vulnerabilities, and resources in a specific jurisdiction. The analysis assists preparedness planning by identifying potential targets that will likely impact a given community.

Reviewer Guidance	Documentation	Submission Frequency
<b>CAP1.1b</b> Review the list of threats and hazards identified given the geographic and population composition of the jurisdiction. All jurisdictions must include pandemic influenza as prescribed in the PAHPAIA, Public Law No. 116-22, Sec. 404; preparing for pandemic influenza, antimicrobial resistance, and other significant threats that pose a significant level of risk to national security is a strategic initiative.	Documentation that identified hazards were included in the JRA or equivalent.	At a minimum, review annually and update as necessary; JRA or equivalent must be conducted a minimum of every five years.
Jurisdictions should select all hazards identified in the JRA (or equivalent) and must document at least five jurisdictional hazards. Jurisdictions with a primary planning scenario based on anthrax must also include anthrax among the submitted hazards.		

population movement and plan for potential transportation challenges during an emergency.  The CMIST framework or similar whole community planning framework is used to help planners build on five basic access and functional needs categories that should be addressed in an emergency:  Communication  Maintain Health  Independence  Safety, support, self-determination, and  Transportation  Mithin the CMIST framework, transportation refers to Individuals who may lack access to personal transportation, who are unable to drive due to decreased or impaired mobility that may come with age and/or disability, temporary conditions, injury, or legal restriction. See ORR PPS for more detail about the CMIST framework and PHEP significance. Note: if public health has a lead or support role, the D/AFN coordinator or equivalent (identified in CAP1.3) must support or have oversight about plans for community evacuation and transportation.  Limited access to reliable transportation campliance with public health recommendations, especially evacuation depends on transportation to move individuals from an at-risk area to one that is safer, whether a few blocks or 100 miles away. Individuals with a transportation-related access or be exacuation, re-entry, and recovery; and those who do not drive; those who	Element	Purpose	Significance
P1: (Priority) Procedures in place to identify at-risk populations that may be disproportionately impacted by incidents or events.	transporting people during an emergency (select lead, support, or	who are transportation-dependent. Addressing respective roles and responsibilities of public health agencies, transportation partners, and other relevant entities is important to safeguard population movement and plan for potential transportation challenges during an emergency.  The CMIST framework or similar whole community planning framework is used to help planners build on five basic access and functional needs categories that should be addressed in an emergency:  Communication  Maintain Health  Independence  Safety, support, self-determination, and  Transportation  Within the CMIST framework, transportation refers to Individuals who may lack access to personal transportation, who are unable to drive due to decreased or impaired mobility that may come with age and/or disability, temporary conditions, injury, or legal restriction. See ORR PPS for more detail about the CMIST framework and PHEP significance. Note: if public health has a lead or support role, the D/AFN coordinator or equivalent (identified in CAP1.3) must support or have oversight about plans for community evacuation and transportation.  Function 1: Determine risks to the health of the jurisdiction;  P1: (Priority) Procedures in place to identify at-risk populations	an area believed to be at risk to a safe area when a disaster or emergency necessitates such an action. Disasters can significantly reduce transportation options for all individuals. Limited access to reliable transportation can potentially influence compliance with public health recommendations, especially evacuation orders. Evacuation depends on transportation to move individuals from an at-risk area to one that is safer, whether a few blocks or 100 miles away. Individuals with a transportation-related access or functional need include those who do not drive; those who do not have access to a personal vehicle for the purposes of evacuation, re-entry, and recovery; and those who cannot afford another option.  Most public transit systems will experience some disruption in service during disasters, leaving individuals who rely on these systems with some level of transportation-related need. Likewise, transportation-related access or functional needs might arise following a disaster for the general population.  The safe evacuation of individuals during an emergency requires pre-disaster coordination with transportation partners to understand community needs, relative assets, and options. Mass transit, accessible transportation services providers, and community organizations that routinely rely on public transportation services (schools, assisted living centers, disability organizations, transitional housing, senior/aging services, migrant farmworker councils, etc.) should be considered as partners and sources of information for

#### **Documentation Submission Frequency Reviewer Guidance CAP1.2** Evidence must document If public health has the lead or supporting role in transporting people during an emergency. At a minimum, review transportation plans or equivalent documentation delineating roles and responsibilities must the lead agency, public health or annually and update as other, and substantiate the roles and be provided. Jurisdictions also (including those indicating "no role" for transportation plans), necessary: validate at responsibilities for transportation are responsible for providing evidence of a jurisdictional assessment of populations who are least every three years any during an emergency. The intent of this transportation-dependent. plans with transportation element is to clarify the public health components. In addition, an inventory of transit resources (source of transportation, not the assets role in emergency transportation. themselves). Inventory detail about passenger capacity, type of accessibility features, amount Public health must identify the lead of space of available for durable medical equipment and caregivers, owners of vehicles, agency. Whether public health has a drivers/operators, etc. is recommended but not required. Transportation plans must account significant role or no role, a jurisdiction for resources and how they will be coordinated, deployed, and communicated to the public. must document the process for Regardless of role, preparedness programs are responsible for understanding how the needs of meeting the transportation needs people with access and functional needs are covered in jurisdictions. Evidence must document of the whole community. Partners an estimate of transportation assets available to support evacuations and other movement identified to help communicate public needs during an emergency. Evidence may also include how community partners and the D/ information, alerts, and warning AFN coordinator are integrated in the assessment and planning of transportation needs. notifications are a critical component of a successful evacuation plan. Examples of Acceptable Evidence Regardless of role, the transportation evidence must include some level of population Disasters can significantly reduce assessment and a resource inventory: transportation options, inhibiting individual's timely evacuation to • Alignment of transportation plans with transportation-dependent population data in shelters and essential services. In HVAs, JRAs, etc. addition to identifying the role • Assessment of transportation needs of public health in emergency Plan for identifying nontraditional emergency transportation providers. transportation, evidence must identify: Inventory of public, private, organization transportation assets, such as the ICS 218, 1. Populations who are Support Vehicle/Equipment Inventory transportation-dependent (prior to • Leveraging jurisdictional partners knowledge of transportation assets (notes from an emergency response), meetings, summaries, etc.) 2. Where transportation-dependent · Community outreach/organizational partners with emergency inventory vehicles (notes of persons are located, meetings, summaries, etc.) 3. What type of assistance is likely in Plan for coordination with paratransit services to ensure individuals who rely on these a disaster scenario, and services daily will have access during an evacuation when there is high demand. 4. Inventory/resource list of List of transportation resources, vehicle capacity and whether the vehicle can transportation assets accommodate wheelchairs/medical equipment, service animals. Evidence is not expected at the Evacuation driver trainings individual level but a hazard Memorandums of Understanding (MOU) or equivalent documenting transportation vulnerability assessment (HVA) or JRA agreements with alternative providers (if applicable) is preferred, but not required. If public Health Preparedness Program (HPP) resource gap analysis (healthcare preparedness health is not the lead, evidence must capability 4, Objective 2, Activity 1) or equivalent with estimates of transportation document the lead agency. resources for evacuation

Element	Purpose	Significance
<b>CAP1.3</b> Evidence identifies roles and responsibilities of Equity officer, Disability/Access and Functional Needs (D/AFN)	The access and functional needs coordinator facilitates a coordinated approach to whole community partner engagement to meet the needs of individuals with disabilities and others with access and functional needs before, during, and after a public health threat or disaster.	In 2011, the United States adopted a whole community approach to emergency management policies and practices. This approach suggests emergency planners identify
coordinator, or equivalent	<b>Function 2:</b> Strengthen community partnerships to support public health preparedness.	and integrate community partners to help develop effective communication strategies for individuals with access and functional needs.
	<b>Task 4:</b> Engage trusted community spokesperson to deliver public health messages.	For information to be actionable, it must be communicated in a format and language that
	<b>Function 3:</b> Coordinate with partners and share information through community social networks.	the population can access and understand, and to be effective, messages must be culturally appropriate and from a trusted source.
	<b>Task 1:</b> Engage with community partners and stakeholders to coordinate preparedness efforts.	Media outlets that serve minority groups play a key role in disseminating culturally
	<b>Task 3:</b> Leverage community networks to disseminate information during an incident.	appropriate messages. Individuals with access and functional needs and partner organizations also have valuable insights on whether
	CMIST is the acronym for the areas emphasized to improve planning for people with disabilities and others with access and functional needs across the jurisdiction. The functional areas include:	pre-developed preparedness and disaster communication messages and materials are accessible, understandable, and culturally and
	<ul> <li>Communications refers to the ability to access and understand disaster-related messages. Among other barriers this includes limited English proficiency.</li> </ul>	linguistically appropriate for the populations they are intended to inform.
	<ul> <li>Maintaining health refers to access to equipment, medication, supplies, medical aid, etc. to maintain health and avoid decompensation that necessitates medical care.</li> </ul>	
	<ul> <li>Independence refers to performing activities of daily living and pre-disaster independence.</li> </ul>	
	<ul> <li>Safety, support, and self-determination refers to those who require support or supervision from others to assess situations, react appropriately, and take required self-protective actions (young children; individuals with cognitive disabilities, dementia, etc.).</li> </ul>	
	<ul> <li>Transportation refers to the ability to travel from one place to another safely when roads are blocked or public transportation is unavailable—not only during an evacuation but also to obtain needed supplies, safely shelter-in- place, and for re-entry and recovery. This is a unique aspect of CMIST because jurisdiction must plan to address transportation needs during an emergency. See CAP1.2</li> </ul>	

Reviewer Guidance	Documentation	Submission Frequency
CAP1.3 Evidence must describe the position of an equity officer, D/AFN coordinator, or equivalent position that is responsible for promoting inclusivity and whole community planning. Evidence must describe how the position is integrated across internal and external teams/units (e.g., EOC, transportation, evacuation) and phases of planning, response and recovery. Evidence must document responsibilities include oversight, coordination, and compliance with local, state, and federal guidelines (e.g., ADA) for people with disabilities and others with access and functional needs related to public health emergency preparedness and response efforts.  Evidence that the coordinator works with all five CMIST partners is preferred but not required. If evidence is not available about coordination across all five functional areas, encourage the jurisdiction to meet that standard.	Evidence must include role of the position. Include any focus on incorporating people with disabilities and others with access and functional needs. Include ongoing functions performed both outside and during EOC activations.  Examples of Acceptable Evidence  Communication plans Contact lists, Training logs, Sign-in sheets, etc., that document AFN-specific trainings Crisis and Emergency Risk Communication (CERC) or other annex job description, Job action sheet that identifies roles and responsibilities of a D/AFN coordinator or equivalent ESF-specific function list or annex with role described Organization charts that show integration of a D/AFN coordinator or equivalent within the EOC structure. Skills, knowledge, abilities	At a minimum, review annually and update as necessary; validate at least every three years.

## **Capability 2: Community Recovery**

Public Health Emergency Preparedness and Response Capabilities: National Standards for State, Local, Tribal, and Territorial Public Health

## **Definition**

Community recovery is the ability of communities to identify critical assets, facilities, and other services within public health, emergency management, health care, human services, mental/behavioral health, and environmental health sectors that can guide and prioritize recovery operations. Communities should consider collaborating with jurisdictional partners and stakeholders to plan, advocate, facilitate, monitor, and implement the restoration of public health, health care, human services, mental/behavioral health, and environmental health sectors to a level of functioning comparable to pre-incident levels or improved levels where possible.

Element	Purpose	Significance
<ul> <li>CAP2.1a-f Community recovery (post-incident) plans address</li> <li>a. Assessment of public health recovery needs,</li> <li>b. Assessment of recovery services provided by the public health system,</li> <li>c. Mental/behavioral health,</li> <li>d. Environmental health,</li> <li>e. Human/social services, and</li> <li>f. Review of integrated recovery coordination plans with key community partners.</li> </ul>	Community recovery is the ability of communities to identify critical assets, facilities, and other services within public health, emergency management, health care, human services, mental/behavioral health, and environmental health sectors that can guide and prioritize recovery operations.  Capability 2, Function 1: Identify and monitor community recovery needs.  P1: (Priority) Procedures in place for collaborating with jurisdictional partners and stakeholders to determine community recovery priorities and to define jurisdictional public health agency role(s) in community recovery.  P2: (Priority) Procedures in place for how the jurisdictional public health agency and jurisdictional partners and stakeholders will assess, conduct, monitor, document, and follow up with public health, emergency management, health care, etc.  Task 1: Identify jurisdictional community recovery priorities  Task 2: Identify the jurisdictional public health agency role in community recovery.  Task 3: Identify recovery services to be provided by the jurisdictional public health agency, partners, and stakeholders	Disasters can have a huge impact on the physical and mental well-being of people in the affected communities. State and local public health agencies play an important role in recovery activities. Monitoring the public health, medical and mental/behavioral health infrastructure is an essential public health service. This element aligns with many aspects of Capability 1, including partner engagement.

Reviewer Guidance	Documentation	Submission Frequency
Evidence must substantiate that public health, whether the lead agency or not, understands the roles and responsibilities for each sub-element.  CAP 2.1a Evidence for assessment of recovery needs must describe a process for determining recovery priorities within the jurisdiction. Evidence of process to collaborate or otherwise assess priorities must be provided.  CAP 2.1b Evidence must document how recovery services provided by public health are assessed. Coordination of community recovery roles and process for exchanging information to identify recovery assets by involved sectors must also be described.  CAP 2.1c-e Evidence must specifically document what agency is the lead for health care, mental/behavioral health, and environmental health issues. Evidence must also describe public health's role (whether lead or support) in delivering mental/behavioral health services, environmental health and human/social services during and following an incident.  CAP 2.1f Evidence must document a continuous quality improvement (CQI) process that includes partner engagement and participation in planning, reviewing, and exercising roles during responses and recovery. CQI is a key component of evaluation, and evidence must demonstrate the jurisdiction maintains a review cycle to address any necessary updates following the identification of improvement areas, which are generally identified after a response or exercise. For example, updates might occur to SOPs, training schedules, exercise objectives.	<ul> <li>Examples of Acceptable Evidence</li> <li>Evidence that partners are engaged in planning and exercising as part of CQI, including engagement in training and exercise planning and review of specific responsibilities.</li> <li>Plans, annexes, manuals, standard operating procedures/guidelines (SOP/SOG), policy/statutes, contact list of jurisdictional services used during recovery.</li> <li>At minimum, partners engaged in community recovery must be listed on the PPS within the ORR. Health departments must also provide supplemental evidence that documents the history of engagement for each identified recovery partner with specificity about the partner's role.</li> </ul>	At a minimum, review annually and update as necessary; validate at least every three years.

Element	Purpose	Significance
CAP2.2 Process for notifying/ informing the community of available public health services.	Assess the health department's plan or process to communicate services available during recovery.  Function 2: Support recovery operations for public health and related systems for the community.  P1: Integrated recovery coordination plan that accounts for the jurisdictional public health agency lead or support roles.  Task 1: Coordinate with jurisdictional partners and stakeholders to develop recovery solutions.  Task 2: Educate the community about public health services.  Task 4: Notify the community of available public health services.	Timely, accurate, and actionable communications provide the whole community with critical and updated information throughout the recovery process.
Reviewer Guidance	Documentation	Submission Frequency
CAP2.2 State health departments must document the process for coordination of recovery services with applicable agency and community partners. Evidence must also document states have awareness about the local process for coordination and outreach.		At a minimum, review annually and update as necessary; validate at least every three years.

## **Capability 3: Emergency Operations Coordination**

Public Health Emergency Preparedness and Response Capabilities: National Standards for State, Local, Tribal, and Territorial Public Health

## **Definition**

Emergency operations coordination is the ability to coordinate with emergency management and to direct and support an event or incident with public health, or health care, implications by establishing a standardized, scalable system of oversight, organization, and supervision consistent with jurisdictional standards and practices and the National Incident Management System (NIMS).

Element		Purpose	Significance
CAP3.1a Date of most recent preparedness plans (or annexes)	-	lepartments ability to conduct a preliminary assessment to determine the need lic health emergency operations.	Public health plays an integral role in preparing communities
review or update.	Capability 3, Funct	ion 1: Conduct preliminary assessment to determine the need for activation of ency operations.	to respond to and recover from threats and emergencies. All state, local, tribal, and
CAP3.1b Subject matter experts Task 1: Determine		e public health response role.	territorial emergency response stakeholders must be prepared
involved in developing plans.	Task 3: Develop p	public health incident management structure	to coordinate, cooperate, and
	situational awarer	ponse procedures in place to detail how the agency manages and responds to ness information that indicates when a jurisdictional incident with public health juires an agency-level response.	collaborate with cross-sector partners and organizations when emergencies occur, regardless of the type, scale,
		place for public health preparedness and response based on JRA findings that with the jurisdictional emergency management agency.	or severity. Maintaining updated preparedness plans that align with jurisdictional
	response strategie	ific and all-hazards, response-based procedures in place that describe incident es based on the nature and scope of the incident including pandemic influenza, erging infectious disease, natural disasters, and intentional incidents.	hazards is essential to facilitate preparedness for, response to, and recovery from public health emergencies.
Reviewer Guid	ance	Documentation	Submission Frequency

Reviewer Guidance	Documentation	Submission Frequency
CAP3.1a-b Date of most recent preparedness plan must be within 3 years at the time of review. Confirm that any submitted draft plans would be used if activated and if so, can be deemed acceptable if within the 3-year time frame. Evidence must document input from supporting agency and program subject matter experts (SMEs), as appropriate, who were consulted about the emergency operations plan (EOP) including surveillance/epidemiology, laboratory, health care, immunization, chemical, biological, and as applicable, radiological expertise.	<ul> <li>CAP3.1a All-hazards plans; annexes that include detail about EOC operations.</li> <li>CAP3.1b As applicable, document process for consultation with SMEs and pre-incident coordination with jurisdictional emergency management to help establish scope of public health involvement when activation of an EOC occurs.</li> <li>Document the process for including or consulting with appropriate SMEs for specific incidents identified in JRA (or equivalent) (CAP1.1b) and describe how input is integrated in applicable emergency operation plans, functional annex, threat-specific annex, or similar incident-specific annex.</li> </ul>	At a minimum, review annually and update as necessary; validate at least every three years.

CAP3.2a-e EOC functions include:  a. Pre-event indicators, b. Notifications, c. Levels of activation, d. Staffing, and e. Demobilization.  Task 1: Activate public health incident command and emergency operations.  Task 3: Designate personnel coverage for multiple operations.  Task 4: Establish primary and alternate locations.  Pre-event indicators, b. Notifications, c. Levels of activation, d. Staffing, and e. Demobilization.  For an effective response, it is critical that the health department defines: Criteria for EOC activation and demobilization, Specifics for operations during all phases of the response, and Staffing criteria, whether in the lead or supporting a response to facilitate an optimal organizational structure.  Function 2: Activate public health incident command and emergency management functions.  Task 3: Designate personnel coverage for multiple operational periods.  Task 4: Establish primary and alternate locations.  P1: (Priority) Procedures in place to manage, operate, and staff the public health EOC or public health functions within another EOC.	Element	Purpose	Significance
Function 4: Manage and sustain the public health response  P1: Standard operating procedures in place to manage a response.  Function 5: Demobilize and evaluate public health emergency operations.  Task 1: Return public health resources and staffing to their prior "ready state" of operations.  P1: (Priority) Procedures in place for demobilization of public health operations.	<ul><li>a. Pre-event indicators,</li><li>b. Notifications,</li><li>c. Levels of activation,</li><li>d. Staffing, and</li></ul>	management operations and necessary activations levels for public health response.  Function 1: Conduct preliminary assessment to determine the need for activation of public health emergency operations.  Task 2: Determine response activation levels based on complexity of the incident or event.  Function 2: Activate public health emergency operations.  Task 1: Activate public health incident command and emergency management functions.  Task 3: Designate personnel coverage for multiple operational periods.  Task 4: Establish primary and alternate locations.  P1: (Priority) Procedures in place to manage, operate, and staff the public health EOC or public health functions within another EOC.  Function 4: Manage and sustain the public health response  P1: Standard operating procedures in place to manage a response.  Function 5: Demobilize and evaluate public health emergency operations.  Task 1: Return public health resources and staffing to their prior "ready state" of operations.	that the health department defines:  Criteria for EOC activation and demobilization,  Specifics for operations during all phases of the response, and  Staffing criteria, whether in the lead or supporting a response to facilitate an

Reviewer Guidance	Documentation	Submission Frequency
<b>CAP3.2a</b> Evidence about pre-event indicators must document any statutes or authority that governs public health activations to support a public health emergency (regardless of whether leading or playing a support role). If there is no defined authority, then at minimum the evidence must document the process for public health activations.	<ul> <li>CAP3.2a Document key statutes that define the authority, roles, and primary responsibilities for the specific health jurisdiction. Provide documentation that describes pre-event indicators; SOPs or plans that include decision matrix, algorithms, and timelines.</li> </ul>	At a minimum, review annually and update as necessary; validate at least every three years.

Reviewer Guidance	Documentation	Submission Frequency
<b>CAP3.2b</b> Evidence must document the use of indicators, alerts, critical information requirements, and responses to notify staff about an EOC activation.	<b>CAP3.2b</b> Provide evidence of notification procedures, and staff roles authorized to activate the EOC.	
CAP3.2c Evidence related to public health's emergency operations must document, at minimum, a flexible, scalable incident management structure that is coordinated with jurisdictional or area command structures. Minimum staffing requirements for the EOC must also be documented. Activation plans must include the decision-making process and any relevant statutes and/or authorities that define circumstances, triggers, and levels of activation.  Levels of activation must be based on triggers (defined by actual or anticipated levels of damage) and communication with the incident commander or unified command and must be linked to jurisdiction's risk analysis. <i>Full activation</i> includes all incident-related public health roles identified in the EOC organization chart. Partial activation includes core public health and supporting agencies personnel deemed necessary to support the response. EOC must be capable of independent and 24/7 operations for at least two weeks (FEMA's EOC Management and Operations Resource Guide, sustainability definition).	<b>CAP3.2c</b> Document circumstances that would lead to an EOC activation including a) who has authority and responsibility to make the decision to activate, b) what the circumstances are for activation, c) when the activation occurs, and d) how the level of activation is determined. Provide documentation that describes any thresholds for activation levels along with criteria for determining when a partial or full activation is necessary.	
<b>CAP3.2d</b> Evidence must include plans for primarily staffing an EOC, backup staff support, and training. Staffing plans must also include evidence for a process for pre-identified staffing roles including primary and alternate(s); cross-training of staff that supports appropriate flexibility between ICS roles; partnerships identified for backfill by trained staff through mutual aid request; and resources for just-in-time training and/or shadowing until backfill is adequately prepared.	CAP3.2d Provide evidence for staffing plans including for long-term staffing rhythm.  States/DFLs/TFAS General and incident command role plans must support a continuous staffing for at least a 14-day period.  Locals Document how an emergency response that lasts longer than 24 hours will be managed including staffing needs, shift changes, and resource needs. As applicable describe process for assigning a local public health agency liaison to support the state or other emergency operation centers that might operate to support a local response.	
<b>CAP3.2e</b> Demobilization and deactivation usually occur in phases. Evidence must indicate when the health department resumes normal operations and how phasedown of response operations occurs.	<b>CAP3.2e</b> Document demobilization plans or equivalent for scaling down operations and transitioning workforce and resources to prior "ready state" operations.	

Element	Purpose	Significance
CAP3.3a-I Plans include identified general and command staff roles  a. Incident commander/unified command, b. Finance/administration section chief, c. Logistics section chief, d. Operations section chief, e. Planning section chief, f. PIO, g. Chief medical officer, h. Chief science officer, i. Epidemiologist, j. Infectious disease/influenza SME/immunization SME,	The health department's ability to determine public health response roles, develop an incident management structure, and train responsible parties on those procedures are required.  Function 1: Conduct preliminary assessment to determine the need for activation of public health emergency operations  Task 3: Develop public health incident management structure  P2: (Priority) Maintain a roster of primary and backup individuals who will serve as incident commander or manager and other key roles within jurisdictional incident management.  Function 2: Activate public health emergency operations.  P3: (Priority) Job action sheets or equivalent documentation for incident command positions and other public health incident management roles during a public health emergency.	A predetermined physical or virtual location and incident command staff are necessary to coordinate unified health command activities and facilitate an effective response.
k. Liaison officer, and  I. Safety officer.		

Reviewer Guidance	Documentation	Submission Frequency
CAP3.3a-I Evidence must document staffing plans for the general and command positions for incident commander, finance/administration section chief, logistics section chief, operations section chief, planning section chief, and PIO. It is acceptable for one individual to cover multiple ICS roles; although primary and deputy positions covering the same position cannot be filled by the same person but rather must be distinct people.	<ul> <li>Current roster of primary and backup staff identified to serve as incident commander and other key roles.</li> <li>SOPs, written agreements, EOC activation plans, job action sheets or equivalent documentation for incident command positions and other public health incident management roles.</li> </ul>	At a minimum, review annually and update, as necessary; validate at least every three years.
Chief medical officer, chief science officer, epidemiologist, infectious disease/influenza SMEs (or equivalent coverage if titles differ) are functional roles that support command staff as needed in the event of a pandemic influenza response. At least one of these four must be included in the ICS plan for activation. While these roles are not NIMS specific, jurisdictions must document how experts will be used during a response.		
Alternatively, evidence about the PIO and safety officer may be documented in related planning sections (emergency public information and warning (EPIW); see CAP4.1a, and responder safety and health; see CAP14.1a) but there must be specific evidence related to the role and responsibilities consistent with the ICS structure.		

Element	Purpose	Significance
CAP3.4 Process or procedures to request additional personnel and materiel resources from outside the health department and/or jurisdiction	Local and state agreements support public health response related activities consistent with NIMS if the scope of the incident is larger than jurisdictional assets can support.  Function 2: Activate public health emergency operations  P2: (Priority) Mutual aid agreements or other agreements, such as local agreements, Emergency Management Assistance Compact (EMAC), and HCCs, as applicable, between public health agencies and response partners to support public health response-related activities.  Function 4: Maintain and sustain the public health response  Task 2: Track public health resources	Legal authority or an MOU with outside entities that expands normal operations to share resources, facilities, services, and other potential support required during a public health response is critical when the scope of the incident is greater than jurisdictional assets can adequately manage.
Reviewer Guidance	Documentation	Submission Frequency
CAP3.4 Evidence must document what, if any, agreements are in place for shared staffing and emergency resources if required. If personnel agreements are in place, evidence must also indicate whether additional personnel assets are covered by volunteer management plans.	<ul> <li>Examples of Acceptable Evidence</li> <li>Examples of potential partner agreements or written processes to request support from: EMAC, Red Cross, Medical Reserve Corps (MRC), and emergency response teams (ERTs).</li> <li>Mutual aid agreements or equivalent for shared resources; volunteer management plans.</li> </ul>	At minimum, review annually and update as necessary; validate at least every five years.

Element	Purpose	Significance
<ul> <li>CAP3.5a-d Plans document processes required to support a response</li> <li>a. Administrative preparedness plan,</li> <li>b. Allocating and tracking funding and resources,</li> <li>c. Incident action plans (IAPs), and</li> <li>d. Situation reports.</li> </ul>	To assess the health departments ability to develop and maintain incident response strategies and to maintain and sustain the public health response.  Function 3: Develop and maintain an incident response strategy.  Task 1: Develop incident action plans.  Task 2: Update and share incident action plans.  P1: (Priority) Capacity for producing incident action plans.  Function 4: Maintain and sustain the public health response.  Task 2: Track public health resources.	Achievement of this measure will verify the health department's ability to execute processes and protocols to communicate incident goals, operational period objectives and critical situation updates necessary to effectively manage and sustain a public health response. In addition, this will ensure that fiscal and administrative authorities and practices that govern funding, procurement, contracting, hiring, and legal capabilities necessary to mitigate, respond to, and recover from public health emergencies can be accelerated, modified, streamlined, and accountably managed at all levels of government.
Reviewer Guidance	Documentation	Submission Frequency
CAP3.5a Evidence must describe resource management such as contracting, procurement, and emergency funding plans. For example, plans describe how emergency supplemental funds are timely processed.  CAP 3.5b Administrative tracking evidence must describe the process for allocating and tracking of emergency funds and resources if they are necessary.  CAP 3.5c Consistent with NIMS, evidence must document each operational period, associated response activities, and what triggers transition between operational phases.  CAP 3.5d Consistent with NIMS, situation reports must document incident status, pertinent activities, and provide explicit details for the period covered.	<ul> <li>Examples of Acceptable Evidence</li> <li>Administrative preparedness plan or similar documents, SOPs, or job aids.</li> <li>Applicable forms, templates, completed forms, tracking software, or SOPsSOGs or equivalent.</li> <li>Specific templates or examples of incident action plans, situation reports, administrative tracking, and resource management documentation.</li> </ul>	At a minimum, review annually and update as necessary; validate at least every three years.

Element	Purpose	Significance
<ul> <li>CAP3.6a-d COOP plans identify</li> <li>a. Essential public health services,</li> <li>b. Orders of succession,</li> <li>c. Devolution, and</li> <li>d. Alternate location(s).</li> </ul>	To assess the ability to identify response priorities to ensure continuation and recovery of critical public health functions.  Function 4: Manage and sustain the public health response.  Task 5: Develop COOP plan(s)  P4: (Priority) Procedures in place to ensure the continued performance of pre-identified essential functions during a public health incident.	Achievement of this measure will verify the health department's ability to execute functions that must be continued despite a natural disaster or emergency. During an incident it is critical to maintain preidentified essential public health services in the absence of primary operational readiness.
Reviewer Guidance	Documentation	Submission Frequency
CAP3.6a Evidence describes contingencies for maintaining essential public health services and must include provisions for personnel, maintaining vital records and databases operations, and obtaining necessary supplies and equipment.  CAP3.6b Evidence for orders of succession must describe how continued operations under a succession plan occur. Delegation of authority if leadership is unavailable, debilitated, or incapable of performing legally authorized roles and responsibilities must be clearly described. Method of notification and limitations on delegations of authority by successors must also be designated.  CAP3.6c Devolution of uninterruptible services must describe the transfer authority and responsibility for essential functions from the agency's primary operating staff and facilities to other agencies, employees, and/or facilities. COOP plans must address potential for scaled down operations.  CAP3.6d Evidence of a location (or process to identify a location) that can be used to carry out essential functions is acceptable. Evidence that supports a virtual presence, if necessary, is acceptable.	COOP plans must document positions and staffing for maintenance of essential public health functions. Documentation must include functions that enable an organization to provide vital services; safeguard vital records such as legal documents and financial records; maintain the health of the general public; and continue essential functions that cannot suffer an interruption for more than 12 hours.  Acceptable evidence  • SOP, COOP plans, or annexes.	At a minimum, review annually and update as necessary; validate at least every three years.

# **Capability 4: Emergency Public Information and Warning**

Public Health Emergency Preparedness and Response Capabilities: National Standards for State, Local, Tribal, and Territorial Public Health

#### **Definition**

Emergency public information and warning is the ability to develop, coordinate, and disseminate information, alerts, warnings, and notifications to the public and incident management personnel. Emergency public information and warning capability is necessary during all phases of an incident to provide information on public health issues and public health functions through multiple methods to a variety of audiences.

Element	Purpose	Significance
CAP4.1a-b Plans describe roles and responsibilities for  a. PIO, and  b. Deputy PIO.	A PIO plays a critical role for information management and communication strategies.  Capability 4, Function 1: Activate the emergency public information system.  Task 1: Identify key public information personnel  P1: Procedures in place to document roles and responsibilities for PIOs, spokespersons, and support personnel based on the incident and subject matter expertise.	PIOs are key members of incident command structure or comparable emergency operation organization. The PIO transmits relevant information about public health, safety, and protection as appropriate. The PIO is responsible for media relations and supports public information and warnings by gathering, verifying, coordinating, and disseminating accurate, accessible, and timely information. PIOs handle inquiries from the media, the public, and elected officials.
Reviewer Guidance	Documentation	Submission Frequency
CAP4.1a-b At a minimum, evidence must identify the PIO and deputy PIO (necessary for continuity of operations) are responsible for implementing jurisdictional public information and communication strategies. Same or additional evidence must also define the PIO requirements and duties; roles and responsibilities; and required qualifications or skills for PIO personnel. The deputy PIO (or equivalent personnel) must be able to serve as an alternative for the PIO in COOP and other situations.  The PIO and deputy PIO position must be currently filled, even with a temporary or acting person. The same person cannot fill both primary and deputy roles; however multiple roles can be filled by other incident staff.	<ul> <li>Examples of Acceptable Evidence</li> <li>Contact lists, PIO training logs, sign-in sheets, etc. that document PIO specific trainings.</li> <li>Other documents such as job action sheets that outline requirements and duties; roles and responsibilities; and required qualifications or skillset for the PIO and deputy PIO.</li> <li>SOP, communication plans, Crisis and Emergency Risk Communication (CERC) Annex job description, job action sheet that identifies roles and responsibilities of a PIO and Deputy PIO (alternative/backup) as key ICS members or comparable emergency operation structure.</li> </ul>	At a minimum, review annually and update as necessary; validate at least every three years.

Element	Purpose	Significance
CAP4.2a-c Joint information system (JIS) process and components include  a. Integration with emergency management and other NIMS structures,  b. Process for establishing and participating in a Joint Information Center (JIC), and  c. Process for identifying a JIC representative.	JIS facilitate coordination of emergency management during a response.  Function 2: Determine the need for a JIS.  Task 1: Coordinate with jurisdictional emergency. management to establish a public health JIC or a virtual JIC and participate in a JIS as needed.  Task 2: Ensure appropriate participation from public health communications representatives in the jurisdictional EOC.  P1: Procedures in place to activate a JIC or virtual JIC connecting public information agencies or personnel.  E/T 1: Minimum components of a virtual JIC.  Function 3: Establish and participate in information system operations.	JIS are necessary to integrate incident information and public affairs into a cohesive organization to provide coordinated and complete information before, during, and after incidents. JIS help ensure coordinated messaging occurs among all incident personnel. The JIC is a facility established to coordinate all incident-related public information activities. It is the central point of contact for all news media at the scene of the incident. PIOs from all participating agencies generally co-locate in the JIC.
	<b>P1:</b> Procedures in place for when the public health agency may designate a lead PIO or provide public information support within emergency operations plans.	

Reviewer Guidance	Documentation	Submission Frequency
CAP4.2a Evidence for emergency management and other NIMS structure integration must indicate process for coordination with other activated groups when incidents have a public health component whether in a lead or a supporting role. Evidence must document a process for coordinating messaging across the response when emergencies span multiple agencies within the jurisdiction. The role or process for reviewing of emergency-related messaging must be delineated (e.g., reviewed by lead PIO or similar).  CAP4.2b Evidence of a process for establishing a JIC must include scalability and nature of the incident. Depending on the nature of the incident, public information sharing must be scalable. Process must include trigger points and decision criteria.  CAP4.2c Evidence must address plans to staff a JIC. At minimum, evidence must address how the jurisdiction will support JIC staffing.	<ul> <li>Examples of Acceptable Evidence</li> <li>Decision flow matrices or algorithms used to determine need for JIS or JIC.</li> <li>Emergency Support Function (ESF) plans, annexes, standard operating procedures, or communication plans.</li> </ul>	At a minimum, review annually and update as necessary; validate at least every three years.

Element	Purpose	Significance
CAP4.3a-c Integration of community partners representing individuals with AFN for appropriate message  a. Development,  b. Dissemination, and  c. Periodic review of dissemination plans.	Review the process to develop and approve messages during an emergency.  Function 1: Activate the emergency public information system.  P2: Message templates and risk communication message development to address identified jurisdictional risks and vulnerabilities related to incident characteristics.	Dissemination of accurate, timely and appropriate information is critical to ensure that targeted, unified public health messages reach all populations in the community.  For emergency public information and warning to effectively reach the whole community, engage community partners in message development and dissemination, and review partner roles with the public health department on a repeated basis to ensure competency.
Reviewer Guidance	Documentation	Submission Frequency
CAP4.3a Evidence for message development must include a process for reviewing warnings, alerts, directions, and messaging to ensure they are culturally and linguistically appropriate, accessible, and understandable for the whole community. Sole reliance on translation services is not enough to assure the content is meaningfully conveyed. Review demographic data about languages spoken within the jurisdiction.  CAP4.3b Evidence for message dissemination must describe the process for how community partners are engaged to develop and evaluate messages; disseminate messages including the use of social media; and use partner and stakeholder channels to serve access and functional needs populations.  CAP4.3c Evidence must document that partners are engaged periodically to review preparedness plans for communication and confirm partner roles prior to, during, and after an incident. Coordination with community partners must be documented but does not need to identify every partner (crosswalk specific evidence of partner involvement with the PPS1b, d, f).	<ul> <li>At least two examples (required) documenting the development and dissemination of public health materials that are culturally appropriate, in other languages, or address specific populations that may have difficulty with the receipt or understanding of public health communications. Evidence that exemplifies partner engagement is encouraged.</li> <li>SOP, communications plans, annex, and predeveloped fact sheet templates, media kits, press release templates, flyers, brochures, or videos.</li> </ul>	At a minimum, review annually and update as necessary; validate at least every three years.

Element	Purpose	Significance
CAP4.4a-b Process or procedures in place to address inquiries about an incident from the  a. Public, and b. Media.	Identify process for communication with media and the public.  Function 4: Establish avenues for public interaction and information exchange.  Task 1: Establish systems for managing public and media inquiries.  P1: Procedures in place to activate and manage designated inquiry line/s as applicable.	Written procedures and protocols for communication with the public and media ensure consistency in the management of communications on public health issues.  Such measures also ensure that the information is in an appropriate format to reach target sectors or audiences. Health departments should answer information requests in a timely and appropriate fashion and obtain appropriate reviews and approvals of information they disseminate.
Reviewer Guidance	Documentation	Submission Frequency
<b>CAP4.4a-b</b> Evidence must document the process for working with inquiries from the public including process for triaging and responding to inquiries that become more frequent as a result of incident. Evidence must also document the process for engaging with various types of media, including social media and the press.	<ul> <li>CERC plan, risk communications plan or annex, SOP or SOG, public information announcement examples, documentation of hotline numbers, email addresses, contact information, or social media accounts.</li> </ul>	At a minimum, review annually and update as necessary; validate at least every three years.

## **Capability 5: Fatality Management**

Public Health Emergency Preparedness and Response Capabilities: National Standards for State, Local, Tribal, and Territorial Public Health

#### **Definition**

Fatality management is the ability to coordinate with organizations and agencies to provide fatality management services. The public health agency role in fatality management activities may include supporting

- · Recovery and preservation of remains,
- · Identification of the deceased,
- Determination of cause and manner of death,

- · Release of remains to an authorized individual, and
- Provision of mental/behavioral health assistance for the grieving.

The role may also include supporting activities for the identification, collection, documentation, retrieval, and transportation of human remains, personal effects, and evidence to the examination location or incident morgue.

Element	Purpose	Significance
<ul> <li>CAP5.1a-f During a mass fatality incident describe public health's role for</li> <li>a. Electronic death registration system (EDRS) reporting (select lead, support, or no role),</li> <li>b. Issuance of death certificates (select lead, support, or no role),</li> <li>c. Identification of triggers that prompt public health engagement or activation,</li> <li>d. Identification of sites for interim storage and disposition of human remains (select lead, support, or no role), and</li> <li>e. Personal protective equipment (PPE) training for medical examiner/coroner (ME/C) fatality management (select lead, support, or no role).</li> <li>f. Implementing a tracking system for the identification of recovered remains (select lead, support, or no role).</li> </ul>	Review public health's role in fatality management.  Capability 5, Function 1: Determine public health role in fatality management.  P2: (Priority) Definition of the jurisdictional public health agency role for fatality management, established in coordination with jurisdictional authorities, subject matter experts, and other cross-disciplinary stakeholders.  Function 2: Identify and facilitate access to public health resources to support fatality management operations.  P2: (Priority) Procedures in place to identify and support public health agency lead or support activities for fatality incident management, including continuity of operations, based on incident data and recommendations.  In an incident with multiple fatalities, the ME/C will require the support of several local agencies like emergency medical services (EMS), law enforcement, hospitals, and morticians and funeral directors. In addition, the ME/C may enlist the support from state and federal Disaster Mortuary Response Teams (DMORT), the American Red Cross, and other supporting public and private organizations like public health preparedness, behavioral health, vital statistics and environmental health programs.	Understanding the role of public health and the responsibilities of partners handling mass casualties facilitates fatality management coordination. The role of public health in fatality management varies across jurisdictions.

Reviewer Guidance	Documentation	Submission Frequency
Evidence must document the lead agency, public health or not, and substantiate the roles and responsibilities for each sub-element. If support, or no role is selected, evidence from other agencies (plans or processes) is acceptable.  CAP5.1a: Evidence must document there is an existing EDRS in place that accommodates cross-agency collaboration and information sharing for mortality data. Transmission of death certificate data to relevant federal agencies must include a field for cause of death.  CAP5.1b Evidence must document the process for issuing death certificates during a mass fatality and must specify how the information is conveyed to the family and other pertinent parties. See also CAP5.3b.  CAP5.1c Evidence must define what triggers public health support for incidents with multiple fatalities. Defined triggers must address activations for surge considerations based on type of incident and exposures. Examples of fatality management requiring public health involvement include activation for a pandemic and infectious disease outbreak such as Ebola, and non-infectious disease outbreaks such as e-cigarette or vaping product use-associated lung injury (EVALI).  CAP5.1d Evidence must document plans for storage and processing of human remains. Plans must outline authority to order, purchase, or provide medical supplies required to process human remains such as disaster pouches or body bags, and medical supplies to conduct forensic analyses. Evidence must document plans to identify and request additional storage for human remains from state, regional, or federal DMORT assets.  CAP5.1e Evidence must describe process to provide evidence-based recommendations and training for PPE to ME/C, funeral homes, morgue operators, and others regarding incident-specific exposures and infection control practices. Training evidence must document guidance regarding proper PPE use for likely exposures, infection control precautions, and environmental disinfection.  CAP5.1f Evidence must document engagement of agencies that suppor	Eximples of Acceptable Evidence  Evidence is required for all subelements, regardless of public health's role, to assure public health preparedness programs understand how the jurisdiction structure supports these elements.  Budget line items; purchase orders for supplies or similar  Data use agreements.  ESF-8 hazards plan/annexes; mass fatality plans/annexes; operations response plan; COOP plans/annexes; pandemic influenza plan; catastrophic incident plan/annexes.  Evidence of engaged personnel and agencies that support antemortem activities.  Mortality protocols.  MOUS/MOAs, informal agreements with lead agencies or comparable documents.  Victim/missing persons protocols.	At a minimum, review annually and update as necessary; validate at least every three years.

Element	Purpose	Significance
CAP5.2a-f Fatality management operation plans include  a. Partner communication,  b. Surveillance (select lead, support, or no role),  c. Mortality reporting (select lead, support, or no role),  d. Supplies (select lead, support, or no role),  e. Family call/assistance centers (select lead, support, or no role), and  f. Behavioral/ Mental health services (select lead, support, or no role).	Identify health departments' ability to coordinate with identified stakeholders to operationalize strategies, as defined in the jurisdictional fatality management procedures, and share incident recommendations for managing human remains.  Function 2: Identify and facilitate access to public health resources to support fatality management operations.  Task 1: Assess incident data.  Task 2: Develop and share incident-specific public health fatality management recommendations.  P2: (Priority) Procedures in place to identify and support public health agency lead or support activities for fatality incident management, including continuity of operations, based on incident data and recommendations. Activities may include  • Mass fatality incident operations, • Communication and guidance activities, and • Community resilience and support.  Function 4: Support the provision of survivor mental/behavioral health services.  P1: (Priority) Procedures in place to identify, develop, and implement services for survivors, families, and responders in conjunction with jurisdictional mental/behavioral health partners.  Function 5: Support fatality processing and storage operations.	Public health should establish plans for fatality management in accordance with jurisdictional operational roles and responsibilities. The role of public health in fatality management operations varies across jurisdictions.
	<b>P2:</b> Procedures in place for timely electronic death reporting in medical examiner or coroner case management systems or electronic death registration systems for information sharing.	

Reviewer Guidance	Documentation	Submission Frequency
CAP5.2a At a minimum, evidence of partner communication must document plans for situational awareness and information sharing. Mortality tracking, surveillance, and reporting must be included as evidence of the communication pathway. Evidence must document the lead agency, public health or other, and substantiate public health understanding of the roles and responsibilities for each sub-element. If support, or no role is selected, evidence from other agencies (plans or processes) is acceptable.  CAP5.2b Mortality may be indirectly related to natural disasters, severe weather, or human-induced events. In some instances, chronic conditions may be exacerbated by an acute event. Evidence for mortality surveillance must address both infectious and non-infectious disease reporting. Evidence must also document case definition protocols and reporting. Mortality may be indirectly related to natural disasters, severe weather, or human-induced events. In some instances, chronic conditions may be exacerbated by an acute event. Evidence for mortality surveillance must address both infectious and non-infectious disease reporting. Evidence must also document case definition protocols and reporting. See also Cap5.1f and Cap5.3 for additional guidance about disaster victim surveillance. Depending on nature of public health role, may be some overlap.  CAP5.2c Mortality reporting documentation must describe information exchange between local, state, emergency managers, and the ME/C. Report protocols must describe the adjudication process for determining final mortality counts and cause of death determinations prior to reporting to vital statistics. See AReference Guide for Certification of Deaths in the Event of a Natural, Human-induced, or Chemical/Radiological Disaster and Death Scene Investigation Toolkit.  CAP5.2d Evidence must describe process for requesting material and coordination of supplies to support the processing of human remains such as body bags and PPE. Consideration of supplies necessary to safeguard management o	<ul> <li>ESF-8 hazards plans/annexes; mass fatality plan/annex; operations response plans; COOP plans/annexes.</li> <li>MOUs/MOAs, informal agreements with lead agencies, or comparable documents.</li> <li>Mortality reporting surveillance protocols.</li> </ul>	At a minimum, review annually and update as necessary; validate at least every three years.
<b>CAP5.2e</b> Evidence must document the lead agency has a 24/7 emergency contact number or can activate a scalable call center to handle inquiries, missing persons reports, and family assistance after a large-scale emergency. Evidence must also document the protocols to activate family assistance centers to address immediate surge needs and long-term family management support.		
<b>CAP5.2f</b> At minimum, evidence must demonstrate the jurisdiction maintains a resource list for mental/behavioral health outreach services and documents the process to coordinate assembly of trained mental/behavioral health teams to serve the impacted population including victims, families, and first responders. See also CAP2.1c, e).		

Element	Purpose	Significance
<b>CAP5.3a-c</b> Plans for antemortem data describe  a. Victim identification data collection, methods (select lead, support, or no role),	Assess the health departments' ability to assist lead authorities and other partners to gather necessary resources and disseminate information to partners and impacted individuals within jurisdictions.	State and local health departments may be responsible for processing, providing and maintaining death records. This element ensures agencies can coordinate fatality management
b. Family notification (select lead, support, or no role), and	<b>Function 3:</b> Assist in the collection and dissemination of antemortem data.	plans, services, and infrastructure with appropriate stakeholders.
c. Dissemination (select lead, support, or no role).	<b>Task 1:</b> Establish and refine antemortem data management processes.	
	<b>P1: (Priority)</b> Procedures in place to collect and handle antemortem data in a secure and confidential manner, including data collection and dissemination methods.	
	<b>P2:</b> Procedures in place for family notification, depending upon public health agency fatality management lead or support role.	

Reviewer Guidance	Documentation	Submission Frequency
Evidence must document the lead agency, public health or not, and substantiate the roles and responsibilities for each sub-element. If support, or no role is selected, evidence from other agencies (plans or processes) is acceptable.  CAP5.3a To facilitate victim identification, evidence must document antemortem repositories and include appropriate equipment and technology for data management. Protocols must document pre-identified variables for data collection, storage, and reporting of antemortem and postmortem information into a centralized repository/database . See also CAP5.1f.  CAP5.3b Evidence must document procedures for family notification. Procedures must be defined for interaction with family, including next of kin, in any manner of death. Information must be available in multiple formats including verbal, written, and available in languages commonly spoken within the jurisdiction.  CAP5.3c Evidence must document plans for dissemination of antemortem data to partners for situational awareness. Plans must also document	<ul> <li>Examples of Acceptable Evidence</li> <li>Evidence is required for all sub-elements, regardless of public health's role, to assure public health preparedness programs understand how the jurisdiction structure supports these elements.</li> <li>CAP5.3b: Family assistance center annex or module; family services operations annex; national advocacy/ support programs and resource lists; notification and referral group process or template.</li> <li>ESF-8 hazards plans/annexes; mass fatality plans/annexes; operations response plan; COOP plans/annexes; concept of operations (CONOPS) plans.</li> <li>Legal authorities.</li> <li>MOUs/MOAs, informal agreements with lead agencies, or comparable documents.</li> <li>Surveillance protocols; data use agreements.</li> </ul>	At a minimum, review annually and update as necessary; validate at least every three years.

# **Capability 6: Information Sharing**

Public Health Emergency Preparedness and Response Capabilities: National Standards for State, Local, Tribal, and Territorial Public Health

### **Definition**

Information sharing is the ability to conduct multijurisdictional and multidisciplinary exchange of health-related information and situational awareness data among federal, state, local, territorial, and tribal levels of government and the private sector. This capability includes the routine sharing of information, as well as issuing of public health alerts to all levels of government and the private sector in preparation for, and in response to, events or incidents of public health significance.

Element	Purpose	Significance
CAP6.1a-b Plans for partner information exchange include  a. Partner engagement and  b. Description or communication platform.	Address the health department's plan for coordination, collaboration and integration of information sharing between agencies to ensure a multi-disciplinary approach.  Capability 6, Function 1: Identify stakeholders that should be incorporated into information flow and define information sharing needs.  Task 1: Identify intra- and interjurisdictional stakeholders.  Task 2: Update and refine information sharing needs.  P1: (Priority) Roster of identified stakeholders to engage for bi-directional information exchange.  Function 2: Identify and develop guidance, standards and systems for information exchange.  P5: (Priority) Written agreements with relevant agencies and other stakeholders to define participation, security or access levels, and procedures for information exchange.  P6: (Priority) Procedures in place to account for laws, provisions, and policies addressing privacy, security including cybersecurity, civil liberties, and other substantive issues.  Function 3: Exchange information to determine a common operating picture.	An effective plan for information and data sharing increases the capacity of public health agencies to electronically exchange accurate health data and information from a variety of sources during incidents. Access to timely, relevant information flow is critical to incident partners' ability to understand the current situation and take appropriate actions.
	<b>E/T3: (Priority)</b> Secondary systems for information sharing and public health alerting in case primary system is unavailable.	

Reviewer Guidance	Documentation	Submission Frequency
CAP6.1a Partner engagement must be evident with key stakeholders. Review partner lists for stakeholders that engage in bidirectional information sharing. At a minimum, partners must include emergency management, emergency responders such as fire, police, and EMS, environmental health agencies, and area/regional health agencies. Information is shared to maintain situational awareness prior to public health incidents, during operational communications, and to coordinate response.  CAP 6.1b Communication platform evidence must include at least one backup system for communicating with partners in the event of power loss or other communication disruption; evidence of periodic testing through a drill or incident is required.	<ul> <li>Examples of Acceptable Evidence</li> <li>Examples of evidence during operational communications might include situation reports, aggregated surveillance reports, or incident action plans.</li> <li>Examples of evidence prior to an incident might include updates from partners.</li> <li>Examples of evidence to coordinate a response might include mission tasks, outcome monitoring, resource requests, tracking, or specific situation status reports.</li> <li>Rosters, annexes with listed partners and affiliations, contact information, situational awareness briefings, safety plans, responder alert plans, communications radio plans, incident radio communications plan (ICS 205), or communications phone list.</li> <li>SOP, written agreements, or communication plans.</li> </ul>	At a minimum, review annually and update as necessary; validate at least every three years.

Element	Purpose	Significance
CAP6.2a-c Plans in place for information sharing support situational awareness and education and include  a. Content and development,  b. Dissemination, and	Established systems in place to share information across public health, other agencies, and stakeholders using national standards such as data vocabulary, storage, transport, security, and accessibility standards.  Function 3: Exchange information to determine a common operating picture.	A critical component of public health and emergency management plans is identifying a common operating picture for effective information exchange among intra-and inter-jurisdictional stakeholders, information sources, and those impacted by an incident/event.
c. Secure messaging.	<ul> <li>Task 1: Exchange health information.</li> <li>P1: (Priority) Procedures in place to develop information and public health alert messages.</li> <li>P5: Templates for public health alert messages and procedures including distribution methods to ensure messages reach intended individuals 24/7 year-round.</li> </ul>	A public health alert network (HAN) can provide timely and accurate messaging to stakeholders about urgent public health incidents. Communicating effectively and adapting content that addresses the needs of the whole community is integral to minimizing morbidity and mortality.

Reviewer Guidance	Documentation	Submission Frequency
<ul> <li>CAP6.2a Evidence must document process for developing message content and approving public health alert messages.</li> <li>CAP6.2b Evidence must document how information is disseminated including responding to requests for information.</li> </ul>	<ul> <li>Examples of Acceptable Evidence</li> <li>Evidence that alerts are sent based on roles, organizations, or locations.</li> </ul>	At a minimum, review annually and update as necessary; validate at least every three years.
<b>CAP6.2c</b> Evidence must include processes for how partners receive information in a timely and secure manner. Evidence for secure messaging must document the use of standards for information exchange. Use of applicable security levels such as sensitive, but unclassified, confidential, etc. are <b>acceptable evidence</b> . Evidence must describe how as an incident grows in scale, increasing number of partners are incorporated into the information flow.	<ul> <li>HAN or similar web-based notification system used to alert intra- and inter- agency partners with situational awareness of conditions.</li> <li>SOP, agreements, plans, or annexes.</li> </ul>	
Lists of personnel authorized to share and receive information, data use and release parameters, legal and statutory or intellectual property regulations are sufficient evidence. Safeguards for the exchange of information must consider the who, what, where, when and why.	<ul> <li>Templates for health care providers, community, or other identified partners.</li> </ul>	

## **Capability 7: Mass Care**

Public Health Emergency Preparedness and Response Capabilities: National Standards for State, Local, Tribal, and Territorial Public Health

### **Definition**

Mass care is the ability of public health agencies to coordinate with and support partner agencies to address, within a congregate location (excluding shelter-in-place locations), the public health, health care, mental/behavioral health, and human services needs of those impacted by an incident. This capability includes coordinating ongoing surveillance and assessments to ensure that health needs continue to be met as the incident evolves.

Element	Purpose	Significance
<ul> <li>CAP7.1a-g Plans describe public health roles and responsibilities related to mass care within congregate sites such as shelters</li> <li>a. Food safety (select lead, support, or no role),</li> <li>b. Water safety (select lead, support, or no role),</li> <li>c. Facility sanitation (select lead, support, or no role),</li> <li>d. Climate monitoring (select lead, support, or no role),</li> <li>e. Waste management (select lead, support, or no role),</li> <li>f. Health care services (select lead, support, or no role), and</li> <li>g. Mental/behavioral health services (select lead, support, or no role).</li> </ul>	The mass care leads as defined in ESF-6 are Department of Homeland Security (DHS), Federal Emergency Management Agency (FEMA), and the American Red Cross. Public health responsibilities vary across jurisdictions. This element reviews public health roles and responsibilities in lead or support of various public health-related roles.  Capability 7, Function 1: Determine public health role in mass care operations.  P1: (Priority) Procedures in place to coordinate with ESF-6, ESF-8, and ESF-11 partners, including emergency management, environmental health, and other agencies, to identify the jurisdictional public health agency lead or support role(s).  Function 2: Determine mass care health needs of the impacted population.  Task 2: Assess congregate locations.  Task 3: Ensure food and water safety at congregate locations.  Function 3: Coordinate public health, health care and mental/behavioral health services.  P1: (Priority) Written agreements, such as contracts or MOUs, with organizations that support the provision of medication and administration of vaccines.	The role of public health in mass care and shelter services involve agencies and organizations across local and state levels, nonprofit and faith-based organizations, and the private sector. A clear delineation of partner roles and responsibilities before an incident clarifies collaboration and facilitates efficient operational coordination during an incident.

Reviewer Guidance	Documentation	Submission Frequency
Evidence must document the lead agency, public health or not, and substantiate the roles and responsibilities for each sub-element. Preparedness programs might not always lead a public health response that occurs within the congregate site. For example, EPA might lead the investigation involving environmental health hazards or water safety concerns.  If support, or no role is selected, evidence must indicate the preparedness program understands the plans or processes in place to address these types of incidents and documentation from another division, agency, or organization is acceptable.	Examples of Acceptable Evidence  Evidence is required for all sub- elements, regardless of public health's role, to assure public health preparedness programs understand how the jurisdiction structure supports these elements.	At a minimum, review annually and update as necessary; validate at least every three years.
<b>CAP7.1a</b> Evidence must document food safety plans and applicable food service inspections. Roles and responsibilities for managing food at congregate sites must be included.	<ul> <li>ESF-8 hazards plans/annexes; mass care plans/annexes; operations response plans; CONOPS plans/</li> </ul>	
<b>CAP7.1b</b> Evidence must document water safety plans including roles and responsibilities for management at congregate sites. Evidence of plans for securing or providing potable water must also be documented.	annexes; environmental health plans/annexes; or MOUs/MOAs, informal agreements with lead agencies, or comparable	
<b>CAP7.1c</b> Evidence must document sanitation plans including roles and responsibilities for maintaining general sanitation at congregate sites.	documents.	
<b>CAP7.1d</b> Evidence must document the plans, roles, and responsibilities for monitoring ventilation and temperatures at congregate sites.		
<b>CAP7.1e</b> Evidence must document plans, roles, and responsibilities for waste management at congregate sites.		
<b>CAP7.1f</b> Evidence must document plans for the provision of acute health care services to shelter populations; plans must address how medication/vaccines will be secured, transported, and distributed to the shelter and other congregate sites. Evidence must also document procedures, trainings, and resources to support the use of immunization information systems (IIS) at congregate sites to assess immunization status (as applicable) and document any immunizations administered. See also CAP9.5a-c (if delivery locations are described or provided as evidence) & CAP10.3e (if essential medical supplies and services are described or provided as evidence).		
<b>CAP7.1g</b> Evidence must document the plans for monitoring medical and mental/behavioral health needs for evacuees, including those at congregate sites . See also CAP2.1c-e.		

Element	Purpose	Significance
CAP7.2 Plans or process for accommodating populations with access and functional needs (AFN) at congregate locations.	Identify role for supporting AFN within congregate sites in coordination with ESF-6 partners.  ESF-8 role includes providing subject matter expertise and technical assistance as part of mass care role during a disaster response.  Function 1: Determine public health role in mass care operations.  Function 3: Coordinate public health, health care, and mental/behavioral health services.  P3: (Priority) General population shelters that accommodate families with children, persons with disabilities, and those with AFN, and procedures to transfer individuals from general shelters to specialized shelters or medical facilities.	Shelters must be physically accessible and equipped with assets and resources necessary to ensure whole community access. Support for individuals with disabilities and others with chronic or acute access and functional needs must be anticipated. Include experts on disabilities, accessibility, and inclusion to provide insight about accommodations that might otherwise be overlooked during congregant site planning.
Reviewer Guidance	Documentation	Submission Frequency
CAP7.2 Evidence must document public health plans for coordinating support to individuals with disabilities and AFN population at congregate sites, including assuring facility accessibility. Plans must include a process for coordination with applicable providers to integrate the delivery of human services and necessary medication and devices at congregate sites.	<ul> <li>Examples of Acceptable Evidence</li> <li>ESF-8 hazards plans/annexes; mass care plans/annexes; operations response plan; CONOPS plans/annexes; environmental health plans/annexes; and MOUs/MOAs; shelter plans/annexes informal agreements with lead agencies, or comparable documents.</li> </ul>	At a minimum, review annually and update as necessary; validate at least every three years.

Element	Purpose	Significance
<b>CAP7.3</b> Plans describe the process for conducting human health surveillance at congregate locations.	Review congregate site plans for health monitoring during a response.  Function 4: Monitor mass care population health.  P1: (Priority) Procedures in place to conduct ongoing shelter population health surveillance.  P2: (Priority) Templates for disaster-surveillance forms, including active surveillance and facility 24-hour report forms.	Mass care includes conducting health surveillance and assessment for shelter populations. Active surveillance and assessment identify needs of those impacted by an incident and facilitates the continued monitoring of the public's health while in congregate settings.
Reviewer Guidance	Documentation	Submission Frequency
<b>CAP7.3</b> Evidence must document the plans for population monitoring/surveillance within congregate sites including general, medical, and alternate care sites. Documented procedures must cover thresholds for surveillance activities and procedures for contacting public health representatives in case of a mass care; see also CAP10.3b.	<ul> <li>Examples of Acceptable Evidence</li> <li>ESF-6 or ESF-8 hazards plans/annexes; mass care plans/annexes; operations response plans; CONOPS plans/annexes; shelter plans/annexes.</li> <li>Surveillance protocols, or disaster surveillance forms or templates.</li> </ul>	At a minimum, review annually and update as necessary; validate at least every three years.

# **Capability 8: Medical Countermeasure Dispensing and Administration**

Public Health Emergency Preparedness and Response Capabilities: National Standards for State, Local, Tribal, and Territorial Public Health

### **Definition**

Medical countermeasure dispensing and administration is the ability to provide medical countermeasures to targeted population(s) to prevent, mitigate, or treat the adverse health effects of a public health incident, according to public health guidelines. This capability focuses on dispensing and administering medical countermeasures, such as vaccines, antiviral drugs, antibiotics, and antitoxins.

Element	Purpose	Significance
<ul> <li>CAP8.1a-d Process to request assistance for medical countermeasures (MCM) assets involving</li> <li>a. Federal disaster declaration,</li> <li>b. No federal disaster declaration (possible state declaration),</li> <li>c. Isolated, individual, or time-critical to the jurisdiction, and</li> <li>d. Coordination with tribal governments (if applicable).</li> </ul>	Adequate medicines and supplies available for dispensing can help save the lives of those who may need them the most during a public health emergency. When there are not enough local supplies, a process to request MCM assets from the state is critical.  Capability 8, Function 2: Receive MCM to be dispensed/administered.  P1: (Priority) Procedures in place to assess MCM inventories and determine the need for additional medical countermeasures.  P2: (Priority) Procedures in place to request, order, and receive MCMs at dispensing/administration sites, as applicable, in accordance with guidelines.  P3: (Priority) Procedures in place for the storage and handling of MCMs at dispensing/administration sites.	MCMs as defined by PHEP are life-saving medicines and medical supplies that can be used to prevent, mitigate, or treat adverse health effects of a public health incident associated with chemical, biological, radiological, or nuclear (CBRN) threats, emerging infectious diseases, or a natural disaster.

Reviewer Guidance	Documentation	Submission Frequency
<b>CAP8.1a</b> Evidence must document the process to request MCM assistance during a federal disaster declaration. The process for requests must adhere to the relevant jurisdictional hierarchy, such as local-to-state or state-to-federal, and must define triggers to justify a request, methodology for dispensation, and authority to approve.	<ul> <li>Signed plans/annexes or SOPs with each process including tribal coordination if applicable.</li> </ul>	At a minimum, review annually and update as necessary; validate at least every three years.
<b>CAP8.1b</b> Evidence must document the process to request MCM assistance <b>in the absence</b> of a federal disaster declaration. The process for requests must adhere to the relevant jurisdictional hierarchy, such as local-to-state or state-to-federal, and must define triggers to justify a request, methodology for dispensation, and authority to approve. One protocol that adequately addresses requesting MCM both during a federal declaration versus no federal declaration is acceptable.		
<b>CAP8.1c</b> For an isolated, individual, or time-critical issue specific to the jurisdiction, the evidence must document the process to request MCM assistance and adhere to the relevant jurisdictional hierarchy (local-to-state or state-to-federal). Evidence must define triggers to justify a request, methodology for dispensation, and authority to approve.		
<b>CAP8.1d</b> There are 574 federally recognized tribes in 35 states. Review evidence from states with federally recognized tribes. Evidence must address the process for federally recognized tribes to request MCMs and plans must document 1) coordination with the local, state, or federal authority, 2) triggers to initiate a request, 3) methodology for dispensation, and 4) approval authority.		
States with federally recognized tribes:  Alabama   Alaska   Arizona   California   Colorado   Connecticut   Florida   Idaho   Indiana   Iowa   Kansas   Louisiana   Maine    Massachusetts   Michigan   Minnesota   Mississispipi   Montana   Nebraska   Nevada   New Mexico   New York   North Carolina    North Dakota   Oklahoma   Oregon   Rhode Island   South Carolina   South Dakota   Texas   Utah   Virginia   Washington   Wisconsin    Wyoming		

Element	Purpose	Significance		
CAP8.2 POD security plans in place	staff and visitors, and sustainability of operations. provide MCM to a large p			
			in a short period of time. POD locations should be both familiar	
	<b>P1: (Priority)</b> Procedures in place to guide the activation of sites and the activation of trained personnel, volunteers, an those sites.		and easily accessible to the community. Effective security plans are necessary to protect the public, personnel, and dispensed/	
	<b>P2: (Priority)</b> Procedures in place to dispense/administer MCMs to public health responders and critical workforce either pre-incident or during the early stages of an incident.		administered MCMs.	
	<b>P3: (Priority)</b> Security measures, specific to each MCM disp administration site, as necessary, to ensure personnel safety management during an incident.			
	Reviewer Guidance	Documentation	Submission Frequency	
<b>CAP8.2</b> POD security must be planned to meet the specific needs of the location and facility. Evidence must address exterior and interior security, evacuation procedures, breach procedures, and scalability at a minimum. Good POD security plans must address the following components of safety:		<ul> <li>Examples of Acceptable Evider</li> <li>Documentation of procedures in plans, algorithms, flow charts,</li> </ul>	annually and update as necessary; validate at least every three years.  n;	
<b>Exterior security:</b> Document any specialized unit needs, canine explosive ordinance disposal, unit barriers, additional lighting, staging areas for people in vehicles, identification of entrances and exits, and external crowd control.		<ul><li>checklists, SOPs, or SOGs.</li><li>Emergency operations plar Strategic National Stockpil</li></ul>		
<b>Interior security:</b> Plan to conduct a security sweep before facility use and identify where security officers or law enforcement will be posted; ensure protocols for crowd control.		(SNS) plans; MCM dispens plans; annexes.		
<b>Scalability:</b> Include how POD security is established based on threat levels and judgement from informed partners including security officers, and law enforcement.				
Security breach: Address shelter-in-place and evacuation procedures.				
Additionally, states must provide evidence that substantiates oversight of POD safety across all local planning jurisdictions.				
If security plans are created and maintained by law enforcement partners, a trusted agent can verbally affirm to the reviewer that the security plans (or equivalent) adequately address safety considerations for both the exterior and interior of the facility as well as breach procedures in compliance with the submission frequency (validated every three years).				

Element	Purpose	Significance
CAP8.3a-e Process for dispensing MCM in POD and dispensing vaccination clinics (DVC) sites include  a. Flow diagram.  b. Algorithm for dispensing MCMs.  c. Record/log of drugs dispensed.  d. Investigational New Drug (IND) protocols, and  e. Emergency Use Authorization (EUA) protocols	Provide MCMs to the target population in accordance with public health guidelines and recommendations appropriate to the incident.  Function 4: Dispense/administer MCMs to targeted population(s).  P1: (Priority) Procedures in place to dispense/administer MCMs to affected, targeted, and prioritized populations that align with current science, incident characteristics, and public health guidelines.  P2: (Priority) Drug or vaccine information available to the public and to persons receiving MCMs.  S/T 1: Personnel trained on jurisdictional MCM tracking systems, such as immunization information systems, electronic health records, or other tracking databases.	The goal of a POD/DVC is to conveniently provide MCM to a large population in a short period of time. POD/DVC locations should be both familiar and easily accessible to the community. POD planning is necessary to assure effective and efficient MCM dispensing/administration.

Reviewer Guidance	Documentation	Submission Frequency	
CAP8.3a Evidence must include a clear process for screening and triaging visitors for jurisdictions with open PODs. In addition, states must provide evidence that documents how oversight of local implementation is directed; state provided guidance to local jurisdictions is acceptable evidence.  CAP8.3b Evidence must document an algorithm for dispensing medications or an algorithm for administering vaccinations for all PODs/DVCs. In addition, states must provide evidence that documents how oversight of local implementation is directed; state provided guidance to local jurisdictions is acceptable evidence.  CAP8.3c Evidence must document the process for recording pertinent information about the individual and dispensed product such as individual's name and contact information, drug manufacturer, and lot number for jurisdictions with open PODs. In addition, states must provide evidence that documents how oversight of local implementation is directed; state provided guidance to local jurisdictions is acceptable evidence.  CAP8.3d IND is a regulatory mechanism by which the Federal Drug Administration (FDA) permits access and use of a medical product that has not received FDA-approval and is "investigational" an unapproved "experimental" product or allows a medical product to be used in a way that differs from its approved use.  Evidence must document use of informed consent and must comply with FDA's IND protocol including IND recipient monitoring for adverse side effects. States must provide evidence that documents how oversight of local IND implementation is directed; state provided guidance to local jurisdictions is acceptable evidence.  CAP8.3e EUA is a statutory, legal authority of the FDA commissioner to permit the emergency use of an unapproved medical product or unapproved use of an approved medical product to diagnose, treat, or prevent serious or life-threatening diseases or conditions for which no adequate, FDA-approved alternative is available. FDA's issuance of an EUA is predicated on the HHS secretary'	<ul> <li>Examples of Acceptable Evidence</li> <li>Dispensing log from event or exercise.</li> <li>Documentation of procedures in plans, algorithms, flow charts, checklists, SOPs, or SOGs.</li> <li>EOPs; SNS plans; MCM dispensing plans; or annexes.</li> <li>Informed consent documentation.</li> <li>Instruction from state to local jurisdictions about IND/EUA.</li> </ul>	At a minimum, review annually and update as necessary; validate at least every three years.	

Element	Purpose	Significance
CAP8.4 MCM procedures for cold chain management.	Cold chain management is needed to meet storage and handling requirements for specific MCM.  Function 2: Receive MCMs to be dispensed/administered.  P3: (Priority) Procedures in place for the storage and handling of medical countermeasures at dispensing/administration sites. May include procedures for cold chain management.  E/T2: Equipment, supplies, and systems needed to support dispensing/administration, which may include: Primary and backup cold chain management equipment, such as portable, insulated containers for transporting temperature-sensitive medical countermeasures.	Jurisdictions must plan for handling all aspects of products requiring cold chain management. Maintenance of cold chain integrity according to storage and handling guidelines assures MCM efficacy.
Reviewer Guidance	Documentation	Submission Frequency
CAP8.4 Jurisdictions must follow CDC vaccine stora and handling guidelines. See also Vaccine Storage and Handling Toolkit. Evidence must document how the jurisdiction will store, handle, and equip dispensing sites (identified as DVC) that require MC cold chain management in accordance with federa guidelines. Plans must also specifically address procedures beyond storage in the supplied shippin containers to address situations when the inventor cannot be dispensed within the timeframe for whi shipping containers can sustain the required storatemperature. Cold chain management procedures must include backup storage options and processe that comply with all regulatory guidance if primary plans or equipment are unavailable or fail.	<ul> <li>Documentation of procedures in plans, algorithms, flow charts, checklists, SOPs, or SOGs.</li> <li>EOPs; SNS plans; MCM dispensing plans; or annexes.</li> </ul>	At a minimum, review annually and update as necessary; validate at least every three years.

Element	Purpose	Significance
CAP8.5a-o General point-of-dispensing (POD) information  a. POD name, b. POD operation type (open/closed), c. POD planning type (primary, backup, tertiary); If jurisdiction doesn't designate POD type, select primary, di-v. Address, e. POD used as antibiotic dispensing clinic (y/n), f. POD used as dispensing vaccination clinic (y/n), and g. Written agreement in place (y/n).  POD Detail h. Type of facility (academic institution, athletic complex, community center, government facility, etc.), i. Estimated population who will visit the POD, j. Primarily walk through, drive through, combination (select 1), k. Staffing is based on a tiered approach (y/n), l. Total staff needed for antibiotic dispensing operation, m. Total staff currently identified for antibiotic dispensing operation, n. Total staff needed for vaccine administration clinic/DVC (if applicable), and o. Total staff currently identified for vaccine administration clinic/DVC.	POD planning should estimate staffing needs for all PODs identified for use in a worst-case scenario in which the entire population requires MCMs. The POD form collects current planning estimates and information about individually designated POD locations, populations served, and staffing necessary to conduct dispensing activities for one shift.  At minimum, PODs/DVCs designated for use in a worst-case scenario must be entered. Any POD/DVC (both open and closed) used in an exercise or incident must be documented for alignment with operational submissions. Jurisdictions should also enter information for backup PODs, tertiary PODs, and closed PODs to provide a complete picture of potential PODs within their jurisdictions.  Function 1: Determine MCM dispensing/administration strategies.  Task 2: Establish a network of sites.  P4: (Priority) Network of sites for dispensing/administering MCMs.  Function 2: Receive MCM to be dispensed/administered.  Task 3: Receive MCMs at dispensing/administration sites.  P3: Procedures in place for the storage and handling of MCMs at dispensing/administration sites.	MCM are life-saving medicines and medical supplies that can be used to prevent, mitigate, or treat adverse health effects of a public health incident associated with chemical, biological, radiological, or nuclear (CBRN) threats, emerging infectious diseases, or a natural disaster.

Reviewer Guidance	Documentation	Submission Frequency
CAP8.5a-o Jurisdictions must enter all information about primary open PODs and provide evidence of use agreements. The total reported open PODs must align with the estimated number of PODs submitted on the JDS to assure adequate coverage to support an MCM dispensing campaign.  Evidence must document the staffing model. It must include all possible staffing sources and options, accounting for staff authorized to dispense antibiotics or administer vaccine, process to request and mobilize staff, use of staging (if applicable), and just-in-time training plans; if needed and identified staff numbers do not align, plans must describe process to ascertain additional staff. If POD plans include potential for vaccine administration (or dispensing vaccine clinic (DVC), evidence must document relevant staff estimates and roles. If a jurisdiction uses a tiered approach instead of rostering staff for all POD positions, there must also be evidence of a matrix or model and sufficient detail about how additional staff will be ascertained given a worst-case scenario.  Although not required, it is recommended that jurisdictions also enter information on backup PODs, tertiary PODs, and closed PODs to provide a complete picture of potential PODs within their jurisdictions.  Note. TFAS only need to complete the general POD information (not the additional detail).	<ul> <li>Examples of Acceptable Evidence per POD or Facility</li> <li>MOUs/MOAs.</li> <li>POD flow charts (with POD name).</li> <li>Site-specific POD plans (or equivalent).</li> <li>Site surveys.</li> <li>Staffing models, lists.</li> <li>Use agreement/s with designated facilities.</li> </ul>	At a minimum, review annually and update as necessary; validate at least every three years.

# **Capability 9: Medical Materiel Management and Distribution**

Public Health Emergency Preparedness and Response Capabilities: National Standards for State, Local, Tribal, and Territorial Public Health

## **Definition**

Medical materiel management and distribution is the ability to acquire, manage, transport, and track medical materiel during a public health incident or event, and the ability to recover and account for unused medical materiel, such as pharmaceuticals, vaccines, gloves, masks, ventilators, or medical equipment after an incident.

Element	Purpose	Significance
Element  CAP9.1 a-e Transportation plans include  a. Primary transport,  b. Backup transport,  c. Operators,  d. Jurisdiction's response time for initial transportation requirements, and  e. Security specifications.	Address transportation assets for a jurisdiction.  Capability 9, Function 1: Assessment of jurisdictional medical materiel needs and distribution response capacity to identify gaps and inform distribution site selection.  P1: (Priority) Procedures in place to assess MCM inventories and determine the need for additional MCMs.  P2: (Priority) Jurisdictional plans that reflect the sequential process of medical materiel distribution, meaning acquisition, management, transport, tracking, recovery, disposal, and return or loss.	A robust transportation strategy should identify and document jurisdictional transportation assets and establish procedures to mobilize those assets given the incident characteristics. Transportation plans that address the complex and numerous considerations required to effectively receive and move assets within a jurisdiction is critical during a public health incident or event.
	<ul> <li>P3: (Priority) Identified lead or jurisdictional authority to initiate medical materiel distribution operations based on incident triggers and incident characteristics.</li> <li>P4: (Priority) Written agreements, such as contracts or MOUs, with partner and stakeholder organizations to support medical materiel distribution operations.</li> <li>P5: (Priority) Primary and back-up distribution sites capable of receiving, staging, storing, and distributing medical materiel, regardless of the originating supply source.</li> <li>Function 4: Monitor medical materiel inventories and medical materiel distribution operations</li> <li>P3: (priority) Procedures in place to assess ongoing security measures throughout the distribution process and adjust, as necessary.</li> </ul>	

Reviewer Guidance	Documentation	Submission Frequency
Evidence must document the local role within state plans for distribution. The evidence must document transport resources (both primary and backup) available for use in a "worst-case" scenario where MCMs must be delivered to all open PODs, hospitals, and treatment centers. The maximum number of vehicles available for use must meet the needs of the defined considerations. If plans include use of private transportation resources versus government-owned vehicles, the evidence must specify the response time for vendors to provide needed transportation assets, for example, private transportation resources will be activated within 12 hours from notice.	<ul> <li>Examples of Acceptable Evidence</li> <li>MCM/SNS plans or annexes; distribution operations manual; EOs or annexes; or facility plans, security procedures or contracts.</li> <li>Signed MOAs, MOUs, intergovernmental agreements (IGAs), interagency agreements (IAAs), contracts, or cross-jurisdictional or regional plans.</li> </ul>	At a minimum, review annually and update as necessary; validate at least every three years.
<b>CAP9.1a-b</b> Primary and backup transport plans must indicate how transportation will be procured. Plans must identify roles and responsibilities of primary and backup transport agencies and relevant partners must acknowledge their roles and responsibilities.		
<b>CAP9.1c</b> Evidence must document an adequate number of operators/resources to transport MCMs to all potential sites in a timely manner. Estimates of the needed operators or a list of potential drivers is acceptable.		
<b>CAP9.1d</b> Documentation must include how the estimated time of arrival is calculated, for instance, using GPS maps. Review plans for adjusting estimates given the scale, type, and nature of the incident. For example, a GPS-calculated estimate under typical conditions might need to be adjusted if the incident caused road closures.		
<b>CAP9.1e</b> If security is not provided by the transportation agency, contracts specifically to safeguard MCM transport are <b>acceptable evidence</b> . If security plans are created and maintained by law enforcement partners, including police or private security firms, a trusted agent can verbally affirm to the reviewer that the security plans or equivalent adequately address safety considerations for MCM transport. Evidence must document coordination with tribal nations for jurisdictions with federally recognized tribes.		

Element	Purpose	Significance
CAP9.2a-h Must enter primary and backup RSS facility	Provide situational awareness about potential MCM storage facilities and assess RSS staffing.	The plans for operating and staffing RSS facilities must
a. Primary RSS site name,	Function 1: Direct and activate medical materiel management and distribution.	be both scalable and flexible to ensure the RSS facility can
b. Primary RSS address,	Task 3: Establish a network of distribution sites.	accommodate a rapid and potentially sustained response.
c. Primary RSS site validation date,	P1: (Priority) Assessment of jurisdictional medical material needs and distribution	The RSS size, design, demand,
d. Primary RSS: Adequate RSS staffing available for 24 hours of continuous operation,	response capacity to identify gaps and inform distribution site selection (number of sites and locations), personnel resource requirements, transportation requirements, inventory management strategies, and security measures. Assessment may include RSS sites, warehousing strategies and logistical support needs for network of distribution sites.	shifts and overall operational rhythm will determine staffing types and quantity. Staffing considerations at the RSS
e. Backup RSS site name,	Function 3: Distribute medical materiel.	should be constant and adequate to sustain 24 hours
f. Backup RSS address,	P1: (Priority) Procedures in place to apportion and transport medical materiel.	of continuous operation for the duration of a distribution
g. Backup date of site validation, and	S/T 1: Personnel trained to manage and distribute medical materiel in alignment	campaign.
h. Backup RSS: Adequate RSS staffing available for 24 hours of continuous operation.	with jurisdictional procedures. Job action sheets for key distribution positions may include distribution lead, logistics lead, receiving site lead(s), security lead, inventory management, and Drug Enforcement Administration (DEA) registrant.	

·		
Reviewer Guidance	Documentation	Submission Frequency
CAP9.2a, CAP9.2e Evidence must indicate the name of the RSS facility.  CAP9.b, CAP9.2f Evidence must document the complete physical address for the facility.  CAP9.2c, CAP9.2g Evidence must document the most recent RSS site validation date.  CAP9.2d, CAP9.3h Evidence must at minimum outline RSS staff requirements and duties, roles and responsibilities, and required qualifications or skillset. Staffing plans must meet the needs of a primary facility, at minimum. At least one identified RSS staff must be able to oversee controlled substances and have valid DEA registration number.  If necessary, staffing plans can include multiple roles for individuals but there must be accompanying evidence of adequate training or response experience fulfilling each role concurrently. If staffing plans include use of existing warehouse staff, evidence must document such agreement and appropriate training for anticipated roles.	<ul> <li>Examples of Acceptable Evidence</li> <li>Contact list of required staff.</li> <li>Job action sheets or equivalent.</li> <li>MOU/MOA with warehouse to meet staffing needs.</li> <li>RSS site survey.</li> <li>Valid registration for staff with known DEA registration.</li> </ul>	At a minimum, review annually and update as necessary; validate at least every three years.

Element		Purpose	Significance
<b>CAP9.3</b> Plans include process for requesting medical materiel including decision process, for example, trigger indicators or thresholds.	Review the process for requesting medical materiel.  Function 2: Acquire medical materiel from national stockpiles or other supply sources.  P1: (Priority) Procedures in place to request medical materiel for both initial requests and resupply requests.  P2: (Priority) Procedures in place to receive, stage, and store medical materiel.		Requesting MCMs often begins at the local level when a situation threatens the health and safety of the community. The need for MCMs might be immediate or identified gradually as the magnitude of the public health emergency unfolds. Management of local MCM inventory facilitates an understanding about when supplies may be insufficient to meet the anticipated demand and necessitate a request for state and federal assets.
Reviewer Guidance		Documentation	Submission Frequency
<b>CAP9.3</b> Evidence for decision process must include triggers, indicators, and other strategies and procedures used by the jurisdiction to initiate request for MCMs. The process for requests must adhere to the relevant jurisdictional hierarchy (local-to-state or state-to-federal) and must define triggers to justify a request, methodology for dispensation, and authority to approve. The process for requests must also address agreements made with tribes, if applicable.		MCM/SNS plans or annexes; distribution operations manuals; EOPs or annexes; or request protocols; request process charts, or equivalent.	At a minimum, review annually and update as necessary; validate at least every three years.

Element	Purpose	Significance
<ul> <li>CAP9.4a-ci RSS site-specific security for MCM assets</li> <li>a. Security lead during a public health emergency response,</li> <li>b. Security plan, and</li> <li>c-ci. Regional distribution site (RDS) or local distribution site (LDS), if applicable, and site-specific security plans.</li> </ul>	Review RSS site-specific security.  Function 2: Acquire medical material from national stockpiles or other supply sources  P2: (Priority) Procedures in place to receive, stage, and store medical material; Security measures, including personnel, physical security, and other security measures  Function 4: Monitor medical material inventories and medical material distribution operations.  P3: (Priority) Procedures in place to assess ongoing security measures throughout the distribution process and adjust, as necessary.	Adequate RSS planning is essential to safeguarding RSS staff, sustainability of operations, and for received, staged, and stored MCM.

Reviewer Guidance	Documentation	Submission Frequency
CAP9.4a Evidence must document the RSS security lead during an activation. The lead, if not the health department or warehouse security, might be local or state police or a national guard officer (or equivalent).  CAP9.4b A valid security plan must be available. If security plans are created and maintained by law enforcement partners, a trusted agent, generally the U.S. marshal, can verbally or in writing affirm to the reviewer that the security plans (or equivalent) adequately address safety considerations for both the exterior and interior of the facility as well as breach procedures.  CAP9.4c-ci If RDS/LDS sites are part of the distribution plans, evidence must document the security lead when different than the RSS security lead during an activation. A valid security plan must be available. If security plans are created and maintained by law enforcement partners, a trusted agent, generally the U.S. marshal, can verbally or in writing affirm to the reviewer that the security plans or equivalent adequately address safety considerations for both the exterior and interior of the facility as well as breach procedures.	<ul> <li>Examples of Acceptable Evidence</li> <li>Evacuation plans; or emergency evacuation procedures, or equivalent.</li> <li>MCM/SNS plans or annexes; distribution operations manuals; EOPs or annexes; or facility plans, security procedures, or equivalent.</li> </ul>	At a minimum, review annually and update as necessary; validate at least every three years.

Element	Purpose	Significance
CAP9.5a-c Allocation and distribution plans address  a. Chain of custody,  b. Delivery locations, and  c. Allocation of limited materiel.	Review the process and elements of allocation and distribution of materiel and assets.  Function 3: Distribute medical materiel.  P1: (Priority) Procedures in place to apportion and transport medical materiel, which may include delivery locations and routes and respective roles and responsibilities of public health agencies, transportation partners, and other relevant entities.	Specific accounting for all MCMs is critical during an incident. Allocation and distribution of medical materiel to receiving sites require specific procedures to properly apportion and maintain materiel integrity.
Reviewer Guidance	Documentation	Submission Frequency
CAP9.5a Evidence must document the process for chain of custody and how it is maintained throughout the distribution and dispensing/administration cycle.  CAP9.5b Evidence must document the locations of all open and closed PODs, hospitals, and as applicable, RDS/LDS sites.  CAP9.5c Evidence must describe the process for allocating and targeting appropriate subpopulations when MCMs are limited. Evidence must also specifically describe the process for vaccinating critical workforce groups in accordance with CDC guidance for a pandemic scenario.	<ul> <li>Examples of Acceptable Evidence</li> <li>Allocation templates or equivalent.</li> <li>Chain of custody forms or plans or equivalent.</li> <li>MCM/SNS plans or annexes; mass vaccination plans or annexes; influenza plans or annexes; EOPs; distribution plans or annexes; or inventory management manuals or equivalent.</li> </ul>	At a minimum, review annually and update as necessary; validate at least every three years.

Element	Purpose		Significance
CAP9.6a-c RSS procedures for cold chain management include  a. Transportation requirements,  b. Storage requirements, and c. Backup storage.	Review and ensure MCM cold chain management procedures are maintained during receipt, staging, and storage.  Function 1: Procedures in place to dispense/administer MCMs to public health responders and critical workforce either pre-incident or during the early stages of an incident.  P5 (priority): Primary and backup distribution sites capable of receiving, staging, storing, and distributing medical materiel, regardless of the originating supply source.  P6: A transportation strategy that may include cold chain management and other environmental control management requirements, such as humidity requirements; and ability of vendor/s to meet storage and handling requirements, such as cold chain management.  Function 2: Acquire medical material from national stockpiles or other supply sources.  P2 (priority): Procedures in place to receive, stage, and store medical material. Procedures may include maintenance of cold chain integrity according to storage and handling guidelines.		Jurisdictions must plan for receiving, staging, and storing products requiring cold chain management. Maintenance of cold chain integrity according to storage and handling guidelines assures MCM efficacy.
	Reviewer Guidance	Documentation	Submission Frequency
can maintain proper cold chain r	ument that transport resources, both primary and backup, nanagement in accordance with <u>CDC vaccine storage and scine Storage and Handling Toolkit, section 6</u> . Vaccines	Examples of Acceptable Evidence     MCM/SNS plans or annexes; EOPs;	At a minimum, review annually and update as necessary; validate at least every three

must be stored properly from the time they are manufactured until they are administered. Cold chain begins with the cold storage unit at the manufacturing plant, extends to the transport and delivery of the vaccine and correct storage at the provider facility, and ends with administration of the vaccine to the patient. Cold chain evidence must describe the process necessary to monitor and maintain appropriate temperature controls throughout the transportation process.

**CAP9.6b-c** Jurisdictions must follow CDC vaccine storage and handling guidelines and checklist. See also Vaccine Storage and Handling Toolkit. Evidence must document how the jurisdiction will store, handle, and equip RSS sites that require MCM cold chain management in accordance with federal guidelines. Plans must also specifically address procedures beyond storage in the supplied shipping containers to address situations when the inventory cannot be distributed within the timeframe for which shipping containers can sustain the required storage temperature. Cold chain management procedures must include backup storage options, should primary facilities experience failures, and processes that comply with all regulatory guidance if primary plans or equipment are unavailable or fail.

distribution plans or annexes; or inventory management manuals, cold chain management plans, or equivalent.

years.

Element	Purpose	Significance
CAP9.7a-b Recovery and demobilization elements include  a. Recovery of durable medical equipment and  b. Recovery of materiel.	Review recovery and demobilization procedures of equipment and materiel.  Function 5: Recover medical materiel and demobilize distribution operations.  P1: (Priority) Procedures in place to demobilize operations, including the release of personnel, closure of distribution sites, recovery of unused medical materiel, and disposal of biomedical waste, according to laws and regulations and in coordination with the health care system and the jurisdictional emergency management agency, as required.	Recovery of durable medical equipment and other reusable materiel occurs during the demobilization/recovery phase. Recovery and demobilization of distribution operations must be based on the characteristics of the incident and in accordance with jurisdictional polices and federal regulations. Plans for disbandment activities should be coordinated with relevant partners well before entering the recovery phase of the response.
Reviewer Guidance	Documentation	Submission Frequency
<b>CAP9.7a-b</b> Evidence for the recovery of applicable durable medical equipment and materiel must identify responsible personnel, describe the process, and outline assets needed, such as like vehicles, for recovery of durable medical equipment and MCMs. Evidence must also document where reusable durable medical equipment and remaining MCMs will properly be stored, for example, the primary RSS facility.	<ul> <li>Examples of Acceptable Evidence</li> <li>MCM/SNS plans or annexes; EOPs; distribution plans or annexes; or inventory management manuals or equivalent.</li> </ul>	At a minimum, review annually and update as necessary; validate at least every three years.

## **Capability 10: Medical Surge**

Public Health Emergency Preparedness and Response Capabilities: National Standards for State, Local, Tribal, and Territorial Public Health

#### **Definition**

Medical surge is the ability to provide adequate medical evaluation and care during events that exceed the limits of the normal medical infrastructure of an affected community. It encompasses the ability of the health care system to endure a hazard impact, maintain or rapidly recover operations that were compromised, and support the delivery of medical care and associated public health services, including disease surveillance, epidemiological inquiry, laboratory diagnostic services, and environmental health assessments.

Element	Purpose	Significance
CAP10.1a-b Public health medical surge plans during an incident include  a. Triggers for additional public health support of health care and  b. Provision for staff to support clinical/medical operations (select lead, support, or no role).	Review plans for supporting medical surge during an incident that exceeds the limits of routine medical infrastructure and health care systems.  Capability 10, Function 1: Assess the nature and scope of the incident.  Task 1: Define the role of the public health agency in medical surge.  Task 2: Evaluate the structural needs of the jurisdictional incident management system.  P1: (Priority) Personnel trained and assigned to fill public health incident management roles, as applicable, to a medical surge response to include EOC staffing.  Function 2: Support activation of medical surge.  Task 1: Mobilize medical surge personnel. Support mobilization of incident-specific medical and mental/behavioral treatment personnel, public health personnel, and support personnel.  Task 3: Support additional health care services. Assist with the surge of the health care system through coordination with HCCs, including hospitals and other clinical entities.	Public health must coordinate with ESF-8 partners to determine incident needs around access to medical resources. Public health support for clinicians or other medical surge resources varies across jurisdictions during an emergency that exceeds typical capacity. In some instances, public health might augment services to support emergency response.
	<ul> <li>P1: (Priority) Procedures in place that indicate how the jurisdictional public health agency will access volunteer resources through Emergency System for Advance Registration of Volunteer Health Professionals (ESAR-VHP), MRC health professional volunteer entities, such as the National Voluntary Organizations Active in Disasters (NVOAD), and other personnel resources.</li> <li>Function 3: Support jurisdictional medical surge operations.</li> <li>Task 2: Coordinate with partners to provide required resources.</li> <li>P4: (Priority) Public health and health care system coordination procedures that account for public health and medical materiel management, inventory assessments, and personnel and equipment resource requests from jurisdictional and other ESF #8 partners as the incident evolves.</li> </ul>	

Reviewer Guidance	Documentation	Submission Frequency
<b>CAP10.1a</b> Evidence must document what triggers public health support for incidents causing a surge beyond routine medical system capacity. Plans must address how the initial needs and availability of resources, including personnel and facilities, will be ascertained and shared with health care organizations or coalitions.	<ul> <li>ESF-8 hazards plans/annexes; mass fatality plans/annexes; EOPs; COOP plans or annexes; pandemic influenza plans; catastrophic incident plans or annexes; or MOUs/MOAs, informal agreements with lead agencies, or comparable documents.</li> </ul>	At a minimum, review annually and update as necessary; validate at least every three years.
<b>CAP10.1b</b> Evidence must document the lead agency, public health or other, and substantiate public health understanding of the roles and responsibilities for each sub-element.		
Evidence must document plans to mobilize staff to augment medical, mental/behavioral, public health, and support personnel given the incident-specific needs. Plans must also address staffing temporary treatment centers/shelters for people impacted by an incident. See also CAP15.		

Element	Purpose	Significance
CAP10.2 Plans for Crisis Standards of Care (CSC).	CSC plans address health care operations when a pandemic or other large-scale incident overwhelms routine health care system operations.	CSC plans must be initiated when there is a substantial change or a catastrophic event that overwhelms routine health care operations.
	Function 2: Support activation of medical surge.	
	<b>Task 2:</b> Activate alternate care facilities. Assist health care organizations and health care coalitions with monitoring and activating alternate care facilities, as requested.	
	<b>P13:</b> Legal and regulatory mechanisms to support surge activities at the jurisdictional level and identification and engagement of the health care workforce to execute the mechanisms.	

Reviewer Guidance	Documentation	Submission Frequency
CAP10.2 Because of the unpredictability and sudden onset of a catastrophic incident, it is much more difficult to develop specific CSC plans, but plans must be in place for when the severity of incident impacts the health care system.  Evidence for CSC must clearly document triggers for assessment of the health care infrastructure. Plans must also describe how triggers lead to alerting stakeholders about enacting CSC and moving from conventional to emergency care; likewise, CSC plans must address when jurisdictions can retract CSC and resume routine health care system operations.	<ul> <li>Examples of Acceptable Evidence</li> <li>CSC CONOPS plans.</li> <li>CSC plans.</li> </ul>	At a minimum, review annually and update as necessary; validate at least every three years.

Element	Purpose	Significance
<b>CAP10.3a-f</b> Procedures in place for information exchange between public health and health care sectors regarding	Address the health department's plans for coordination, collaboration, and integration of information with health care sectors to ensure situational awareness.	An effective plan for sharing essential elements of information (EEIs) increases situational awareness between health
a. Staffing status,	Function 2: Support activation of medical surge.	care partners/agencies and the public health systems. Plans that address timely
b. Alternative care sites,	P3: (Priority) Jurisdictional procedures in place to identify	coordination and exchange of EEIs between public health and health care stakeholders
c. Bed status,	critical information sharing requirements (situational awareness information) for partners and stakeholders.	during a public health emergency event will facilitate situational awareness to support
d. Critical service/infrastructure status,	Function 3: Support jurisdictional medical surge operations.	medical surge.
e. Essential medical supplies and services, and	Task 1: Maintain communications and continuity of services.	
f. Patient census.	<b>Task 2:</b> Coordinate with partners to provide required resources.	
	<b>P1: (Priority)</b> Procedures in place to collect, communicate, and share situational awareness information including number and types of patients seen by location, to partners and stakeholders, through jurisdictional emergency management procedures.	

Reviewer Guidance	Documentation	Submission Frequency
Evidence must document a process for a centralized source to exchange incident-specific, sensitive information, such as a health care information system (HIS), among health care and relevant stakeholders via a secured network.  CAP10.3a Evidence must document plans for exchanging EEI throughout the duration of a response for staffing including status about availability and shortages. See also CAP10.1b, regarding bidirectional feedback.	<ul> <li>ESF-8 hazards plans or annexes; operations response plans; COOP plans or annexes; pandemic influenza plans; catastrophic incident plans or annexes; or MOUs/MOAs, informal agreements with lead agencies, or comparable documents.</li> </ul>	At a minimum, review annually and update as necessary; validate at least every three years.
<b>CAP10.3b</b> Evidence must document plans for exchanging EEI about alternate care sites operational status, capacity, medical needs, and AFN services. See also CAP7.3.		
<b>CAP10.3c</b> Evidence must document plans for exchanging EEI throughout the duration of the response for hospital and skilled nursing facilities (SNF) bed capacity, status, and availability.		
<b>CAP10.3d</b> Evidence must document plans for exchanging EEI throughout the duration of the response for critical service and infrastructure status and capacity in health care systems; plans must address how information about general operations including utility services, food, and water supplies will be managed and exchanged.		
<b>CAP10.3e</b> Evidence must document plans for exchanging EEI throughout the duration of the response for essential medical supplies including supply chain integrity, security and movement, and services.		
<b>CAP10.3f</b> Evidence must document plans for exchanging EEI throughout the duration of the response for patient census including key demographics, tracking, transfers, and evacuations.		

Element	Purpose	Significance
CAP10.4 Plans describe family reunification for displaced persons.	Address the role of public health to coordinate or support family reunification.  Function 3: Support jurisdictional medical surge operations.  Task 1: Maintain communications and continuity of services.  Task 2: Coordinate with partners to provide required resources.  Task 3: Track patients impacted by the incident. Coordinate with jurisdictional partners and stakeholders to facilitate patient tracking during the incident response and recovery.  P3: (Priority) Procedures in place to support or implement family reunification.	After a catastrophic event, most people immediately check on the well-being of family and friends. Managing the movement of displace persons is an essential function for emergency management. Public health can amplify the need to assure displace persons requiring medical attention are appropriately monitored and families properly informed about the movement and location of their loved ones.
Reviewer Guidance	Documentation	Submission Frequency
CAP10.4 Evidence must document the lead agency, public health or not, and substantiate public health preparedness program's understanding of the roles and responsibilities for family reunification.  Evidence must also describe the process for tracking, managing, and informing families about displaced persons throughout the duration of the incident, whether or not public health is lead.	<ul> <li>Examples of Acceptable Evidence</li> <li>Evidence is required for all sub-elements, regardless of public health's role, to assure public health preparedness programs understand how the jurisdiction structure supports these elements.</li> <li>ESF-8 hazard plans or annexes; family reunification plans or annexes; emergency response plans; COOP plans or annexes; pandemic influenza plans; catastrophic incident plans or annexes; or MOUs/MOAs, informal agreements with lead agencies, or comparable documents.</li> <li>Established electronic databases.</li> <li>Pre-identified family reunification center or equivalent facilities; prepared emergency information for rapid dissemination to families, or readiness and emergency management for schools (REMS) documentation or practice drills.</li> </ul>	At a minimum, review annually and update as necessary; validate at least every three years.

### **Capability 11: Nonpharmaceutical Interventions**

Public Health Emergency Preparedness and Response Capabilities: National Standards for State, Local, Tribal, and Territorial Public Health

#### **Definition**

Nonpharmaceutical interventions (NPI) are actions that people and communities can take to help slow the spread of illness or reduce the adverse impact of public health emergencies. This capability focuses on communities, community partners, and stakeholders recommending and implementing NPIs in response to the needs of an incident, event, or threat. NPIs include isolation and quarantine; restrictions on movement and travel advisories/warnings; social distancing; external decontamination; hygiene; and precautionary protective behaviors.

Element	Purpose	Significance
<ul> <li>CAP11.1a-d Plans for NPI include</li> <li>a. Regulatory/legal authorities,</li> <li>b. Triggers for activation,</li> <li>c. Threshold for deactivation, and</li> <li>d. Public education.</li> </ul>	Address process to develop and implement NPIs in the jurisdiction.  Capability 11, Function 1: Engage partners and identify factors that impact NPIs.  Task 1: Identify authorities, policies, and other factors that impact NPIs.  P1: (Priority) Documentation of applicable jurisdictional, legal, and regulatory authorities and policies for recommending and implementing NPIs in incident-specific situations.  P2: (Priority) Identification and documentation of local conditions or incident characteristics that are relevant to the NPI decision-making process.  Function 2: Determine NPIs.  Task 1: Engage SMEs to assess exposure or transmission.  P2: (Priority) Procedures in place to develop NPI recommendations specific to the incident and based on science, risks, resource availability, and legal authorities.  Function 3: Implement NPIs.  Task 7: Inform the public, responder agencies, and other partners or recommendations for NPIs.  P7: Templates and intervention-specific public education materials that are modifiable at the time of the incident.  Function 4: Monitor NPIs.  Task 1: Assess implementation and effectiveness NPIs.  Task 2: Provide updated information to partners related to the use of NPIs.  P1: (Priority) Procedures in place, developed in consultation with appropriate public health officials, to monitor the effectiveness of NPIs based on surveillance data and other information.	NPI actions can help slow the spread of illness and are also referred to as community mitigation strategies. An effective NPI strategy must identify authorities, policies, and other community factors that might impact the effectives of an NPI.

Reviewer Guidance	Documentation	Submission Frequency
CAP11.1a-d Evidence must document plans for recommending NPIs. Plans must describe the legal or regulatory authority in the jurisdiction to implement NPIs and any potential legal barriers to NPI implementation. Limitations if applicable of the legal authority must be described and specify at which jurisdictional hierarchy it applies, local, county, or state. Evidence must also describe triggers to initiate NPI decisions and who must be involved such as agencies or relevant SMEs. Plans must also document how once implemented NPIs are monitored, modified, communicated, and rescinded. Plans must document how the impacted community will be continuously informed and educated. See also PPS; CAP4.3a-b.	<ul> <li>ESF-8 hazard plans or annexes; emergency response plans; COOP plans or annexes; pandemic influenza plans; catastrophic incident plans annexes; or MOUs/MOAs, informal agreements with jurisdictional partners, or comparable documents.</li> </ul>	At a minimum, review annually and update as necessary; validate at least every three years.

Element		Purpose	Significance
<b>CAP11.2</b> Plans for NPI document partner roles and responsibilities (select lead, support, or no role).	Review plans to assess the health department roles and responsibilities and coordination with jurisdictional partners and stakeholders to implement and, if necessary, enforce the NPI recommendations.  Function 1: Engage partners and identify factors that impact NPIs.  Task 2: Determine jurisdictional roles and responsibilities related to NPIs.		Early NPI implementation may help slow the acceleration of cases in the jurisdiction. Roles and responsibilities for health department staff should be delineated to support necessary implementation actions.
Reviewer Guidance		Documentation	Submission Frequency
<b>CAP11.2</b> Evidence must document public roles in relation to partners and substantic health understanding of the roles and res of partners when making recommendatic community mitigation interventions. Plan document how partners will be leveraged notification and education process.	ate public ponsibilities ons about os must also	<ul> <li>ESF-8 hazard plans or annexes; emergency response plans; COOP plans or annexes; pandemic influenza plan; catastrophic incident plan/annex; or MOUs/MOAs, informal agreements with jurisdictional partners, or comparable documents.</li> </ul>	At a minimum, review annually and update as necessary; validate at least every three years.

### **Capability 12: Public Health Laboratory Testing**

Public Health Emergency Preparedness and Response Capabilities: National Standards for State, Local, Tribal, and Territorial Public Health

#### **Definition**

Public health laboratory testing is the ability to implement and perform methods to detect, characterize, and confirm public health threats. It also includes the ability to report timely data, provide investigative support, and use partnerships to address actual or potential exposure to threat agents in multiple matrices, including clinical specimens and food, water, and other environmental samples. This capability supports passive and active surveillance when preparing for, responding to, and recovering from public health threats and emergencies.

PHEP funding supports Laboratory Response Network (LRN) for Biological Threats Preparedness (LRN-B) and LRN for Chemical Threats Preparedness (LRN-C) laboratories within the national network. CDC will evaluate PHEP jurisdictions with laboratory responsibilities on select requirements in Capability 12: Public Health Laboratory Testing. Those jurisdictions include all 50 states, Los Angeles County, New York City, and Washington, D.C.

To the extent possible, planning data includes the latest relevant survey data received from the Association of Public Health Laboratories (APHL) annual assessment of state and large local public health laboratory preparedness and APHL's public health laboratory database for equipment and test result details. Proficiency testing data includes the most recent PHEP-funded proficiency data received from LRN-B and LRN-C. Jurisdictions without preloaded data, must address the measures and upload evidence that demonstrates planning and operational proficiency; information will not display for jurisdictions that did not submit APHL survey responses. Local reviews are designated at the discretion of the state. Local ORR measures for laboratory testing capability align with PPHR review for laboratory capability. See JSS requirements.

Element	Purpose	Significance
cap12.1 Public health laboratory has implemented a laboratory information management system (LIMS) to receive and report laboratory information electronically (e.g., electronic test orders and reports with hospitals and clinical laboratories, surveillance data from public health laboratory to epidemiologist; answer choices: yes, bidirectional capability to receive and report; receive only; report only; no, electronic messaging capability.)  CAP12.1L (local planning jurisdictions) The plan contains evidence of the database and protocol for management and flow of laboratory data and sample testing information.	Review laboratory function for routine, emerging, and novel threat detection and data sharing procedures.  Capability 12, Function 1: Conduct laboratory testing and report results.  Task 2: Conduct specimen sample testing.  E/T2: (Priority) Laboratory equipment and instruments serviced, inspected, and certified.  Task 4: Maintain plans for surge and continuity of operations.  P9: (Priority) Procedures in place for a laboratory COOP plan to ensure the ability to conduct ongoing testing on routine and emerging public health threats.  E/T5: (Priority) LIMS is routinely updated and maintained to send testing data to CDC according to CDC-defined standards.	Sharing information with appropriate partners when a novel or emerging threat is identified can expedite any necessary action. A LIMS helps establish standards for rapidly exchanging information in a secure manner. Integrating software, which LRN laboratories use to store internal records, with an automated messaging service that can send critical results directly to CDC and other relevant partners increases access to timely, relevant information.

Element	Purpose	Significance
	<ul> <li>Function 2: Enhance laboratory communications and coordination.</li> <li>Task 1: Ensure effective information exchange.</li> <li>Task 2: Coordinate with preparedness partners to support public health investigations.</li> <li>Task 3: Provide investigative consultation and technical assistance.</li> <li>P1: (Priority) Procedures in place to facilitate cooperation, coordination, and information sharing with and among stakeholders.</li> <li>P2: (Priority) Procedures or guidelines in place to coordinate with relevant stakeholders in specific incidents.</li> </ul>	
Reviewer Guidance	Documentation	Submission Frequency
CAP12.1 Review information for accuracy and completeness. Supplemental evidence is only required for jurisdictions that did not complete the APHL survey data. Review data entry and supporting evidence, if required. If LIMS does not support bidirectional communication, consider this an area to address in action plans.  CAP12.1L (local planning jurisdictions) Evidence must describe how rapid exchange of secure information is addressed. If the evidence does not support bidirectional communication, consider this an area to address in action plans.	APHL all-hazards laboratory preparedness survey results are imported for review; no additional data entry or supplemental evidence is required if data fields are filled in. If data is not shown, complete the relevant questions and submit supporting evidence.  Local planning jurisdictions: Provide evidence for the secure exchange of information between the local health department and the laboratory for specimen identification and shipment.  Examples of Acceptable Evidence  Applicable certifications, licensures, or confidentiality protocols.  Dedicated IT support personnel or contractual agreements with vendors.  ESF-8 hazard plans or annexes; laboratory plans or annexes; emergency response plans; COOP plans or annexes; pandemic influenza plans; catastrophic incident plans or annexes; or MOUs/MOAs, informal agreements with lead agencies, or comparable documents.  Laboratory protocols, system procedures, or timelines.  SOPs, written agreements, or communication plans.	States: Data is uploaded from APHL survey annually. Verify data with laboratorians, if necessary.  Local jurisdictions: At a minimum, review annually and update as necessary; validate at least every three years.

Element	Purpose	Significance
<b>CAP12.2a-c</b> Staff has received training on the following topics.	Review protocols for handling, packaging, shipping, transport, and other aspects of chain of custody.	Shipping and handling samples in accordance with IATA, and DOT standards is critical for rapid,
<ul> <li>a. BSL-2 standard and special practices (fundamentals of biological materials safety practices, excluding bloodborne pathogen training; yes, no, additional training is needed).</li> <li>b. Certification in packaging and shipping of Division 6.2 infectious substances (including Category A; yes, no, additional training is needed).</li> <li>c. BSL-3 standard and special practices (yes, no, additional training is needed).</li> <li>CAP12.2aL-cL (local planning jurisdictions)</li> <li>aL. The plan describes current packaging and shipping regulations on transporting infectious and potentially hazardous substances to labs that can test for biological/chemical/radiological agents</li> <li>bL. The plan describes the process for transporting specimens/samples to a confirmatory reference lab at any time</li> <li>cL. The plan describes the process of contacting the proper laboratory with information on what</li> </ul>	Function 3: Support training and outreach.  Task 1: Facilitate access to training for handling, packaging, and shipping samples.  Task 2: Maintain chain of custody procedures.  P1: (Priority) Procedures in place for sample collection, triage, labeling, packaging, shipping, transport, handling, storage, and disposal. Sample collection procedures should include 24/7 contact information and submission criteria in accordance with applicable requirements, such as requirements from the International Air Transport Association (IATA), U.S Department of Transportation (DOT), and Federal Select Agent Program.  S/T3: Biological, chemical threat laboratory personnel trained annually on chain of custody procedures. Documentation should include training date(s) and manner of delivery, such as formal training or "train the trainer."	with IAIA, and DOI standards is critical for rapid, safe transport and receipt during public health emergencies.

Reviewer Guidance	Documentation	Submission Frequency
CAP12.2a-c Review information for accuracy and completeness. Supplemental evidence is only required for jurisdictions that did not complete the APHL survey data. Evidence must describe adequate training for specimen packaging and shipping. If training is lacking, consider this an area to address in action plans.	APHL all-hazards laboratory preparedness survey results are imported for review; no additional data entry or supplemental evidence is required if data fields are filled in. If data is not shown, complete the relevant questions and submit supporting evidence.  Local planning jurisdictions Provide evidence of packaging and shipping capability. Use of another agency, area laboratory, or shipping agent is acceptable for local jurisdictions. For CAP12.2bL, evidence must indicate that packaging and shipping capability is available 24/7.	States: Data is uploaded from APHL survey annually. Verify data with laboratorians, if necessary.  Local jurisdictions: At a minimum, review annually and update as necessary; validate at least every three years.
CAP12.2aL-bL (local planning jurisdictions) Evidence must describe adequate plans for specimen packaging shipping, and transport. Transportation resources must be accessible 24/7. Consider this an area to address in action plans if plans lack detail.  CAP12.cL (local planning jurisdictions) Evidence must describe how rapid exchange of secure information is addressed.	<ul> <li>Examples of Acceptable Evidence</li> <li>Applicable certifications, licensures, or confidentiality protocols.</li> <li>Chain of custody plans.</li> <li>ESF-8 hazard plans or annexes; laboratory plans or annexes; operations response plans; COOP plans or annex; pandemic influenza plans; catastrophic incident plans or annexes; or MOUs/MOAs, informal agreements with lead agencies, or comparable documents.</li> <li>Protocols in place for packaging and shipping consistent with DOT and/or IATA Division 6.2 guidance.*</li> <li>SOPs, written agreements, or communication plans.</li> <li>Staff training on protocols by participant must comply with current DOT and</li> </ul>	
If the evidence does not support bidirectional communication, consider this an area to address in action plans.	<ul> <li>Stant training of protocols by participant must comply with current bor and IATA regulations and guidelines</li> <li>Valid Division 6.2 infectious substance shipping certifications for staff responsible for packaging and shipping for the laboratory. Under the Code of Federal Regulations (CFR), Division 6.2 is infectious substance, which means a material known or reasonably expected to contain a pathogen.</li> </ul>	

Element	Purpose	Significance
CAP12.3 Laboratory has a	Review protocols for handling, packaging, shipping, transport, and other aspects of chain of custody.	
biosafety officer (yes, full time; yes, part time; no, explain why	Function 3: Support training and outreach.	
there is no staff).	<b>Resource Element P4:</b> A designated biological safety officer or official (BSO) for technical support and guidance regarding internal laboratory activities and technical assistance to strengthen biosafety in sentinel clinical laboratories.	
	Resource Element S/T5: Laboratory adherence to appropriate regulatory requirements.	
	Task 1: Facilitate access to training for handling, packaging, and shipping samples.	
	Task 2: Maintain chain of custody procedures.	
Reviewer Guidance	Documentation	Submission Frequency
CAP12.3 Review information for accuracy and completeness. Supplemental evidence is only required for jurisdictions that did not complete the APHL survey data. Evidence must document the laboratory has a biosafety officer. If there are concerns with providing a BSO, consider this an area to address in action plans.	APHL all-hazards laboratory preparedness survey results are imported for review; no additional data entry or supplemental evidence is required if data fields are filled in. If data is not shown, complete the relevant questions and submit supporting evidence.  Examples of Acceptable Evidence  Applicable certifications, licensures, or confidentiality protocols.  Chain of custody plans.  ESF-8 hazard plans or annexes; laboratory plans or annexes; emergency response plans; COOP plans or annexes; pandemic influenza plans; catastrophic incident plans or annexes; or MOUs/MOAs, informal agreements with lead agencies, or comparable documents.  Job descriptions or job action sheets.  Protocols in place for packaging and shipping consistent with DOT and/or IATA guidance.  SOPs, written agreements, or communication plans.  Staff training on protocols by participant must comply with current DOT and IATA regulations and guidelines.  Valid Division 6.2 infectious substance shipping certifications for staff responsible for packaging and shipping for the laboratory.  Under CFR, Division 6.2 is an infectious substance, which means a material known or reasonably expected to contain a pathogen.	States: Data is uploaded from APHL survey annually. Verify data with laboratorians, if necessary.  Local jurisdictions: At a minimum, review annually and update as necessary; validate at least every three years.

### Capability 13: Public Health Surveillance and Epidemiological Investigation

Public Health Emergency Preparedness and Response Capabilities: National Standards for State, Local, Tribal, and Territorial Public Health

#### **Definition**

Public health surveillance and epidemiological investigation is the ability to create, maintain, support, and strengthen routine surveillance and detection systems and epidemiological investigation processes. It also includes the ability to expand these systems and processes in response to incidents of public health significance.

NOTE. Jurisdictions with current PHAB accreditation can receive full credit for Capability 13, Public Health Surveillance and Epidemiological Investigation ORR elements. See JSS2.a-b.

Element	Purpose	Significance
<b>CAP13.1a-d</b> Public health surveillance and epidemiological plans address	Review the process for collecting and managing data for public health surveillance.	Public health surveillance acts as an early warning system to detect potential public
a. Legal authority,	<b>Capability 13, Function 1:</b> Conduct or support public health surveillance.	health emergencies. Continuous and systematic collection, analysis, and interpretation of health-related data is the cornerstone for public health practice.
<ul><li>b. Protocols,</li><li>c. Analyses and reports, and</li><li>d. Emergency coverage.</li></ul>	<b>P1: (Priority)</b> Legal and procedural frameworks for jurisdiction personnel involved in surveillance and epidemiology to support mandated and voluntary information exchange with partners and stakeholders	
	<b>P2:</b> Procedures in place to gather and analyze data on a broad range of health indicators.	
	<b>P4: (Priority)</b> Procedures in place for the jurisdictional public health agency to access, collect, analyze, interpret, and respond to reports of potential public health threats or incidents.	
	<b>S/T1:</b> Public health personnel who participate in data collection, analysis, and reporting to support surveillance investigations are trained.	
	<b>Task 2:</b> Conduct or support routine and incident-specific surveillance.	
	<b>Function 2:</b> Conduct public health and epidemiological investigations.	
	<b>P2:</b> Procedures in place to support jurisdictional methods for conducting investigations of public health, environmental, and occupational threats, incidents, and hazards.	

Reviewer Guidance	Documentation	Submission Frequency
CAP13.1a-d Evidence must document the public health department's authority to conduct surveillance and epidemiological investigations. Routine public health surveillance must be established to monitor nationally reportable infectious diseases, syndromic surveillance, and noninfectious diseases.  Evidence must demonstrate a process for routine analysis of surveillance data to rapidly identify threats or incidents of public health significance. Documentation must describe methods to routinely assess deviations from expected disease trends and evidence of protocols to initiate epidemiological investigations when thresholds are exceeded.  Evidence must also describe procedures for conducting investigations of suspected or identified outbreaks related to public health disease surveillance, threats, or exposures. Plans must address how staff is scaled for incident-monitoring and potential epidemiological investigations, including coverage outside of routine business hours.	<ul> <li>ESF-8 hazard plans or annexes; mass fatality plans or annexes; emergency response plans; COOP plans or annexes; pandemic influenza plans; catastrophic incident plans or annexes; or MOUs/MOAs, informal agreements with lead agencies or comparable documents.</li> <li>Process(es) and protocol(s) that include how data are collected such as emails, web reports, and electronic data transfer.</li> <li>SOPs, written agreements, or communication plans.</li> <li>Surveillance reports.</li> </ul>	At a minimum, review annually and update as necessary; validate at least every three years.

Element	Purpose	Significance
CAP13.2 Surveillance partners are routinely verified.	Assess partnerships for public health surveillance and reportable diseases reporting.  Function 1: Conduct or support public health surveillance.  P5: (Priority) Regularly updated and verified list(s) of identified stakeholders who will share, receive, and distribute surveillance reports.  Task 1: Engage stakeholders to support public health surveillance and investigation. Coordinate activities with jurisdictional laboratories, partners, and stakeholders who can provide public health-related surveillance data to support routine and emergency responses requiring surveillance and epidemiological investigation.	Surveillance systems can be used to signal a public health alert based on underlying protocols. However, people are necessary to create, maintain, and react to indications that require further epidemiological investigation. Maintaining accurate lists of stakeholders who both support surveillance efforts and contribute to epidemiological investigations encourages ongoing engagement.
Reviewer Guidance	Documentation	Submission Frequency
CAP13.2 Evidence must document a process for maintaining key surveillance partners at federal, state, and local levels such as epidemiologists, environmentalists, laboratorians, and clinicians. Evidence must also describe how stakeholders are routinely engaged for surveillance and epidemiological investigations when indicated.	<ul> <li>Examples of Acceptable Evidence</li> <li>Contact list of active surveillance partners who contribute data or receive reports.</li> <li>ESF-8 hazard plans or annexes; mass fatality plans or annexes; emergency response plans; COOP plans or annexes; pandemic influenza plans; catastrophic incident plans or annexes; or MOUs/MOAs, informal agreements, or comparable documents that show evidence of established partnerships for disease investigation.</li> <li>SOPs and written agreements to authorize joint investigations and information exchange.</li> </ul>	At a minimum, review annually and update as necessary; validate at least every three years.

Element	Purpose	Significance
CAP13.3a-b Procedures for confidential, sensitive, and restricted data including  a. Secure storage and  b. Secure sharing.	Review process for data confidentiality.  Function 2: Conduct public health and epidemiological investigations.  Task 3: Share public health and epidemiological investigation findings.  P3: Procedures in place to establish partnerships, conduct investigations, and share information with other governmental agencies, partners, and organizations.  P4: Written agreements, such as contracts or MOUs, to authorize joint investigations and information exchange.  E/T2: Information systems to aid in the development of public health investigation reports using available and relevant information.	The Security Rule is a federal law that requires appropriate administrative, physical, and technical safeguards to ensure the confidentiality, integrity, and security of electronic protected health information.
Reviewer Guidance	Documentation	Submission Frequency
<b>CAP13.3a-b</b> Evidence must satisfy standards for data security compliance and prevent unauthorized disclosure of confidential, sensitive, or restricted information. Evidence must describe relevant data regulations and requirements for secure storage and exchange including relevant format, structure, and interoperability requirements.	<ul> <li>Examples of Acceptable Evidence</li> <li>Data use and release parameters or data storage plans.</li> <li>ESF-8 hazard plans or annexes; mass fatality plans or a annexes; emergency response plans; COOP plans or annexes; pandemic influenza plans; catastrophic incident plans or annexes; or MOUs/MOAs, informal agreements with lead agencies, or comparable documents.</li> <li>SOPs or written agreements to authorize joint investigations and information exchange.</li> </ul>	At a minimum, review annually and update as necessary; validate at least every three years.

Element	Purpose	Significance
CAP13.4 Plans to initiate and track mitigation actions.	Review procedures for mitigation to reduce morbidity from outbreaks.  Function 3: Recommend, monitor, and analyze mitigation actions.  Task 1: Identify public health guidance and recommendations.  Task 3: Monitor and assess public health interventions.  P1: (Priority) Procedures in place, developed in consultation with appropriate public health officials to initiate and sustain surveillance, exposure containment, control, and mitigation actions.	Public health departments must readily act to initiate and sustain surveillance actions to mitigate hazards and outbreaks that have negative consequence for the community.
Reviewer Guidance	Documentation	Submission Frequency
CAP13.4 Evidence for mitigation decisions must describe how jurisdictions use surveillance and epidemiological investigations are used to track mitigation actions, monitor performance, and revise mitigation strategies to optimize containment or mitigate morbidity and mortality. Evidence must also specify any legal authorities or statutory regulations for mitigation requiring contact tracing, quarantine, and isolation. See also CAP11.1a-d and CAP13.1a.	<ul> <li>Examples of Acceptable Evidence</li> <li>AARs from prior incidents.</li> <li>Documents outlining legal authorities for mitigation actions such as school closure, quarantine, isolation, allocation of MCMs, or regulation of environmental exposures.</li> <li>ESF-8 hazard plans or annexes; mass fatality plans or annexes; emergency response plans; COOP plans or annexes; pandemic influenza plans; catastrophic incident plans or annexes; or MOUs/MOAs, informal agreements with lead agencies, or comparable documents.</li> <li>Improvement plans.</li> </ul>	At a minimum, review annually and update as necessary; validate at least every three years.

Element	Purpose	Significance
CAP13.5a-b Quality improvement for  a. Routine public health surveillance systems and b. Public health investigations.	Assess quality improvement plans for maintaining surveillance systems.  Function 4: Improve public health surveillance and epidemiological investigation systems.  Task 1: Evaluate effectiveness of public health surveillance and epidemiological investigation processes and systems.  Task 2: Identify and prioritize corrective actions.  Task 3: Establish an after-action process, share (AARs/IPs), and implement and monitor corrective actions.  P1: (Priority) Procedures in place to assess jurisdictional response effectiveness.  P2: (Priority) Procedures in place to communicate AAR/ IP findings to data submitters and other key partners and stakeholders.	Quality improvement (QI) is a systematic approach to analyze performance and inform decisions that improve outcomes. Surveillance and epidemiological QI efforts should lead to advances in surveillance system performance and epidemiological knowledge.
Reviewer Guidance	Documentation	Submission Frequency
The scope of public health investigations covers any epidemiological, environmental, chemical, radiological, or other investigation regarding a potential public health emergency.  CAP13.5a Evidence must describe improvements to protocols, systems, training, equipment, or adoption of new technology, standards, or best practices.  CAP13.5b Evidence must describe what triggers a QI review following epidemiological investigations for infectious disease outbreaks, public health hazards, natural disasters, and other threats. See WDT3.e.	<ul> <li>Examples of Acceptable Evidence</li> <li>AARs or corrective action plans.</li> <li>Publications based on responses that contribute to preparedness and response science.</li> <li>Reports or publications that critique the effectiveness of incident characterization.</li> <li>Updated epidemiology and surveillance plans, or annexes.</li> </ul>	At a minimum, review annually and update as necessary; validate at least every three years.

## **Capability 14: Responder Safety and Health**

Public Health Emergency Preparedness and Response Capabilities: National Standards for State, Local, Tribal, and Territorial Public Health

#### **Definition**

Responder safety and health is the ability to protect public health and other emergency responders during pre-deployment, deployment, and post-deployment.

Element	Purpose	Significance
<ul> <li>CAP14.1a-c Public health responder safety and health plans include</li> <li>a. Safety officer or equivalent roles and responsibilities,</li> <li>b. Potential hazards or risks responders might encounter during an incident, and</li> <li>c. Health and safety assessment for responders.</li> </ul>	Review health department's roles, responsibilities, and safety plans for agency responders for various types of hazards and risks.  Capability 14, Function 1: Identify responder safety and health risks.  Task 1: Identify and prioritize safety and health risks.  Task 2: Identify, prioritize, and recommend protection and control measures, medical services, and mental/behavioral health support services for responders.  Task 3: Develop or refine incident safety plan.  P2: (Priority) Defined public health agency roles and responsibilities for responder safety and health, such as conducting public health assessments, potable water inspections, field interviews, and points of dispensing staffing, related to identified jurisdictional risks established in conjunction with partner agencies.  S/T1: Public health personnel who fill the role of incident safety officer trained to perform core	A safe and healthy workforce is necessary for an effective, comprehensive response and recovery. Responder safety and health focuses on the ability to protect public health emergency response staff throughout the response cycle (pre-deployment, deployment and post-deployment).
	functions, such as coordination, communications, resource dispatch, and information collection, analysis, and dissemination.	

Reviewer Guidance	Documentation	Submission Frequency
cap14.1a Safety officer is part of the command staff in the ICS. Evidence must document that the safety officer's roles and responsibilities include oversight for pre-deployment health assessments that evaluate a responder's ability to safely perform the expected functions. Plans must also address how the safety officer will address potential hazards that responders may encounter, given the nature of an incident. See also CAP3.3l.  CAP14.1b Evidence must document how potential hazards and risks will be monitored throughout the duration of the response. Plans must address both potential acute and chronic health risks to responders given the nature of the most likely jurisdictional hazards. Reviewers should be familiar with the hazards in the jurisdiction to best assess responder safety plans.  CAP14.1c Evidence must document the plans for assessing and developing recommendations for responders' health and safety. Plans must describe how SMEs will be used to inform or provide consultation in situations where technical expertise is required.  Local planning jurisdictions might rely on state plans for relevant detail regarding responder safety and health, which is acceptable if the local jurisdiction demonstrates the state plans are integrated with local functions.	<ul> <li>Examples of Acceptable Evidence</li> <li>Contact list of SMEs (CAP14.1c).</li> <li>ESF-8 hazard plans or annexes; mass fatality plans or annexes; emergency response plans; volunteer health and safety plans or annexes; responder safety and health plans; catastrophic incident plans or annexes; or MOUs/MOAs, informal agreements with lead agencies, or comparable documents.</li> <li>Job descriptions, job action sheets, or other documents that identify roles and responsibilities of a safety officer as a key member of ICS or comparable emergency operations structure.</li> <li>Other documents such as recovery plans that outline requirements and duties; roles and responsibilities; and required qualifications or skillset for the safety officer.</li> </ul>	At a minimum, review annually and update as necessary; validate at least every three years.

Element	Purpose	Significance
CAP14.2a-b Plans for providing personal protective equipment (PPE) include  a. Appropriate scalability given the incident and b. Training in proper use.	Review plans to mitigate risks using PPE for responders during an emergency.  Function 1: Identify responder safety and health risks.  P5: (Priority) PPE recommendations for responders, including public health responders, developed in conjunction with partner agencies.  S/T2: Personnel trained to use various types of PPE and decontamination procedures when responding to chemical, biological, and radiological incidents.  S/T3: Personnel trained on jurisdictional systems for population monitoring to identify risks and recommendations for PPE training is recommended for various responder types.	PPE is a primary protection measure for responders. Depending on the type of public health emergency, it is necessary to protect all responders from physical, chemical, and biological hazards. Proper training on the use and disposal of PPE helps protect the safety and health of responders.
Reviewer Guidance	Documentation	Submission Frequency
CAP14.2a Evidence must document procedures for securing PPE for responders given the nature of the event.  CAP 14.2b Evidence must document plans for providing training for proper use, care, and disposal of PPE.	<ul> <li>ESF-8 hazard plans or annexes; mass fatality plans or annexes; emergency response plans; volunteer health and safety plans or annexes; responder safety and health plans; catastrophic incident plans or annexes; or MOUs/MOAs, informal agreements with lead agencies, or comparable documents.</li> <li>Health and safety plan.</li> <li>Hazard exposure risk assessment.</li> <li>Site safety and control plan (ICS 208 Hazardous Materials [HM]).</li> <li>Training materials used for PPE training.</li> </ul>	At a minimum, review annually and update as necessary; validate at least every three years.

Element	Purpose	Significance
cap14.3a-c Plans for predeployment assessment of public health responders include  a. Physical health screenings, b. Mental/behavioral health screenings, and c. Countermeasure considerations.	Assess pre-deployment screening and verification of responder health status, including physical and mental health.  Function 1: Identify responder safety and health risks.  Task 4: Support responder eligibility confirmation.  P4: Procedures in place to determine responder eligibility for deployment based on medical readiness, physical and mental/behavioral health screenings, background checks, and verification of credentials and certifications.  Function 2: Identify and support risk-specific responder safety and health training.  Task 1: Determine responder safety and health training needs.  P1: (Priority) Procedures in place to ensure the completion, verification, and documentation of responder safety and health training prior to and during an incident.  Function 3: Monitor responder safety and health during and after incident response.  Task 6: Provide mental/behavioral and medical support services.  P4: (Priority) Procedures in place for monitoring, exposure assessment, and sampling activities to assess levels of environmental exposure and effects on individual responders and procedures in place for surveillance activities.	Responders with specialized training to support emergencies are generally the first on the scene and last to leave. Addressing the mental, behavioral, and physical health and welfare of responders by assessing overall wellbeing prior to deployment is key to maintaining a ready responder force. Providing responders with appropriate countermeasures relative to the incident is equally important to support a successful responder cadre.

Reviewer Guidance	Documentation	Submission Frequency
<b>CAP14.3a-b</b> Evidence must document the criteria requiring pre-deployment assessments given the nature of the incident. Plans for physical and behavioral health screening must describe minimal standards for deployment and be conducted by staff with appropriate medical and behavioral education, licenses, and clearances.	Examples of Acceptable Evidence  Pandemic influenza plans (required for CAP14.3c).	At a minimum, review annually and update as necessary; validate at least every three years.
CAP14.3c Evidence must document plans to address countermeasure considerations relative to the response for responders. At minimum, plans must address how necessary prophylaxis and immunizations will be delivered for potential response roles.  Pandemic influenza plans must be reviewed and include a process for prioritization of critical workforce groups, in particular responders under the authority of public health, given a limited supply scenario in accordance with CDC's Allocating and Targeting Pandemic Influenza Vaccine Guidance. State plans must also document who will provide countermeasures to state assets, regardless of the entity responsible for administering.	<ul> <li>ESF-8 hazard plans or annexes; mass fatality plans or annexes; emergency response plans; volunteer health and safety plans annexes; responder safety and health plans; catastrophic incident plans or annexes; or MOUs/MOAs, informal agreements with lead agencies, or comparable documents,</li> <li>Safety and health inspection checklist or equivalent.</li> </ul>	

Element	Purpose	Significance
<ul> <li>CAP14.4a-c Scalable plans for public health responders (during and after response) include</li> <li>a. Just-in-time training,</li> <li>b. Injury and morbidity surveillance, and</li> <li>c. Post deployment monitoring.</li> </ul>	Assess the safety and health of responders during and after an incident including services to support potential training, medical, and mental/behavioral health needs.  Function 2: Identify and support risk-specific responder safety and health training.  Task 2: Support safety and health training initiatives.  Function 3: Monitor responder safety and health during and after incident response.  Tasks 1-3: Conduct responder safety and health monitoring and surveillance; document additional incident-specific safety and health risks; and update incident safety plan.	Having flexible and scalable plans to accurately address just-in-time training will be needed to effectively maintain the safety and health of responders during an event. Monitoring individual responders for potential adverse effects allows for proper medical support as necessary.
Reviewer Guidance	Documentation	Submission Frequency
CAP14.4a Even with proactive training plans for responders, often "just-in-time" training is necessary to address nuances specific to the incident. Plans must document how "just-in-time" training will be developed and implemented to address immediate needs and any changes to previously trained responder roles and duties.  CAP14.4b Evidence must address considerations for appropriate level of safety monitoring and health surveillance for responders based on identified risks, responder roles, and SME recommendations.  CAP14.4c Evidence must describe how responders will be monitored after demobilization and out-processing. Plans must specify how monitoring for any immediate or long-term adverse physical and mental/ behavioral health changes attributable to the response will be maintained following demobilization. See also CAP15.1h.	<ul> <li>Examples of Acceptable Evidence</li> <li>Emergency Responder Health Monitoring and Surveillance (ERHMS) system in place,</li> <li>ESF-8 hazard plans or annexes; mass fatality plans or annexes; emergency response plans; volunteer health and safety plans or annexes; responder safety and health plans; catastrophic incident plans or annexes; recovery plans; or MOUs/MOAs, informal agreements with lead agencies, or comparable documents,</li> <li>Job aids,</li> <li>Just-in-time training curriculum and materials,</li> <li>SME guidance,</li> <li>Training logs,</li> <li>Written agreements for provision of services,</li> </ul>	At a minimum, review annually and update as necessary; validate at least every three years.

## **Capability 15: Volunteer Management**

Public Health Emergency Preparedness and Response Capabilities: National Standards for State, Local, Tribal, and Territorial Public Health

#### **Definition**

Volunteer management is the ability to coordinate with emergency management and partner agencies to identify, recruit, register, verify, train, and engage volunteers and surge staff to support the jurisdictional public health agency's preparedness, response, and recovery activities during pre-deployment, deployment, and post deployment.

Element	Purpose	Significance
cap15.1a-i Volunteer management plans include:  a. Recruitment strategies, b. Screening and credential verification, c. Activation process, d. Role criteria and assignment process, e. Retention strategies, f. Training strategies, g. Safety and health monitoring and surveillance, h. Out-processing, and i. Post-deployment resources.	Review volunteer management plans in the context of response stages.  Capability 15, Function 1: Recruit, coordinate, and train volunteers.  Task 2: Recruit volunteers.  Task 3: Verify volunteer credentials.  Task 4: Support volunteer emergency response training.  P1: (Priority) Volunteers and other resources identified as necessary to respond to public health incidents or events based on jurisdictional risks.  P2: (Priority) Written agreements, such as contracts or MOUs, established with jurisdictional or regional volunteer sources to address potential public health responses.  P3: Verification of professional volunteer diplomas, licenses, certifications, credentials, and registrations in accordance with federal and state laws using the state's ESAR-VHP or other programs.  P4: Deployment eligibility for pre-identified volunteer responders based on medical, physical, and mental/behavioral health screenings and background checks.  S/T1: Documentation of completed training(s), as required by the jurisdiction, to prepare volunteers for their assigned responsibilities.  S/T2: Personnel trained in volunteer management.	During large-scale responses or extended public health emergencies, volunteers may be used to augment responder support. Proactive planning, networking, and tracking are necessary components of good volunteer management. An effective volunteer management plan should address potential bottlenecks, which may inhibit timely deployment and efficient use of volunteers during a response.

Element	Purpose	Significance
	Function 2: Notify, organize, assemble, and deploy volunteers.	
	Task 3: Notify registered volunteers of incident-specific assignment details.	
	Task 4: Request additional volunteers as needed.	
	<b>P1:</b> Procedures in place to coordinate with partners, inter- and intra-jurisdictional agencies, and other relevant organizations, contact registered volunteers, identify volunteers willing and able to respond; identify supporting resources needed for volunteers and share incident-specific assignment details.	
	Function 3: Conduct or support volunteer safety and health monitoring and surveillance.	
	Task 2: Conduct volunteer safety and health monitoring and surveillance.	
	<b>P3: (Priority)</b> Surveillance activities to assess trends in actions and practices that contribute to incident-related physical illness or injury and mental/behavioral trauma.	
	<b>P4:</b> Procedures in place to communicate the results of volunteer safety and health monitoring and surveillance to responders, the public, and the media (as applicable).	
	E/T1: Surveillance and monitoring systems or databases to track volunteer health and safety.	
	Function 4: Demobilize volunteers.	
	Task 1: Manage volunteer demobilization and out-processing.	
	Task 2: Provide post-incident support to volunteers.	
	Task 3: Conduct after-action reviews and develop AARs/IPs.	
	P1: (Priority) Procedures in place to ensure proper demobilization of volunteers after a response.	
	<b>P2:</b> Procedures in place to provide long-term support for volunteers and conduct periodic assessments of volunteer responder safety and health measures.	
	<b>E/T1:</b> Registry or database created in coordination with emergency management entities and used to document volunteer responders exposed to hazards or injured during an incident or response.	
	<b>E/T2:</b> Equipment and software to collect, analyze, and report volunteer responder safety and health data during and after an incident or response.	

Reviewer Guidance	Documentation	Submission Frequency
CAP15.1a-b Evidence must document the process to identify potential types and number of volunteers, including any surge needs, given the nature of incidents likely in the jurisdiction based on the current JRA. The process for requests must adhere to the relevant jurisdictional hierarchy and document coordination with existing volunteer programs and partner organizations about pre-incident recruitment strategies.  Evidence must address the criteria for volunteer eligibility screening including medical, physical, and emotional health assessment. Verification of professional volunteer diplomas, licenses, certifications, credentials, and registrations in accordance with federal and state laws must be documented to ensure issues of liability and scope of practice are addressed.  Evidence of recruitment and screening in collaboration with ESAR-VHP, MRC, NVOAD, American Red Cross, Radiation Response Volunteer Corps (RRVC), community emergency response teams (CERTs), and other jurisdictional nongovernmental or community service organizations is encouraged. Different jurisdictions may not recognize "volunteers" in a response. This definition is meant to provide broad interpretation of how volunteers are identified. In jurisdictions where volunteers are not defined or used because of legal or human resource restrictions, "responder" may be considered an equivalent term.  CAP15.1c Evidence must document that plans for activating volunteers include indicators, alerts, and notification requirements necessary to initiate volunteer use. See also CAP3.2b-c.  Triggers to initiate specific volunteer groups and related notification procedures must also be documented and address how rosters are managed to assure alerts are received by appropriate volunteers including ESAR-VHP, MRC, and CERTs. See also CAP15.2.  CAP15.1d-e Evidence must address roles, assignments, and retention strategies for volunteers. Plans must also describe necessary skills, knowledge, and credentials as applicable, for established volunteer roles and datess.	Volunteer management plans are usually addressed in either stand-alone volunteer management plans, MCM plans, or annexes using volunteers for PODs and RSS sites. A specific volunteer management plan might be redundant with elements addressed in MCM plans but can be more comprehensive.  Examples of Acceptable Evidence  • ESF-8 hazard plans or annexes; MCM plans or annexes; mergency response plans; volunteer health and safety plans or annexes; responder safety and health plans; or catastrophic incident plans or annexes;  • MOUs/MOAs or equivalent documents in place with partnerships and organizations.  • Plans with ESAR-VHP, MRC, and other pre-identified partner organizations such as American Red Cross.	At a minimum, review annually and update as necessary; validate at least every three years.

Element	Purpose	Significance
<b>CAP15.2a-d</b> Communication systems for volunteer notification include  a. Primary system,	Assess specific methods and systems used to notify volunteers and response staff.  Function 2: Notify, organize, assemble, and deploy volunteers.	Securing volunteer support is only meaningful when communication about needs are clear. Communication equipment, in conjunction with plans to contact
bi- bii. Last date primary notification system was updated or tested (whichever is more recent), bi. Test date 1 bii. Test date 2	<b>Task 3:</b> Notify registered volunteers of incident-specific assignment details. Notify pre-incident registered volunteers who are able and willing to respond and share assignment details using multiple modes of communication.	in conjunction with plans, to contact volunteers and supporting organizations is necessary to effectively notify and leverage volunteers during a response. Multiple communication methods, including a backup notification system, should be in place to assure communication continuity with volunteers.
c. Backup system, and di-dii. Last date backup notification system was updated or tested (whichever is more recent). di. Test date 1 dii. Test date 2	<b>E/T1:</b> Communication equipment for public health agency personnel to contact volunteer organizations.	

Reviewer Guidance	Documentation	Submission Frequency
<b>CAP15.2a-d</b> Evidence for volunteer notification must include a primary and backup system for communication. Evidence must also document system maintenance and include routine communication tests every six months for both the primary and backup systems to targeted volunteer groups.	Provide evidence that there are plans and procedures to use multiple methods and different types of communication systems to effectively notify volunteers during a response.  Examples of Acceptable Evidence  Detailed evidence of a notification system(s).  System operation plan with records of routine testing and maintenance (required every six months).	Update rosters and validate every six months.

## **Section 3: Operations**

### **Section Organization**

The ORR is organized into three sections: 1) descriptive and demographic, 2) planning, and 3) operations. Section 3 provides guidance about reporting and evaluating drills, exercises, incidents, and events and is organized as described below.

The grey tables provide information about the specific element, pertinent detail on what is required for data entry, and why it is important. The blue tables describe how the reviewer will evaluate the information and when updates are required (submission frequency). Whether responsible for data entry or review, jurisdictions should read both tables to fully understand the ORR guidelines.

Element	Data Entry Guidance	Significance
Standardized nomenclature is used to label each measure. Elements and sub-element are uniquely labeled using the three-letter acronym of the form.  For example, "OPS1.a" refers to operational submission, element 1, sub-element a.	Data entry guidance provides detail and clarifies expectations about what is measured.	The implication of the measure is described.
Reviewer Guidance	Documentation	Submission Frequency

Reviewer Guidance	Documentation	Submission Frequency
Reviewer guidance provides detail and clarifies expectations about content components the reviewer must identify to deem the information acceptable as sufficient evidence.	Documentation provides examples about the type of information recipients can submit as evidence to substantiate responses to elements. The examples of required documentation are not exhaustive.  Evidence must include a creation or revision date that is in the acceptable range for a given element's submission frequency (annual, three years, or five years). Draft documents, such as updates to plans or AARs, are acceptable with written acknowledgement by the PHEP director, or proxy, that the evidence is valid and used to support the PHEP program. Draft plans that do not meet the criteria will be adjudicated by the reviewer as <b>insufficient evidence</b> in the ORR.	Submission frequency details when ORR data must be input for documentation and validation. <b>Review</b> means the data entered should be reexamined for accuracy. <b>Update</b> means any data that is no longer accurate should be edited. <b>Validate</b> means that supporting evidence must be routinely maintained and documents must have dates within the required range.

## **Operational Activity**

### **Definition**

Effective improvement planning serves as an important tool throughout the integrated preparedness cycle (HSEEP 2020). Actions identified during improvement planning help strengthen a jurisdiction's capability to plan, equip, train and exercise (HSEEP 2020). The IPP documents a progressive exercise approach that is adjusted annually to reflect changes in preparedness priorities given exercises or real-world experiences.

Each operational submission is associated with a PHEP program requirement, and every program requirement must include at least one associated area identified for improvement. For example, the annual staff notification and assembly drill might be associated with an improvement action to upgrade the notification system after discovering key incident management staff did not receive the notification during the drill. Likewise, if an activity meets multiple program requirements, such as an EOC activation and the joint functional exercise with emergency management and HCCs, at least two areas of improvement must be identified, one for the EOC activation and one for the joint exercise.

	descriptive information. Training submissions, such as drills and exercises, should align with T, IPPW and multiyear IPP plans.	CDC requires PHEP recipients
incident,  b. Exercise, incident or event start date/time,  c. Exercise, incident or event end date/time,  d. Category,  e. Capabilities applied,  f. AAR submission due, g. EOC activated (y/n)  h. Partners involved, and  i. Area(s) identified for	Enter a unique activity name.  Indicate the start date and time. A start time must be documented for drills: 24/7 emergency drill-bidirectional, facility setup drill, staff notification and assembly drill, site activation drill, pensing throughput drill. Otherwise, if time is not documented, skip.  Indicate the end date and time. If activity is submitted prior to the conclusion of the incident, drevisit when the activity concludes. An end time must be documented for drills. See OPS1.c. ise, if time is not documented, skip.  I Select all options that apply: anthrax, bioterrorism incident other than anthrax, infectious outbreak, natural disaster, national security event, pandemic influenza or virus, seasonal ca, PHEP-funded LRN-B samples testing, LRN-C samples testing using core methods, PHEP-LRN-C samples testing using additional methods, PHEP-funded LRN-C SPaSE, PHEP 24/7 itonal emergency contact drill, or other, specify.  Indicate what capabilities were practiced. Ideally, over the course of the cooperative ent performance period, all capabilities will be exercised to some degree.	to meet annual and five-year program requirements. To meet these requirements, recipients must adopt an HSEEP framework in planning and exercising to ensure consistent and interoperable approach to improvement planning. Public health emergencies and incidents do not include exercise objectives but documentation of strengths, areas for improvement, capability performance, and corrective actions are reported and verified in after-action report/improvement plans (AAR/IPs).
<ul> <li>i. Area(s) identified for improvement.</li> <li>OPS1.f of submincident leadersh</li> <li>OPS1.g. required activatin</li> <li>OPS1.h entered exercise</li> <li>OPS1.i E section. WDT3.d. and exercise each process.</li> </ul>		•

Reviewer Guidance	Documentation	Submission Frequency
<b>OPS1.a-d</b> Evidence must document general information for all EOC activations and program requirements completed through drills and exercises. Review evidence for drills, exercises, incidents, and events using HSEEP principles. For tabletop exercises (TTX), functional exercises (FE), and full-scale exercises (FSE), incidents, and events, AARs are due 120 days after the end date. For incidents that have prolonged EOC activations, particularly those occurring in two or more budget periods, interim AARs may be submitted until emergency operations are deactivated.	<ul> <li>Examples of Acceptable Evidence</li> <li>AARs.</li> <li>Incident corrective actions.</li> <li>Training plans with exercise participation included.</li> </ul>	At minimum, submit annually; <b>every EOC activation</b> involving public health must be entered. Real-time entry is highly encouraged.
<b>OPS1.e-f</b> Review drills and exercises for application of capabilities across activities. Documenting the capabilities included for each activity provides a record of progress. However, practicing distribution and dispensing is currently the primary objectives for PHE- required drills and FSEs. See Planning Section, Capabilities 8 and 9.Exercise documentation must include AARs, but templates may vary. Interim AARs are acceptable for incidents with prolonged activations or require significant review given the nature of the incident. Final AARs must also be submitted, generally 120 days after deactivation. AARs are preferred but not required for drills.		
<b>OPS1.g</b> Evidence must indicate EOC activation occurred. At least one area of improvement must be included.		
<b>OPS1.h</b> Evidence must document identified partners participated in the activity. See PAR1-2 for detailed reviewer guidance.		
<b>OPS1.i</b> Areas for improvement must document lessons from exercises and incidents and ideally within the direct control of the health department to remedy. Specific, measurable, achievable, realistic, and time-bound (SMART) objectives should be written to strengthen operational readiness and address corrective actions. Improvement areas must also align with workforce development training plans. Review WDT3.b-e for consistency. A minimum of one area of improvement must be submitted for each program requirement and must align with corresponding AARs/IPs. For instance, submission of a TTX that also met the requirement of the annual PHEP exercise must include at minimum two areas of improvement, one associated with the TTX and one for the annual PHEP exercise.		

Element	Date Entry Guidance	Significance
ops2.a-u PHEP program requirements  a. Facility setup drill (FSD),  b. Site activation drill (SAD),  c. Staff notification and assembly drill (SNA),  d. Dispensing throughput drill (DTD)*,  e. Anthrax tabletop exercise (TTX)*,  f. Pandemic influenza TTX*,  g. Administrative preparedness TTX*,  h. Incident management COOP TTX*  i. Laboratory COOP TTX*,  j. Annual PHEP exercise with vulnerable populations or AFN partners (Par),  k. Joint functional exercise (FE) with emergency management and HCC (Par)*,  l. Pandemic influenza: Critical workforce group FE (CWG)*,  m. Pandemic COVID-19 FE: Vaccination for Critical Workforce Groups and Disproportionately Impacted Populations (VAC)*,	Select the PHEP program requirement; reviewer guidance indicates the jurisdictions responsible for reporting. Training submissions for drills and exercises should align with the WDT, IPPW, and multiyear IPPs.  OP52.a FSD for DFLs, CRIs, and TFAS (required, at minimum every five years)  OP52.b SAD for DFLs, CRIs, TFAS; for states, see also OP52.a to fulfill an EOC activation.  OP52.c Staff notification and assembly drill for states, DFLs, CRIs, TFAS.  OP52.d DTD for DFLs, TFAS, and CRIs.  OP52.e Anthrax TTX for states, DFLs, and CRIs; TFAS can complete either an anthrax or pandemic influenza scenario.  OP52.f Pandemic TTX for states, DFLs, and CRIs; TFAS can complete either an anthrax or pandemic influenza scenario.  OP52.g Administrative preparedness TTX for states, DFLs, and TFAS.  OP52.h Incident management COOP TTX for states, DFLs, and TFAS.  OP52.i Laboratory COOP TTX for states, DFLs, and TFAS.  OP52.j Include partners in annual PHEP exercise requirement for states, DFLs, and TFAS.  OP52.l CWG pandemic vaccination minimum FE requirement for states, DFLs, and CRIs. This five-year requirement can also be met with CWG vaccination during an incident. Select this program requirement to document COVID-19 response activity involving vaccination for CWG.  OP52.m VAC pandemic vaccination minimum FE requirement for states, DFLs, and CRIs is a five-year requirement that can be met by demonstrating how PHEP supported vaccination dring the COVID-19 pandemic incident response. Select this program requirement to document COVID-19 response activity involving vaccination for CWG and disproportionately impacted populations.	CDC requires PHEP recipients to meet annual and five-year program requirements. To meet these requirements, recipients must adopt an HSEEP framework in planning and exercising to ensure consistent and interoperable approach to improvement planning.

Element	Date Entry Guidance	Significance
n. Anthrax: distribution FSE (DST)*,	<b>OPS2.n</b> DSP is a minimum FSE requirement for DFLs, and CRIs. The five-year dispensing requirement can also be met with an incident.	
o. Anthrax: dispensing FSE (DSP),*		
p. Pandemic influenza: FSE (PAN)*,	<b>OPS2.0</b> Pandemic influenza exercise is a minimum FSE requirement for states, DFLs, CRIs, and optional for TFAS. FSE credit can also be met with an incident.	
q. Pandemic COVID-19 Incident Response (RSP)*	<b>OPS2.p</b> PHEP-funded LRN-B sample testing required for states, Los Angeles County, New York City, and Washington D.C.	
<ul> <li>r. PHEP-funded LRN-B samples testing (LAB1),</li> </ul>	<b>OPS2.q</b> Pandemic COVID-19 Incident Response (RSP) Pandemic influenza exercise is a minimum FSE requirement for states, DFLs, CRIs, and optional for TFAS. FSE credit can also be met with	
s. PHEP-funded LRN-C samples testing using <u>core</u> methods	an incident. Select this program requirement to document COVID-19 response activity not involving CWG vaccination. See OPS2.m.	
(LAB2.a) t. PHEP-funded LRN-C samples	<b>OPS2.r</b> PHEP-funded LRN-C sample testing using core methods required for states, Los Angeles County, New York City, and Washington D.C.	
testing using <u>additional</u> methods (LAB2.b)	<b>OPS2.s</b> PHEP-funded LRN-C sample testing using additional methods required for states, Los Angeles County, New York City, and Washington D.C.	
u. PHEP-funded LRN-C labs SPaSE (SPaSE / LAB2.c), and	<b>OPS2.t</b> PHEP-funded LRN-C samples testing using <u>additional</u> methods (LAB,)	
v. PHEP 24/7 bidirectional emergency contact drill	<b>OPS2.u</b> PHEP-funded LRN-C SPaSE required for states, Los Angeles County, New York City, and Washington D.C.	
(bidirectional / LAB3).	OPS2.v PHEP 24/7 bidirectional emergency contact drill required for states, Los Angeles County,	
*Five-year program requirement.	New York City, and Washington D.C.	

Reviewer Guidance	Documentation	Submission Frequency
OPS2.a Documentation for every EOC activation involving public health is required for states, DFLs, TFAS, and local CRI-funded planning jurisdictions; documentation for EOC activation for local planning jurisdictions is highly recommended but not required. Information about activations must be entered for OPS1.a-j in real-time; if states do not have an incident activation, a Site Activation Drill of the EOC is allowed. See SAD1a-f. The AAR submission date is auto-calculated (Ops1g) to indicate approximately when the AAR is expected. EOC activations must be acknowledged after the areas of improvement are submitted (Ops1h).  OPS2.b-u Specific guidance and acceptable evidence for each program requirement follows.  Each activity must have at least one associated program requirement, including EOC activation at a minimum.	AARs or other evidence is preferred but not required for drills or initial EOC activation submissions.  Examples of Acceptable Evidence for TTX, FE, FSE, Incidents, or Events  AARs (not required for drills).  Examples of Acceptable Evidence for Laboratory Exercises  LRN and Association of Public Health Laboratories (APHL) provide evidence of lab reporting  Submitted activities are conditional until reviewer verifies them.	At a minimum, submit annually; every EOC activation involving public health must be submitted. Real-time entry is highly encouraged.  *Indicates five-year program requirement, which is conducted and reported once every five years, at a minimum. Actual incidents or events that fill the criteria for a five-year requirement may be used in lieu of an exercise.

# Facility Setup Drill (FSD)

Element	Data Entry Guidance	Significance
FSD1.a-g Facility Setup Drill	<b>FSD1.a-g</b> Record results from the facility setup. Enter all	The FSD goal is to determine the time
<ul> <li>Type of facility (EOC, RSS, RDS/LDS, POD, DVC, congregate/shelter sites),</li> </ul>	information for <b>each</b> facility that was exercised. This drill requirement can be met with any exercise, incident, or event. Jurisdictions must practice different facility setups and choose	required to prepare a site to support an MCM operational response function. This drill requires a physical operation and setting up
b. Name of facility,	different locations and types annually by rotating through sites. Jurisdictions should use a drill response scenario and	all necessary equipment and supplies at an identified site. Facility setup is a crosscutting
c. Extent of advanced notification (full, partial, none),	the national standards for public health capabilities as guides	capability applicable to a wide variety
d. Target time for set up (in minutes),	to establish a target time for facilities to be fully operational.  Target times will be specific to the facility type mobilized. At	of MCM functions, including dispensing, warehousing, and command and control,
e. Facility setup start date/time,	least two PODs must be set up when conducted as part of a DSP FSE.	among others. Proper setup is an essential condition of a rapid and effective response
f. Facility setup end date/time, and		and can affect the jurisdiction's ability to
g. Setup completion time		dispense MCMs to its population within the designated timeframe.

Reviewer Guidance	Documentation	Submission Frequency
<b>FSD1.a</b> Jurisdictions must rotate facility setups and use different locations and facility types including PODs, RSS facilities, and RDS/LDS; at least one facility must be set up annually. If PODs have multiple layouts, different configurations must be exercised as relevant given the annual rotation.  Since ESF-6 generally has the lead for congregant sites or shelters, collaboration with ESF-6 for shelter facility setup exercises should occur to verify access and functional need compliance. This includes accommodations for mobility and language barriers. Setting up of one type of facility does not meet the standard for this activity when exercised as part of an FSE. <b>FSD1.b</b> Review facility name for consistency. Jurisdictions must enter names for the facility setup consistent with any naming conventions previously submitted about a site such as general POD information, RSS, or other documented facilities. See CAP8.5, CAP9.2.	If an AAR is available for the drill, provide as evidence. Meeting minutes or other evidence of drill is acceptable.  Examples of Acceptable Evidence  AARs. Call logs.	At a minimum, submit annually. TFAS are required to submit every five years, at a minimum.
<b>FSD1.c</b> Review the notification protocol. Each type of notification procedure, no-notice, partial notice, or full notice, must be drilled over the performance period. CDC encourages rotating the type of notification between facilities and locations with each drill. <b>FSD1.d-g</b> Target times will be specific to the jurisdiction and the facility type mobilized. Review the practicality of the target time and discuss any significant changes between drill results for like facility drills. If target time is not met, determine whether issues must be addressed in the action plan for improvement.	<ul> <li>Corrective actions.</li> <li>Drill summary sheets.</li> <li>Meeting logs with partners identified.</li> <li>Memos for the record.</li> <li>Training plans with partner participation documented.</li> </ul>	

## Site Activation Drill (SAD)

Element	Data Entry Guidance	Significance
<ul> <li>SAD1.a-h Site Activation Drill</li> <li>a. Type of site activated (EOC, RSS site, RDS/LDS, POD, DVC, congregate/shelter),</li> <li>b. Extent of advanced notification (full, partial, none),</li> <li>c. Type of site availability (physical, virtual, hybrid),</li> <li>d. Target time for availability (in minutes),</li> <li>e. Date and time first site notified,</li> <li>f. Date and time last site acknowledged notification,</li> <li>g. Total number of site(s) that acknowledged notification, and</li> <li>h. Completion time.</li> </ul>	SAD1.a-h Record results from the site activation drill. Enter all information for each site that was exercised. This drill requirement can be met with any exercise, incident or event. Jurisdictions must practice different site activations and must choose different site types annually and rotate through sites. However, two sites must be activated when drilling a POD/DVC, and PODs/DVCs must be included in annual drills every other year. Indicate if site availability was physical, virtual, hybrid, or if only a site call-down occurred. Jurisdictions should use a drill response scenario and the national standards for public health preparedness capabilities as guides to establish a target time for facilities to be fully operational. Target times will be specific to the site type activated.	The site activation drill evaluates a jurisdiction's ability to contact operational site owners, operators, or points of contact to make an activation notification and assess the time required to ready these sites, which include RDS warehouses, PODs, and EOCs, for operation. Site notification, acknowledgment, and activation are crosscutting capabilities that serve critical functions in a wide variety of emergency response situations and encompass multiple MCM functions, including dispensing, warehousing (RSS/RDS), distribution, security, command center management, and others. Ability to open and activate various types of distribution and dispensing facilities is a required PHEP drill.

Reviewer Guidance	Documentation	Submission Frequency
Evaluating site activation tests the notification processes and measures how quickly feedback about site availability is received.	If an AAR is available for the drill, provide as evidence. Data collection call sheet, if	At a minimum, submit annually; TFAS are required to submit every five years, at a
<b>SAD1.a</b> Review site name for consistency. Jurisdictions must enter site names consistently with any naming conventions previously submitted. Type of site activated must vary annually to include EOC, RSS site, RDS/LDS, POD, or DVC. PODs from the prior annual drill can be exercised as part of a DSP FSE.	available, should include site call-down completion time, acknowledgement completion time, and percentage of staff and site availability.	minimum.
At a minimum, one site must be activated, but the intent of this drill is to assess the total number of sites included across a facility category. However, two sites must be activated when drilling a POD/DVC, and PODs/DVCs must be included in annual drills every other year. The total number of sites included in the activation drill, by facility-type, must be documented. Activation of one type of site does not meet the standard for this activity when exercised as part of an FSE.		
<b>SAD1.b</b> Review the notification protocol. Each type of notification procedure must be drilled over the performance period (no-notice, partial notice, or full notice). Review the drill history to assure varied exercise scenarios are used to test site activations.		
<b>SAD1.c</b> Drill can be physical, virtual, or hybrid where a portion of the sites is physical, and others are notional or a combination. Review the drill history to assure physical type of site availability is practiced for key sites during the performance period.		
<b>SAD1.d</b> Target times will be specific to the jurisdiction and the site assembled. Review the practicality of the target time and discuss any significant changes between drill results for like sites. If the target time is not met, determine whether issues must be addressed in the action/improvement plan.		
<b>SAD1.e-g</b> Verify accuracy of the data entry. For each operational site category, the jurisdiction must capture the number of sites that acknowledged the message notification and the number of sites that reported the location is ready by the target time.		
<b>SAD1.h</b> Verify accuracy of the data entry. Availability completion time is calculated based on number of site contacts acknowledging receipt of emergency notification.		

# **Staff Notification and Assembly Drill (SNA)**

Element	Data Entry Guidance	Significance
<ul> <li>SNA1.a-k Staff Notification and Assembly Drill</li> <li>a. Date and time first person notified,</li> <li>b. Date and time last person acknowledged notification,</li> <li>c. Extent of advanced notification (full, partial, none),</li> <li>d. Incident management roles (or equivalent lead roles) activated (select all that apply),</li> <li>e. Target time for assembly (in minutes),</li> <li>f. Type of staff assembly (call down only – no assembly, physical, virtual, both),</li> <li>g. Date/time last person assembled,</li> <li>h. Total number of staff who assembled within target time period,</li> <li>j. Staff acknowledged completion time, and</li> <li>k. Staff assembly completion time.</li> </ul>	States, DFL, and Puerto Rico (PR) (required): Drill must be no notice with key incident management staff assembled in 60 minutes or less to receive annual drill credit. Record results from staff notification and assembly drill. This drill requirement can be met with any exercise, incident, or event.  CRIs and other TFAS (required): No level of advanced notification or delineated incident management staff are specified to meet the requirement.  SNA1.a Enter date and time first person notified.  SNA1.b Enter date and time last person acknowledged notification.  SNA1.c Enter the type of notification. No notice must be used to receive annual credit for this drill.  SNA1.d-f Six key incident command staff must be assembled in 60 minutes or less to receive annual credit for this drill: incident commander, operations section chief, planning section chief, logistics section chief, finance or administration section chief, and the PIO. The jurisdiction should establish target times for full staff assembly at the assigned functional location based on standards for that specific site.  SNA1.g-k Record results from staff notification and assembly drill.	The staff notification, acknowledgment, and assembly drill is conducted to evaluate the jurisdictions' ability and timeliness in contacting staff from different operational categories that the jurisdiction would mobilize during a public health emergency. This drill documents the time to notify staff of emergency operations, the time for staff to acknowledge the notification message, and the percentage of staff that can assemble (report for duty) at their assigned operational locations within a predetermined target time. Importantly, the jurisdiction can collect data from a notional scenario or an actual staff assembly drill to determine staff assembly capability. Staff notification, acknowledgment, and assembly drills are crosscutting capabilities that serve critical functions in a wide variety of emergency response situations and encompass multiple MCM functions, including dispensing, warehousing (RSS/RDS), distribution, security, command center management, and others.

Reviewer Guidance	Documentation	Submission Frequency
Verify accuracy of the data entry. Credit for the drill (or incident) is earned when it is a no-notice, immediate assembly of six key incident command roles assembled in 60 minutes or less. Check accuracy of staff rosters, timeliness of staff confirmation to the notification, and staff ability to report for duty in the targeted timeframe.	If an AAR is available for the drill, provide as evidence.  Examples of Acceptable Evidence  AARs.	At a minimum, submit annually; TFAS are required to submit every five years, at a minimum.
<b>SNA1.a-b</b> Review total number of staff, type of staff, and time required to distribute notification to emergency response staff.	<ul><li>Call down rosters.</li><li>Call logs.</li></ul>	
<ul> <li>SNA1.c No-notice notification is the most advanced and incident-specific situation. Not all emergencies require no-notice assembly, but it is required for annual drill credit.</li> <li>SNA1.d-f Review the jurisdiction's ability to mobilize a full complement of staff resources to support an operational activity. Type of staff notified for assembly can include those supporting EOC, RSS, RDS/LDS, POD, or DVC sites. However, credit for the</li> </ul>	<ul> <li>Corrective actions.</li> <li>Drill summary sheets.</li> <li>Meeting logs with partners identified.</li> <li>Memos for the record.</li> <li>Training plans with partner participation documented.</li> </ul>	
annual drill must include assembly of the following six key incident management roles in 60 minutes or less: incident commander, operations section chief, planning section chief, logistics section chief, finance or administration section chief, and the PIO. Use discretion to determine the feasibility of the jurisdiction to support multiple command roles with distinct individuals; it might be necessary to give credit if multiple roles are filled by one individual, for instance in small jurisdictions. Target time, in minutes for full staff assembly is determined by the jurisdiction given the specific site activated. If the target time is not met, determine whether issues must be addressed in the action plan for improvement.		
<b>SNA1.g-i</b> Jurisdiction must capture the number of people that acknowledged the message and the number of staff members who report they can assemble at the identified location within the target time. Review the drill history and encourage rotation of the various types of staff assembly (physical, virtual, or both) over the budget period.		
<b>SNA1.j</b> Verify accuracy of the data entry. Staff notification completion time is calculated based on the difference in date/time between the first and last person acknowledging the notification.		
<b>SNA1.k</b> Verify accuracy of the data entry. Staff assembly completion time is calculated based on the difference in date/time between the first to last person assembled.		

### Dispensing Throughput Drill (DTD)

Element	Data Entry Guidance	Significance
a. Extent of advanced notification (full, partial, none), b. Number of facilities set up, c. Name of facility (per facility), d. Type of facility (POD, DVC), e. Total number of people or vehicles processed through facility (enter per facility), f. Open or closed facility, g. Walk-up or drive through), h. Assisted/traditional or express dispensing, i. Delivery method (oral, vaccine, other), and j. Target time for set up (in minutes).	<b>DTD1.a-j</b> Record DTD results. This drill requirement can be met with a dispensing FSE, an incident, or an event that dispensed MCMs. This requirement must be met every five years. At minimum, one POD per CRI planning jurisdiction must drill dispensing procedures. Throughput calculations must consider number of regimens dispensed to head of household (HoH), traditional or assisted or express dispensing information, total time for each individual to start and complete dispensing activities, regimens per hour (required data entry), persons per hour (required data entry), and average completion time (required data entry).	The DTD tests dispensing procedures and verifies estimates of regimens (or courses) allotted to persons per hour for each POD layout.
Reviewer Guidance	Documentation	Submission Frequency

Reviewer Guidance	Documentation	Submission Frequency
Verify accuracy of the data entry.	If an AAR is available for the drill, provide as evidence.	At a minimum, submit once every five years.
<ul> <li>DTD1.a While notification type is not specified, review the history of throughput drills and encourage jurisdictions to practice all types.</li> <li>DTD1.b Although not required, inclusion of multiple PODs or DVCs allows for better estimate of jurisdictional capacity. Review drill history and encourage jurisdictions to drill throughput for various POD/DVC footprints to fully represent the jurisdictions plans for dispensing.</li> <li>DTD1.c-j Review information per facility drilled. Naming conventions must match any facility information previously submitted. See CAP8.5 to crosswalk POD detail.</li> </ul>	<ul> <li>Examples of Acceptable Evidence</li> <li>AARs.</li> <li>Call logs.</li> <li>Corrective actions.</li> <li>Drill summary sheets.</li> <li>Meeting logs with partners identified.</li> <li>Memos for the record.</li> <li>Training plans with partner participation documented.</li> </ul>	

# Tabletop Exercise (TTX) – Anthrax TTX, Pandemic Influenza TTX, Administrative Preparedness TTX, Incident Management COOP TTX, Laboratory COOP TTX

Element	Data Entry Guidance	Significance
a. List jurisdictions that participated, b. Dispensing/distribution topics addressed, c. Pandemic topics addressed, d. Pandemic interval, e. Fiscal or other administrative processes and procedures included, and f. COOP processes and procedures included.	Record results for TTX. This requirement can be met with any exercise or an incident but cannot be the same activity used to fulfill the FSE requirements. For instance, when reporting a large-scale response, such as COVID-19, credit may be obtained to meet the pandemic FSE requirement but cannot be obtained to meet both pandemic TTX and pandemic FSE requirements.  TTX1.a Record any regional, district, ward, parish, local, and/or federal partners that participated.  TTX1.b Question appears only for anthrax TTX. Select relevant dispensing/distribution topics discussed for the anthrax TTX.  Topic Options: primary and backup warehouse storage capacity, warehouse and transport security including adaptability and scalability, and warehouse throughput time; cold-chain storage capacity; cold-chain storage temperature monitoring; inventory management; trucks and drivers for sustainable 24-hour operation, capacity to transport to dispensing sites in 12 hours, scalability of warehouse plans, RSS site, RDS/LDS, POD staffing sufficiency in numbers and training; security forces designated for POD-specific plan; number and location of PODs; crisis and emergency risk communications; public health responder prophylaxis; hospital data sharing; or other.  The TTX must be distinct from the submitted dispensing FSE and the distribution FSE, as the same activity cannot be credited twice to fulfill program both requirements.  TTX1.c-d Questions appears only for pandemic influenza TTX. Select pandemic influenza topics discussed from the following list and select the pandemic influenza interval covered by the TTX scenario.  TTX1.c. Topic Options: antimicrobial and antiviral drugs; collaboration with clinical laboratories; contact tracing; crisis and emergency risk communication; critical workforce registration and certification; critical workforce training; critical workforce vaccination; detection of novel influenza A; epidemiological investigations; epidemiology information sharing; hospital data sharing; immunization information sys	TTX requirements are an important step in the progressive approach to multiyear exercise planning encouraged by HSEEP. Focusing on various response scenarios allows participants to generate a dialogue with various partners, and facilitate a conceptual understanding, as well as identify strengths and potential areas for improvement.

Element	Data Entry Guidance	Significance
	<b>TTX1.e Question appears only for administrative preparedness</b> Select the relevant fiscal and administrative preparedness topics discussed.	
	Topic Options: administrative systems; budget management; contracts including cycle time to secure; financial reporting; grants allocation; hiring surge including staffing or reassignment considerations; procurement time; receiving emergency funds following jurisdiction's emergency declaration or order; regulations; or other.	
	This requirement can be met with any exercise, incident, or event.	
	<b>TTX1.f Question appears only for COOP TTX.</b> Select the relevant incident management or laboratory COOP topics discussed.	
	Topic Options: alternate or virtual worksites; essential services such as EOC, LRN-B, or LRN-C; human capital management; scalable workforce including expansion and reduction; procedures for regular maintenance of redundant testing supplies; processes to designate alternate testing facilities for short-term duration in case of localized infrastructure failure; agreements with other agencies to take over critical testing; procedures to address personnel shortages; procedures to address equipment failures; procedures to address operational loss of laboratory facilities; or other.	
	This requirement can be met with any exercise, incident, or event.	

Reviewer Guidance	Documentation	Submission Frequency
For each TTX requirement, review generally the agenda for purpose, structure, goals, and outcomes. TTXs are intended to generate discussion among participants across pertinent topics given an exercise scenario, and a TTX should enhance general awareness about plans, procedures, and partner roles and responsibilities. Planned drills and exercises must be included on the WDT.	<ul> <li>Examples of Acceptable Evidence</li> <li>AARs.</li> <li>Incident corrective actions.</li> <li>Training plans with exercise participation included.</li> </ul>	At a minimum, submit once every five years.
<b>TTX1.a</b> Review the TTX participants. While there is no requirement for participants, generally state, local, regional, federal, and tribal partner attendance is encouraged.		
<b>TTX1.b</b> An anthrax TTX must be based on an intentional release scenario. Review AAR or equivalent documentation for topics discussed and identified improvement areas for distribution and dispensing. Crosswalk with CAP8 and CAP9 evidence. At least one improvement area must be submitted and align with documentation.		
<b>TTX1.c-d</b> A pandemic influenza TTX must address some aspect of protection, mitigation, response, or recovery for a simulated pandemic influenza scenario. The pandemic interval must be included to accurately identify exercise goals given relevant tasks and functions. See <a href="Pandemic Intervals Framework">Pandemic Intervals Framework</a> . Review AAR or equivalent documentation for topics discussed. At least one improvement area must be submitted and align with AAR documentation.		
<b>TTX1.e</b> An administrative and fiscal TTX must address issues relevant to the jurisdiction's planning priorities. Review AAR or equivalent documentation for topics discussed. At least one improvement area must be submitted and align with documentation.		
<b>TTX1.f</b> A COOP TTX must address processes to maintain essential services. Focus may include discussions on scalable workforce, alternate or virtual worksites, devolution, reconstitution of essential services, or other topics relevant to the jurisdiction's planning priorities. Review AAR or equivalent documentation for topics discussed. At least one improvement area must be submitted and align with documentation.		

# Annual PHEP Exercise (Vulnerable Populations) with Access and Functional Needs (AFN) Partners and Joint Functional Exercise with Emergency Management and Health Care Coalitions (PAR)

Element	Data Entry Guidance			Significance	
<b>PAR1</b> Annual PHEP exercise with vulnerable populations or AFN partners.	Record information about CMIST partners that participated in the exercise. This requirement can be met with any exercise, incident, or event.  PAR1 Indicate which partners identified on the PPS participated in the activity. See PPS1.a.		Jurisdictions must adopt a whole community planning approach. Consistent with Capability 1: Community Preparedness, training and participation in exercises, incidents, and events help solidify roles and increase knowledge and support for community involvement in preparedness efforts. Partners involved in response and recovery should be actively engaged in training and exercises.		
Reviewer Guidance		Documentation		Submission Frequency	
PAR1 Credit for the annual PHEP exercise requirement requires that evidence documents engagement with CMIST partners or other stakeholders representing people with disabilities and others with AFNs. At least one partner must participate in the TTX; crosswalk evidence with PPS.  Partners supporting people with AFN must be documented on the PPS. Credit toward the annual PHEP exercise with vulnerable populations can be granted if at least one partner that represents AFN groups was involved in the exercise such as older adults; children and youth; people with chronic illness and disabilities; people experiencing homelessness and transportation instability; or people with language barriers.		<ul> <li>Examples of Acceptable Evidence</li> <li>AARs.</li> <li>Incident corrective actions.</li> <li>Participant logs.</li> <li>Training plans with exercise participation included.</li> </ul>		At a minimum, submit annually.	

Element		Data Entry Guidance	Significance		
PAR2 Exercised accommodations for persons with AFN.		AFN were implemented.  health agenci community ir facilities inclu		managed in whole or part by public cies must address the needs of the whole including individuals with AFN. Exercising uding PODs, DVCs, and congregate sites rtners prior to emergencies can identify rriers.	
Reviewer Guidance		Documentation		Submission Frequency	
PAR2 Emergencies can intensify existing vulnerabilities and create new ones. Rather than isolating people with vulnerabilities and disabilities, the CMIST framework helps identify additional needs that must be considered when planning for, responding to, and recovering from a disaster or emergency.  Review evidence for facility setup considerations that address people with limitations receiving and responding to information, requiring personal assistance, assistive devices, consumable medical supplies, or durable equipment. Evidence must address how language barriers, cognitive impairment, or vision or mobility issues can be accommodated at the facility. Other considerations should be for provision of service animals, pregnant or nursing woman, infants, children, and other people potentially susceptible to being disproportionately impacted by the incident.  Credit toward the annual PHEP exercise requires inclusion of at least one accommodation focused on improving AFN accommodations for annual PHEP exercise credit. At least three accommodations must be included for FSE credit; if not, document this as an area for improvement.	of a AFN bass according to the AFN bass acco	meet the annual requirement using a drill or FE, at least on n implemented accommodation is required for each idental partner. If a TTX is used to meet the annual requirement, and commodation by a participating partner is required.  If the second of the discussion of at least one improvement that mean modation by a participating partner is required.  If the second of the discussion of at least three examples of improvement on the discussion of at least three examples of improvement and the second of the second of the partner indicated as reaccess and functional needs partner.  If the second of the	tified evidence odifies an  lemented epresenting  ot  that are  mmodate	At a minimum, submit annually.	

Element	Data Entry Guidance	Significance
PAR3.a-b Joint exercise with emergency management and HCC  a. Participating partners and  b. HHS regional participation (select all that apply).	Record information about HCCs and emergency management partners that participated in the exercise. At a minimum, this requirement can be met with an FE, but it can also be demonstrated during an FSE, an incident, or an event.  PAR3.a Record participating HCC and emergency management partners. These partners must also be on the PPS.  PAR3.b-c Select all HHS regional partners that participated.	Collaboration between public health, health care systems, and emergency management facilitates coordination between agencies that support health care. These exercises build familiarity between stakeholders involved in emergency response that impacts public health.
Reviewer Guidance	Documentation	Submission Frequency
Verify accuracy of the data entry. Public health does not have to be the lead organization for the exercise.  PAR3.a-b Evidence must document inclusion of at least one emergency management and one HCC partner. At this level of exercise, partner roles and responsibilities must be demonstrated rather than simply discussed as with a TTX. At a minimum, the partner must be included as a participant in the partner section of AAR or equivalent documentation. Relevant HHS regional participation must also be evident. Crosswalk documentation or partner participation is documented on the PPS.	<ul> <li>Examples of Acceptable Evidence</li> <li>AARs.</li> <li>Incident corrective actions.</li> <li>Participant logs.</li> <li>Training plans with exercise participation included.</li> </ul>	At a minimum, submit once every five years.

### Pandemic Influenza: Critical Workforce Group FE (CWG)

Element	Data Entry Guidance	Significance
CWG1.a-h Vaccination of critical workforce requirements  a. Type of vaccine administered (pandemic influenza, seasonal influenza, novel coronavirus, other),  b. Method of vaccine administered (vaccinated, simulated, hybrid),  c-civ. Participating CWG,  d. SMEs involved (select all that apply),  e. SME role,  f. Method of notification of targeted CWG,  g. Communication platforms used for staff notification, and  h. Call notification process.	Record results from CWG FE. Exercising vaccination for prioritized CWGs with at least one CWG is required. The exercise must be conducted in a closed POD/DVC to simulate vaccine control. This requirement can be met with any FE, FSE, incident, or event.  Planners should work closely with immunization program counterparts to ensure best practices and procedures for vaccine protocols are followed during the exercise. Jurisdictions should pay close attention to vaccine administration, storage, handling, and reporting. Additionally, collaboration with nontraditional prioritized CWGs such as private sector, utilities, and law enforcement, are encouraged. Finally, this FE must test processes for reporting vaccine dose administration to the IIS. During an incident, data on administered vaccine doses will inform practitioners, public health policy decisions, and ensure patient safety.  CWG1.a Select the type of vaccine used or assumed to be used if not administered. The type of vaccine selected potentially will impact the number and timing of doses as well as what populations can be vaccinated. If the FE is conducted with a pandemic assumption or during an incident, an Emergency Use Authorization (EUA) might be enacted with specific use conditions. The National Pandemic Influenza Vaccine Stockpile (NPIVS) may also be recommended for use among certain populations as a priming dose.  CWG1.b Select the method of administration: vaccine, simulated vaccine, or a combination of both, depending on the exercise scenario and intended outcomes.  CWG1.c-civ Choose the relevant group from the drop-down choices, which are based on CDC's Interim Updated Planning Guidance on Allocating and Targeting Pandemic Influenza Vaccine During an Influenza Pandemic (https://www.cdc.gov/flu/pandemic-resources/national-strategy/planning-guidance/index.html).  CWG1.d-e Select from the drop-down menu the first SME role included in the exercise and indicate whether the SME was a planning partner, exercise, or incident.  participant, or both. Repeat u	HSEEP progressive exercise principles include various types of operations-based exercises including the functional exercise. It is designed to test and evaluate capabilities and function in a realistic, real-time environment. At this level of exercise, movement of resources may be notional, but partner roles and responsibilities are performed rather than discussed as with a TTX.  The CWG vaccination FE provides information about allocating and targeting vaccine during a pandemic for CWGs. This exercise assumes that in the event of a severe influenza pandemic or similar public health emergency vaccine supply would be limited in the early phase. Refer to CDC pandemic influenza guidance for tools to assist in planning for rapid identification of CWGs.

Reviewer Guidance	Documentation	Submission Frequency
Checklist of Best Practices for Vaccination Clinics Held at Satellite, Temporary, or Off-site Locations must be submitted as evidence.  CWG1.a-b Review evidence for dosage timing based on type of vaccine administered. In a pandemic, provisions for a second dose administration might be required. Evidence must document alignment to federal guidance in that scenario; administration must also comply with any other provisions outlined in an EUA if issued or other pertinent federal guidance. If an exercise is submitted, a combination of methods may be used to complete the exercise  CWG1.c FE must include at least one group based on CDC's interim updated planning guidance on allocating and targeting pandemic influenza vaccine during an influenza pandemic or federal government prioritization.  CWG1.d-e Review staff and SME participation. Confirm pertinent staff and SMEs were vaccinated and participated in the exercise as entered.  CWG1.f Confirm whether notification methods used to notify CWG about the exercise were utilized and tested during the exercise.  CWG1.g Relevant communication platforms used or tested should align with planning documentation.  CWG1.h Type of notification such as automated, manual, or hybrid should align with planning documentation.	<ul> <li>Examples of Acceptable Evidence</li> <li>AARs.</li> <li>Checklist of Best Practices for Vaccination Clinics Held at Satellite, Temporary, or Off-site Locations (required).</li> <li>Incident corrective actions.</li> <li>Training plans with exercise participation included.</li> </ul>	At a minimum, submit once every five years.

Element	Data Entry Guidance	Significance
<ul> <li>CWG2.a-e POD/DVC setup</li> <li>a. Name of POD/DVC,</li> <li>b. Setup start date and time,</li> <li>c. Setup end date and time,</li> </ul>	Record results from CWG FE. Exercise vaccination for prioritized CWGs with at least one CWG is required. The exercise must be conducted in a closed POD/DVC to simulate vaccine control during an incident. This requirement can be met with any FE, FSE, incident, or event.	HSEEP progressive exercise principles include various types of operations-based exercises including the FE. It is designed to test and evaluate capabilities and function in a realistic, real-time environment. At this level of exercise, movement of resources may be notional, but partner roles and responsibilities are performed rather than discussed as in a TTX.
d. Setup completion time, e. Best practices evidence: Stop points.	<ul> <li>CWG2.a-d PODs/DVCs used during exercise should align with those reported in CAP8.5. Indicate the setup start and end date and time. For exercises, the start and end date might be the same.</li> <li>CWG2.e Upload checklist used during the exercise. Credit for conducting the exercise and identifying improvement areas is given regardless of how many barriers were incurred.</li> </ul>	The CWG vaccination functional exercise provides information about allocating and targeting vaccine during a pandemic for CWGs. This exercise assumes that in the event of a severe influenza pandemic or similar public health emergency vaccine supply would be limited in the early phase. Refer to CDC pandemic influenza guidance for tools to assist in planning for rapid identification of critical workforce groups (CWGs).

Reviewer Guidance	Documentation	Submission Frequency
Checklist of Best Practices for Vaccination Clinics Held at Satellite, Temporary, or Off-site Locations must be submitted as evidence.  CWG.2a-d Naming convention for facility names must match prior submissions. See CAP8.5. Review setup start and stop time given specifications of the location; there is no benchmark for this process. Probe for any setup barriers and review that improvement plans focus on identified barriers.  CWG2.e Checklist is a step-by-step guide to oversee vaccination clinics held at satellite, temporary, or off-site locations. The checklist follows the CDC guidelines and best practices for patient safety and vaccine effectiveness including vaccine shipment, transport, storage, handling, preparation, administration, and documentation.  Review checklist answers and evaluate how the improvement plan addresses "stops" or no responses. Credit is granted for conducting the CWG FE regardless of how many stops are incurred.	<ul> <li>Examples of Acceptable Evidence</li> <li>AARs.</li> <li>Checklist of Best Practices for Vaccination Clinics Held at Satellite, Temporary, or Offsite Locations required.</li> <li>Incident corrective actions.</li> <li>Training plans with exercise participation included.</li> </ul>	At a minimum, submit once every five years.

<ul> <li>information system (IIS</li> <li>a. Total number of targeted CWG enrolled prior to FE,</li> <li>b. Total number enrolled during FE,</li> <li>c. Number of vaccine doses reported to IIS day of FE,</li> <li>d. Reported one to seven days after FE,</li> <li>e. Reported more than seven days after FE,</li> <li>f. Total number of doses</li> <li>f. Total number of doses</li> <li>required. The exercise must be conducted in a closed DVC to simulate vaccine control during an incident. This requirement can be met with any FE, FSE, incident, or event.</li> <li>CWG3.a Take time prior to the day of FE to enroll members of the targeted CWG into the IIS.</li> <li>Enrollment is defined as having a demographic record established in the IIS. Jurisdictions should ensure data from vaccine administration are tracked and rapidly uploaded into their IIS.</li> <li>CWG3.b Some CWG members will be enrolled on-site, regardless of planning efforts.</li> <li>CWG3.c-f A portion of the administered dosages will be reported on the day of the exercise. Some will report in the week following, and some will come in more than a week after the exercise. These numbers measure timeliness of reporting to IIS.</li> <li>CWG3.g Select all that apply to describe timing and type of vaccine reporting; drop-down options include delayed batched entry via flat file transfer, delayed entry (after POD/DVC is closed) of individual doses, direct connection between IIS and electronic medical record system,</li> <li>for reporting vaccine dosadministration to the IIS.</li> <li>IIS is used to collect and consolidate vaccination of from providers in a geogrape.</li> <li>los is critical for tracking measuring immunization to the IIS.</li> <li>IIS is used to collect and consolidate vaccination of from providers in a geographic record established in the IIS.</li> <li>IIS is used to collect and consolidate vaccination of from providers in a geographic record established in the IIS.</li> <li>IIS is used to collect and consolidate vaccination of the administration of</li></ul>	Element	Data Entry Guidance	Significance
g. Ils vaccine reporting method, history. Drop-down choices include communication with other health care providers, reviewed history screening (primary method), and (primary me	<ul> <li>information system (IIS</li> <li>a. Total number of targeted CWG enrolled prior to FE,</li> <li>b. Total number enrolled during FE,</li> <li>c. Number of vaccine doses reported to IIS day of FE,</li> <li>d. Reported one to seven days after FE,</li> <li>e. Reported more than seven days after FE,</li> <li>f. Total number of doses administered during FE,</li> <li>g. IIS vaccine reporting method,</li> <li>h. Vaccine history screening (primary method), and</li> <li>i. Verify membership in targeted</li> </ul>	required. The exercise must be conducted in a closed DVC to simulate vaccine control during an incident. This requirement can be met with any FE, FSE, incident, or event.  CWG3.a Take time prior to the day of FE to enroll members of the targeted CWG into the IIS. Enrollment is defined as having a demographic record established in the IIS. Jurisdictions should ensure data from vaccine administration are tracked and rapidly uploaded into their IIS.  CWG3.b Some CWG members will be enrolled on-site, regardless of planning efforts.  CWG3.c-f A portion of the administered dosages will be reported on the day of the exercise. Some will report in the week following, and some will come in more than a week after the exercise. These numbers measure timeliness of reporting to IIS.  CWG3.g Select all that apply to describe timing and type of vaccine reporting; drop-down options include delayed batched entry via flat file transfer, delayed entry (after POD/DVC is closed) of individual doses, direct connection between IIS and electronic medical record system, manual entry, and real time entry of individual doses.  CWG3.h Select from the drop-down choices or add the method used to screen CWG vaccine history. Drop-down choices include communication with other health care providers, reviewed IIS, reviewed paper records, or reviewed patient's personal documentation. During the FE, staff is encouraged to use IIS, but options can be simulated. Vaccine history is an important factor during a pandemic since it likely will require two doses of vaccine separated by three weeks.	

· · · · · · · · · · · · · · · · · · ·		
Reviewer Guidance	Documentation	Submission Frequency
<u>Checklist of Best Practices for Vaccination Clinics Held at Satellite, Temporary, or Off-site Locations</u> must be submitted as evidence.	Examples of Acceptable Evidence	At a minimum, submit once every five years.
<b>CWG3.a-b</b> Verify accuracy of the data entry and review improvement plans to decrease same day enrollment.	<ul><li>AARs.</li><li>Checklist of Best Practices</li></ul>	
<b>CWG3.c-g</b> The majority of vaccine administration reported to the IIS should be same day. When there is a significant discrepancy, method for timely reporting must be further addressed and included in improvement plans.	for Vaccination Clinics Held at Satellite, Temporary, or Off-site Locations (required).	
<b>CWG3.h</b> Review to verify use of IIS. During the FE staff are highly encouraged to use IIS, but use can be simulated. Actual administration must include verification of vaccine history.	<ul> <li>Incident corrective actions.</li> </ul>	
<b>CWG3.i</b> Review accuracy of rosters for targeted CWG.	<ul> <li>Training plans with exercise participation included.</li> </ul>	

## Pandemic COVID-19 FE: Vaccination for Critical Workforce Groups and Disproportionately Impacted Populations (VAC)

In the fall of 2020, CDC issued COVID-19 Vaccination Program Interim Operational Guidance for Jurisdiction Operations and outlined how state, local, tribal, and territorial jurisdictions and their partners must plan and operationalize a COVID-19 vaccine campaign in response to the pandemic. Public health plans needed to consider a phased approach to vaccination, identification of critical populations, provider recruitment and enrollment, capacity to administer, and vaccine storage and handling.

Submitting sufficient evidence via the PHEP ORR Pandemic COVID-19 Functional Exercise: Vaccination for Critical Workforce Groups and Disproportionately Impacted Populations (VAC) satisfies the PHEP program exercise requirement to conduct a functional exercise for critical workforce group vaccination given a pandemic influenza scenario with a limited supply of vaccine.

Element	Data Entry Guidance	Significance
VAC1 Critical Workforce Groups (CWG) and Disproportionately Impacted Populations (DIP) Prioritized for COVID-19 Vaccine (select all)	VAC1 Select all priority CWG and DIP included in pandemic vaccination planning regardless of prioritization status during the limited vaccine distribution. COVID-19 initial authorization of vaccine began in December 2020 and availability increased incrementally until May 2021 when vaccine was more widely available to all eligible persons 16 years and older.	VAC provides information about allocating and targeting vaccine for CWG and DIP during limited early phase vaccine rollout until general population availability.  Several authorities established guidance for prioritizing populations for COVID-19 vaccine eligibility including the  Cybersecurity and Infrastructure Security Agency; the National Academy of Medicine, Engineering, and Science; and CDC's Advisory Committee on Immunization Practices (ACIP). ACIP specified priority groups as the pandemic evolved and recommendations changed based on emergency use authorizations (EUA). However, initial vaccine supply required jurisdictions to prioritize further within their jurisdictions.

Reviewer Guidance	Documentation	Submission Frequency
vaccination plans and additional evidence about how jurisdictions selected CWG and DIP for targeted vaccination during the early phase of COVID-19 vaccine availability. Plans must include at least one group based on CDC's COVID-19 Vaccination Program Interim Operational Guidance Jurisdiction Operations.	COVID-19 Vaccination Plans must be submitted as evidence. Jurisdictions must work closely with immunization program counterparts to support best practices and procedures for vaccine protocols. Collaboration with CWG and DIP must be reported and inclusion of nontraditional prioritized CWGs in the private sector, grocery chains, and other sectors must be documented.  Examples of acceptable evidence  COVID-19 vaccination plans.  AARs.  Incident corrective actions.	Satisfactory evidence meets the PHEP five-year exercise requirement to conduct an FE for CWG vaccination given a pandemic influenza scenario with a limited supply of vaccine.

Element	Data Entry Guidance	Significance
<ul> <li>VAC2.a-b Role determining prioritized populations for limited supply of COVID-19 vaccination</li> <li>a. At the start of vaccine availability and administration (Lead, Support, No Role),</li> <li>b. During the refinement of priority vaccination groups (Lead, Support, No role)</li> </ul>	VAC2.a Select the PHEP program staff role in determining prioritized CWG and DIP prior to vaccine authorization and distribution (March 2020–December 2020).  VAC2.b Select the PHEP program staff role and provide evidence documenting how public health refined vaccine priority groups. Expanding edibility required consideration for vaccine allocation shifts based on supply, demand, vaccine characteristics, and disease epidemiology. Evidence must account for shifts from the initial vaccine rollout and throughout the limited vaccine availability distribution (December 2020–May 2021).  Lead: Primary responsibility for funding and preparedness planning and/or response activities  Support: Shared funding and collaboration for preparedness planning and/or response activities	Initial vaccine supply increased incrementally throughout the pandemic. This required effective allocation and administration of vaccine to reduce pandemic-related morbidity and mortality.
VAC2.c Vaccine administration capacity (Lead, Support, No Role)  VAC2.d Equitable access to vaccine services (Lead, Support, No Role)	VAC2.c Select the PHEP program staff role in determining vaccine administration capacity, which is defined as the maximum achievable vaccination throughput regardless of public demand for vaccination. Considerations for calculating administration capacity include available vaccine providers, locations, and storage and handling capacity.  VAC2.d Select PHEP program staff role planning for equitable vaccine access across the jurisdiction. Equitable access requires information about populations within the jurisdiction and partners who are familiar with how these populations obtain health care and essential services.  Lead: Primary responsibility for funding and preparedness planning and/or response activities  Support: Shared funding and collaboration for preparedness planning and/or response activities  No role: No direct involvement in preparedness funding, planning, or response activities	

Reviewer Guidance	Documentation	Submission Frequency
VAC2.a-b Evidence must document the lead agency, public health or other, and substantiate the roles and responsibilities for identifying targeted CWG and DIP. Evidence must also support how the jurisdiction refined targeted vaccination for CWG and DIP based on vaccine availability, uptake, and epidemiologic data.	<ul> <li>VAC2.a-b Document how prioritized groups were identified prior to vaccine availability and as supply increased. Consideration for the process to refine targeted populations based on real-time feedback from partners and key stakeholders must also be presented. Jurisdictions must provide evidence of PHEPs role in creating and refining COVID-19 vaccination plans for CWG and DIP when vaccine supply was limited during the early phase of vaccine availability.</li> <li>If public health had no role, documentation must describe how prioritized populations were selected and refined throughout the campaign for the jurisdiction.</li> <li>Examples of acceptable evidence</li> <li>COVID-19 vaccination plans.</li> <li>Stakeholder communications.</li> <li>AARs.</li> <li>Incident corrective actions.</li> </ul>	
VAC2.c Calculation of administration capacity involves an inventory of both public and private vaccination settings, population estimates, and vaccine storage and handling capacity. Evidence must document consideration for the following when estimating vaccination capacity: number of existing provider locations, provider participation rate, storage capacity throughout the jurisdiction, and past administration capacity calculations for other vaccine (e.g., influenza).	<ul> <li>VAC2.c Estimates of vaccination capacity will yield the maximum achievable vaccination throughput for a designated period of time.</li> <li>Examples of Acceptable Evidence</li> <li>Population estimates for different CWG, DIP, and localities.</li> <li>Estimates of existing providers.</li> <li>Known vaccination locations.</li> </ul> VAC2.d Vaccination activities must be continuously monitored across all populations within the jurisdiction to support equitable access to COVID-19 vaccine while vaccine is in limited supply.	
VAC2.d Evidence must describe how vaccination coverage was monitored throughout the COVID-19 vaccination campaign and must address considerations for equitable vaccine access across the whole jurisdiction including CWG and DIP.	<ul> <li>Examples of Acceptable Evidence</li> <li>Plans to provide access to underserved populations.</li> <li>MOU with representatives from community groups.</li> <li>Maps or other information regarding identification and vaccine coverage of CWG and DIP.</li> </ul>	

Element	Data Entry Guidance	Significance
targeted vaccination plans with  a. Incident management stakeholders (Lead, Support, No Role)  b. Vaccine administrators (Lead, Support, No Role)  c. CWG employers for directed outreach (Lead, Support, No Role)  d. DIP community partners for culturally sensitive message development (Lead, Support, No Role),  e. DIP community partners to amplify directed outreach (Lead, Support, No Role)  vaccand  vaccand	AC3.a Select the PHEP program staff role developing and implementing messaging for cident management stakeholders regarding COVID-19 priority vaccination and current come availability. Incident management staff from both public health and partner encies must be considered.  AC3.b Select the PHEP program staff role in communicating with vaccine administrators. coine administrators might include public health staff, physicians, nurses, pharmacists, do other staff responsible for administering vaccine to targeted CWG and DIP.  AC3.c Select the PHEP program staff role engaging CWG employers, such as hospitals, not term health care facilities, and pharmacies, to identify, educate, and vaccinate enployees in targeted vaccination groups. CWG engagement must identify trusted sources and employees.  AC3.d Select the PHEP program staff role working with DIP community leaders and entrement to develop culturally sensitive messaging about eligibility for targeted vaccine estribution. Inclusion of DIP community partners knowledgeable about the targeted equilation's health care and other essential service utilization can help promote evaningful messaging to facilitate equitable vaccine dissemination.  AC3.e Select the PHEP program staff role collaborating with community partners to applify and disseminate public health messaging to targeted populations. Dissemination distribution of messages regarding the development, authorization, and distribution vaccines helps build public trust and confidence in vaccination. Strong partnerships the stakeholders can facilitate timely, accessible, and effective messaging. The Disabilities/ No coordinator or equivalent staff is often the PHEP point person for engagement with mmunity partners and trusted sources.  ad: Primary responsibility for funding and preparedness planning and/or response tivities	Pandemic vaccination planning requires collaboration between public health, external agencies, and community partners. Planning for communication with vaccine stakeholders and the public is essential for a successful vaccination campaign. Additionally, reaching intended vaccine recipients is essential to achieving high vaccination coverage.

Reviewer Guidance	Documentation	Submission Frequency
Evidence must document the lead agency, public health or other, and substantiate the roles and responsibilities for communicating targeted vaccination plans.  VAC3.a Communication evidence must identify how key incident management leaders	<b>VAC3.a-e</b> Clear and effective communication with multiple stakeholders is essential for a successful COVID-19	
were involved in message development and dissemination.  VAC3.b Evidence must document how information about vaccine development, safety,	vaccination campaign. Effective communication is timely and tailored for each intended audience.	
targeted groups, and availability was communicated with vaccine administrators, including health care personnel responsible for administering vaccine. Communication evidence must cover disseminating key considerations related to vaccine program implementation and updated messaging.	If public health had no role, documentation must describe how these activities were accomplished in the jurisdiction.	
<b>VAC3.c</b> Evidence about messaging to employers must document vaccine eligibility and describe engagement with targeted CWG regarding safety, effectiveness, availability,	<ul><li>Examples of Acceptable Evidence</li><li>COVID-19 vaccination plans.</li></ul>	
and targeted dissemination.  VAC3.d-e Jurisdiction must provide evidence regarding its role in identifying and	<ul><li>Pandemic communication plans.</li><li>Stakeholder communications.</li></ul>	
engaging community partners and trusted sources to integrate culturally appropriate messaging that is tailored to targeted communities and DIP. Messaging must be inclusive, respectful, and use non-stigmatizing, bias-free language.	<ul><li>AARs.</li><li>Incident corrective actions.</li></ul>	

Element	Data Entry Guidance	Significance
VAC4.a-k. Vaccine management and administration activities (Lead, Support, No Role)  a. Vaccine supply  b. Vaccine shipment  c. Vaccine transport  d. Vaccine storage and handling (including cold chain management)  e. DVC preparation and supplies  f. DVC locations  g. Vaccine preparation  h. Vaccine administration  i. Vaccine documentation  j. Vaccine adverse event tracking  k. Post DVC actions, documentation, or demobilization	VAC4.a-k Select the role that the PHEP program staff had for each of the vaccine management and administration activities. Distribution, administration, and tracking of vaccine required careful planning and implementation to make equitable vaccine available where needed.  Lead: Primary responsibility for funding and preparedness planning and/or response activities  Support: Shared funding and collaboration for preparedness planning and/or response activities  No role: No direct involvement in preparedness funding, planning, or response activities	The COVID-19 pandemic response was nationwide impacting local, state, territorial, and tribal governments. Pandemic influenza vaccine plans were adapted to accommodate the changing landscape given the COVID-19 pandemic. Cross-cutting plans drew upon jurisdictional knowledge and prior response planning to implement successful COVID-19 vaccination campaigns.

Reviewer Guidance	Documentation	Submission Frequency
<b>VAC4.a-k</b> Evidence must document the lead agency, public health or other, and substantiate the roles and responsibilities for each component of vaccine management and administration for the duration of the vaccination campaign.	<ul> <li>VAC4.a-k</li> <li>Examples of acceptable evidence</li> <li>COVID-19 vaccine planning.</li> <li>MOU or equivalent documentation of agreements for vaccine management.</li> <li>AAR or interim AAR documenting vaccine management.</li> </ul>	

Element	Data Entry Guidance	Significance
VAC4.I. Public health emergency preparedness and response capabilities supported COVID-19 vaccination efforts (select all)	Due to the scope and complexity of the development and allocation of the COVID-19 vaccine, special considerations regarding vaccine allocation, ordering, distribution, storage and handing, and inventory management were needed for a successful vaccination campaign.  VAC4.I Select all national preparedness capabilities that the jurisdiction leveraged to support the COVID-19 pandemic response. The COVID-19 response relied upon the underlying preparedness infrastructure to support the distribution and administration of a population-based vaccine campaign.	
VAC4.m. Monitored best practices for temporary, offsite, or satellite clinics (Lead, Support, No Role)	<b>VAC4.m.</b> Select PHEP role for monitoring best practice use for temporary, off-site, or satellite clinics. At least one Checklist of Best Practices for Vaccination Clinics Held at Satellite, Temporary, or Off-site Locations must be submitted as evidence when public health was in a lead or support role. If public health had no role, provide evidence that documents how the lead agency maintained oversight for storage, handling, and administration practices.	
	Evidence for additional considerations necessary during the COVID-19 pandemic, including social distancing, PPE use, and enhanced sanitation efforts, are encouraged.	
	<u>Lead</u> : Primary responsibility for funding and preparedness planning and/or response activities	
	<u>Support</u> : Shared funding and collaboration for preparedness planning and/or response activities	
	No role: No direct involvement in preparedness funding, planning, or response activities	

Reviewer Guidance	Documentation	Submission Frequency
<b>VAC4.</b> I A successful vaccination campaign involves elements from multiple preparedness capabilities. Jurisdictions must provide evidence of plans used to support and sustain the vaccination campaign.	<b>VAC4.I-m</b> Evidence must document how each selected capability was integrated into COVID-19 vaccination planning and implementation. Evidence of pandemic plans that supported the campaign rollout and sustainment are required.	
<b>VAC4.m</b> Checklist of Best Practices for Vaccination Clinics Held at Satellite, Temporary, or Off-site Locations follows CDC guidelines and best practices for patient safety and vaccine effectiveness including vaccine shipment, transport, storage, handling, preparation, administration, and documentation. Evidence must document alignment with federal guidance; administration must also comply	Provide evidence for aspects of vaccine management for which public health had a lead or support role. If public health had no role in certain aspects, provide evidence to document oversight for those activities.  Examples of Acceptable Evidence	
with any provisions outlined in the EUAs and CDC recommendations.  At least one checklist must be submitted as evidence when PHEP is in the lead or support role. Otherwise, if PHEP had no role, evidence must describe how vaccination clinics held at satellite, temporary, or off-site locations were supervised.	<ul> <li>AARs.</li> <li>Incident corrective actions.</li> <li>Checklist of Best Practices for Vaccination Clinics Held at Satellite, Temporary, or Off-site Locations (one checklist required at a minimum).</li> </ul>	

Element	Data Entry Guidance	Significance
VAC5.a-d Vaccine Administrators  a. Recruitment (Lead, Support, No Role)  b. Credentialing (Lead, Support, No Role)  c. Training (Lead, Support, No Role)  d. Safety and Health Monitoring   (Lead, Support, No role)	VAC5.a-d Select the PHEP role for each element. Volunteer management is the ability to coordinate with emergency management and partner agencies to identify, recruit, register, verify, train, and engage volunteers to support the jurisdictional public health agency's preparedness, response, and recovery activities during pre-deployment, deployment, and post-deployment.  Volunteers can include both routine and surge staff for vaccine administration and for oversight purposes all vaccine administrators must be credentialed. Training vaccine administrators in appropriate administration of COVID-19 vaccine includes education about proper dosage, storage, and handling.  Lead: Primary responsibility for funding and preparedness planning and/or response activities  Support: Shared funding and collaboration for preparedness planning and/or response activities  No role: No direct involvement in preparedness funding, planning, or response activities	Rapid vaccine administration requires planning to identify, recruit, credential, and train vaccine providers to administer vaccine. The number and location of vaccine providers likely shifted as vaccine supply increased and eligibility expanded. Recruitment of vaccine providers from multiple settings can support equitable access to vaccines. Inclusion of surge staffing, or nontraditional vaccination partners, also requires additional credentialing and training for proper oversight and administration of vaccine.
<b>VAC5.e</b> Vaccination administrators were recruited from (select all)	VAC5.e Select all locations that providers were recruited from to maximize and provide accessible vaccination services to CWG and DIP. During the COVID-19 pandemic response, a network of trained, technically competent COVID-19 vaccination providers in accessible settings was  critical to the COVID-19 vaccination campaign. Jurisdictions were encouraged to leverage providers at central locations that served a broad area.	

Reviewer Guidance	Documentation	Submission Frequency
VAC5.a-e Engaging vaccination administrators and providing proper training, credentialing, and monitoring the health and safety are critical for a successful COVID-19 vaccination program. Jurisdictions were encouraged to engage with both traditional and nontraditional vaccine providers in multiple settings to maximize the number of individuals administering vaccine equitably across the jurisdiction. Review evidence for documentation about recruitment, credentialing, and training related to standardized vaccine administration including:	VAC5.a-e Evidence must address considerations for appropriate level of safety monitoring and health surveillance for volunteers based on identified risks, roles, and subject matter expert recommendations.  If public health had no role, evidence must document how the activity was managed.  Examples of Acceptable Evidence  Vaccine providers were recruited from multiple entities. Examples include:	
<ul> <li>eligible populations for each authorized vaccine,</li> </ul>	<ul> <li>Large hospitals or health care systems.</li> </ul>	
<ul> <li>vaccine-specific storage and handling,</li> </ul>	<ul> <li>Pharmacies and other commercial partners.</li> </ul>	
<ul> <li>appropriate vaccine administration,</li> </ul>	<ul> <li>Occupational health care settings.</li> </ul>	
<ul><li>vaccination documentation and reporting,</li><li>vaccine wastage procedures, and</li></ul>	<ul> <li>University or technical schools training medical, pharmacy, or nursing students.</li> </ul>	
adverse event reporting.	<ul> <li>MOU, executive order, or other appropriate evidence of recruitment strategy.</li> </ul>	
	• Staffing plans for vaccine implementation.	
	<ul> <li>Documentation of completed required trainings for COVID-19 vaccine administration.</li> </ul>	
	<ul> <li>Credentialing process for traditional and nontraditional vaccine administrators.</li> </ul>	

Element	Data Entry Guidance	Significance
VAC6.a COVID-19 Vaccination Activities	VAC6.a Select how well the vaccination activity was performed with	In May 2021, the President of
a. Vaccine supply	respect to obtaining the targeted vaccination goal, regardless of the public health role (VAC4.a-k). Documenting performance will help	the United States set a target to vaccinate 70 percent of U.S. adults
b. Vaccine shipment		by July 4, 2021. The 70% goal was seen by federal health officials as a
c. Vaccine transport	actions.	crucial step toward obtaining herd
d. Vaccine storage and handling (including cold chain management)	in the co	immunity, when enough people in the community have antibodies against a specific disease.
e. DVC preparation and supplies (equipment)		
f. DVC locations		
g. Vaccine preparation		
h. Vaccine administration staff (personnel resources)		
i. Vaccine documentation (monitoring and tracking)		
j. Vaccine adverse event tracking		
k. Post DVC actions, documentation, or demobilization		
VAC6.I COVID-19 Vaccination Campaign Strength	Create an observation statement for each vaccination activity that was performed without challenges or adequately (VAC6.a-k) when public health was in a lead role (VAC4.a-k). The statement should reflect a successful response action or attribute.	Evaluation and documentation of achievements validate the preparedness capability and follow best HSEEP principles.
<b>VAC6.m</b> COVID-19 Vaccination Campaign Area for Improvement	Create an observation statement for each vaccination activity that was performed with major challenges or was not able to be performed (VAC6.a-k) when public health was in a lead role (VAC4.a-k). The statement should clearly describe the problem or gap; it should not include a recommendation or corrective action.	Analyzing and identifying areas for improvement will help focus corrective actions and follow best HSEEP principles.
<b>VAC6.n</b> COVID-19 Vaccination Campaign Root Cause Analysis	Provide a root cause analysis or a summary statement about why the vaccination activity was not fully achieved and cite relevant pages to align statements when referencing the document library for supporting evidence.	Root cause analysis identifies the most basic causal factor for why an expected action did not occur or was not performed as expected.

Reviewer Guidance	Documentation	Submission Frequency
<b>VAC6.I-n</b> Review statements for clarity and conclusions. Conclusions must align with strengths, findings, and corrective actions documented in submitted evidence. Statements should help improve existing pandemic plans and prevent or reduce morbidity and mortality from public health incidents whose scale, rapid onset, or unpredictability stresses the public health and health care systems.		

### **Anthrax Distribution Full-scale Exercise (FSE) (DST)**

Element	Data Entry Guidance	Significance
a. Start date and time, b. End date and time, bi. Exercise completion time, c. RSS facility setup (yes or no): ci. RSS security participating, cii. RSS security participating, d. Number of sites receiving MCMs (include any RDS/LDS, open PODs, closed PODs, health care), e. Number of transportation assets mobilized, ei. Types of transportation assets mobilized, f. Backup transportation used (yes or no), fi. if yes, describe inject used to activate backup transport during an incident, g. Procedures for cold chain management (yes or no), gi. if yes, describe how cold chain management was exercised or used, h. Security plans were demonstrated in the following distribution phases (select all that apply), i. Date and time federal assets requested, ii. Date and time federal assets received at RSS facility	Demonstrate jurisdiction's ability to carry out an antibiotic distribution campaign in response to an aerosolized anthrax event.  DST1.a-b Enter the start and end date and times of the RSS facility setup if different from the information recorded for the overall activity.  DST1.b.i Completion time is calculated based on difference between exercise start and end date and time.  DST1.c Follow guidance for FSD1.a-e. At least one RSS must be activated for this FSE. Activating both primary and backup RSS facilities is highly encouraged.  DST1.ci-ii Follow guidance for SNA1.a-j and enter information for all staff who participated in the exercise. Distribution lead, logistics lead, RSS lead, security coordinator, and DEA registrant are required participants.  DST1.d Provide the total number of sites that receive materiel directly from the RSS facility including RDS, LDS, or others. If no intermediate sites participate, enter "0."  DST1.e-ei Transportation assets ned to be exercised or used in an incident at least once every five years to test capacity and availability. Provide total number of vehicles used for distribution to PODs and intermediate distribution sites. Describe type of vehicles used for distribution to PODs and intermediate distribution sites. Number and load capacity of transportation assets should align with exercise objectives.  DST1.f-fi If backup transportation is used, briefly describe the inject used to exercise backup transport or the situation requiring use of backup transport during an incident.  DST1.g-gi Cold chain management capability needs to be exercised or used in an incident at least once every five years to test capacity, and temperature-control during transport and storage.  DST1.h Security plans must be exercised once every five years. Select distribution phases during which security plans were exercised.	HSEEP progressive exercise principles include various types of operations-based exercises including the FSE. It is designed to test and evaluate capabilities and function in a realistic, real-time environment. At this level of exercise, movement of resources, partner roles and responsibilities are performed rather than discussed as in a TTX.

Element	Data Entry Guidance	Significance
<ul> <li>j. RSS facility estimate of warehouse processing time,</li> <li>k. Total time for distribution (from RSS site to local site)</li> </ul>	<b>DST1.j-ki</b> Enter start and end date and time. Activities occurring during this time must include unloading and staging assets, generating pick lists for all identified receiving locations in the exercise, and loading of transportation assets at the RSS	
<ul><li>ki. RSS warehouse processing completion time.</li><li>I. Date and time the first MCM assets leave the RSS site to the first local site.,</li></ul>	warehouse. <b>DST1.I-mi</b> Provide date and time the first MCM assets leave the RSS site and the date and time when the last MCM assets arrive at the last local site expecting delivery.	
m. Date and time the first MCM assets leave the RSS site to the last local site		
mi. Total distribution completion time.		

Reviewer Guidance	Required Documentation	Submission Frequency
Verify accuracy of the data entry.  DST1.a-b If more than one EOC is activated during FSE, review all applicable start date and times. Follow reviewer guidance for OPS1.c.  DST1.bi Completion time is calculated based on difference between exercise start and end date and time.  DST1.c-cii At least one RSS site must be activated for FSE credit. Follow reviewer guidance for FSD1.a-e and SNA1.a-j. Distribution lead, logistics lead, RSS site lead, security coordinator, and DEA registrant are required participants.  DST1.d Depending on exercise objectives and the distribution plan, intermediate sites may not be used. Review evidence for accuracy of reported data.  DST1.e-ei Transportation asset numbers and type must match distribution plans and reported data must align. See CAP9 guidance. Also review to ensure the AAR transportation assets align with exercise objectives. If transportation was inadequate, this must be documented as an area for improvement.  DST1.f-fi If backup transportation is used, verify the inject.  DST1.g-gi Review cold chain management; exercise objectives must align with planning documentation per CAP9.6a-c. Cold chain management must describe methods for storage type, capacity, and temperature-control during transport and storage. If cold chain management was inadequate, this must be documented as an area for improvement.  DST1.h Security plans must be exercised once every five years. Review evidence to document security plan objectives were exercised for the distribution phases selected.	<ul> <li>Examples of Acceptable Evidence <ul> <li>AARs.</li> <li>Incident corrective actions.</li> </ul> </li> <li>Training plans with exercise participation included.</li> </ul>	At a minimum, submit once every five years.

Reviewer Guidance	Required Documentation	Submission Frequency
<b>DST1.i-iii</b> Federal assets must be requested. The current target for receipt of federal MCM assets is within six hours of a request. If delivery exceeded the six-hour window, this must be documented as an area for improvement.		
<b>DST1.j-ki</b> Review the warehouse processing. The estimated time measures the unloading and staging of assets, number of staff and time to generate pick lists for requested material and loading of all transportation assets for delivery to all activated receiving sites. If warehouse processing was inadequate, this must be documented as an area for improvement.		
<b>DST1.I-mi</b> Review total time for warehouse processing per DST1.i and assets to arrive at identified receiving sites. Target time should be 12 hours or less from the overall processing at the warehouse to the last local receiving site. If warehouse processing was inadequate or more than 12 hours, this must be documented as an area for improvement.		

### Anthrax: Dispensing FSE (DSP)

Element	Data Entry Guidance	Significance
<ul> <li>a. Public health responders used to run PODs/DVCs (yes or no),</li> <li>b. Staff received initial prophylaxis as part of exercise or incident (yes or no),</li> <li>c. SMEs involved (select all that apply), and</li> <li>d. PODs/DVCs participating in exercise or incident.</li> </ul>	Demonstrate jurisdiction's ability to carry out an antibiotic distribution campaign in response to an aerosolized anthrax event.  DSP1.a Indicate responder participation in POD operations.  DSP1.b Indicate whether the staff received actual prophylaxis as part of exercise.  DSP1.c Select all SMEs involved in planning or the exercise. If the activity is an incident or an event, select all SMEs who were consulted or involved.  DSP1.d Indicate all PODs/DVCs (open/closed) included in the exercise or incident. POD names must match information entered in CAP8.5.	HSEEP progressive exercise principles include various types of operations-based exercises including the FSE. It is designed to test and evaluate capabilities and function in a realistic, real-time environment. At this level of exercise, movement of resources, partner roles and responsibilities are performed rather than discussed as in a TTX.

Reviewer Guidance	Documentation	Submission Frequency
Verify accuracy of the data entry.	Examples of Acceptable Evidence	At a minimum, submit once
<b>DSP1.a</b> Review evidence for whether POD staffing supported the exercise functions and	• AARs.	every five years.
objectives. If staffing was inadequate, this must be documented as an area for improvement. <b>DSP1.b</b> Review exercise objectives and playbook for information about whether actual	<ul> <li>Attendance logs for assessment or planning meetings.</li> </ul>	
administration of prophylaxis was planned. If exercised, determine whether issues must be addressed in the action plan for improvement.	<ul> <li>Example messages developed during incident/exercise.</li> </ul>	
<b>DSP1.c</b> For all SMEs involved, verify role to extent possible by reviewing submitted evidence.	<ul> <li>Incident corrective actions.</li> </ul>	
<b>DSP1.d</b> Review PODs/DVCs included in the exercise or incident. Encourage rotation of PODs/DVCs use for exercises overtime.	<ul> <li>Training/evaluation plans with exercise participation included.</li> </ul>	

Element	Data Entry Guidance	Significance
<b>DSP2.a-c</b> For each POD	Demonstrate jurisdiction's ability to carry out an antibiotic	HSEEP progressive exercise principles
a. Name of POD1,	distribution campaign in response to an aerosolized anthrax event.	include various types of operations- based exercises including the FSE.
b. Security staff exercised for POD1 (yes or no)	<b>DSP2.a-d</b> Complete for at least two PODs/DVCs.	It is designed to test and evaluate capabilities and function in a realistic,
bi. if yes, number of security staff who participated,	Follow guidance for FSD1a-f, SAD1.a-h, SNA1.a-i, DTD1.a-j, and	real-time environment. At this level
c. Name of POD2,	WDT3.b to complete requirements for FSE credit.	of exercise, movement of resources, partner roles and responsibilities are
d. Security staff exercised for POD1 (yes or no, and		performed rather than discussed, as in a TTX.
di. if yes, number of security staff who participate.		<b>3</b>

Reviewer Guidance	Documentation	Submission Frequency
Verify accuracy of the data entry. <b>DSP2.a-c</b> Verify accuracy of POD detail and alignment with CAP8.5.  Follow guidance for FSD1a-f, SAD1.a-h, SNA1.a-i, DTD1.a-j, and PAR1-2 to complete review for FSE credit. At least two PODs must be exercised and at least <b>three</b> accommodations (WDT3.b) must be included for FSE credit; if not, this must be documented as an area for improvement.	<ul> <li>Examples of Acceptable Evidence</li> <li>AARs.</li> <li>Attendance logs for assessment or planning meetings.</li> <li>Example messages developed during incident/exercise.</li> <li>Incident corrective actions.</li> <li>Training/evaluation plans with exercise participation included.</li> </ul>	At a minimum, submit once every five years.

### Pandemic Influenza: FSE (PAN)

Element	Data Entry Guidance	Significance
a. Community Resilience, b. Incident Management, c. Information Management, d. Countermeasures and Mitigation, di. NPI dii. Responder Safety and Health e. Surge Management, and f. Biosurveillance. fi. Public Health Laboratory Testing fii. Public Health Surveillance and Epidemiological Investigation	Demonstrate jurisdiction's ability to exercise or respond to an actual pandemic in each of the domains described in the <u>Public Health Emergency Preparedness and Response Capabilities</u> .  National Standards for State, Local, Tribal, and Territorial Public Health. For each domain (PAN1.a-f), provide substantive evidence that demonstrates implementation of applicable activities given the exercise objectives or the response context.  PAN1.a Evidence must illustrate the pandemic exercise or response reinforced Community Resilience by demonstrating a minimum application of Capability 1: Community Preparedness or Capability 2: Community Recovery principles. Documentation must show how prioritized populations, those potentially disproportionality impacted, were accommodated during the response.  Evidence from the exercise or incident must include at a minimum one example from the list below.  Evidence about how faith-based organizations, community-based organizations, racial and ethnic minority groups, schools and childcare, retirement communities, correctional populations, tribal communities, or other identified AFN populations were included.  Evidence that transportation assets were used to support the needs of residents with AFN. See CAP1.2.  Evidence that a trusted spokesperson or equivalent representing AFN partners participated in the exercise or incident and delivered public health messages. See CAP1.3.  Evidence that availability of public health, environmental health, or mental/ behavioral services was provided during the exercise or incident. See CAP2.1a-f.  Evidence that the public was notified about available services during the exercise or incident. See CAP2.2.  PAN1.b Evidence must illustrate the Incident Management domain by demonstrating Capability 3: Emergency Operations Coordination was sustained during the pandemic exercise or response. The health department must participate in the exercise or be substantially involved in a pandemic response incident with public health implications. See OP51.a-i.  Ev	HSEEP progressive exercise principles include various types of operations-based exercises including the full-scale exercise. It is designed to test and evaluate capabilities and function in a realistic, real-time environment. At this level of exercise, movement of resources, partner roles and responsibilities are performed rather than discussed as in a TTX.  The capability standards are organized into six domains and two tiers. Tier 1 capability standards form the foundation for public health emergency preparedness and response. Tier 2 capability standards are more crosscutting, and development relies upon having Tier 1 capability standards established in collaboration with external partners and stakeholders. Demonstrating capability function is the core emphasis for the pandemic FSE.

Element	Data Entry Guidance	Significance
	<ul> <li>Documented activities for incident command management and staffing such as staff training and mobilization, emergency resource procurement, or task tracking was implemented during the exercise or maintained for a minimum of two weeks during an incident. See CAP3.5a-d.</li> </ul>	
	Documentation that COOP plans were implemented. See CAP3.6a-d.	
	PAN1.c Evidence must illustrate the Information Management domain by demonstrating the pandemic exercise or the response maintained Capability 4: Emergency Public Information Warning or Capability 6: Information Sharing.	
	Evidence from the exercise or incident must include at a minimum <b>one</b> example from the list below.	
	The establishment or participation in a JIC. See CAP4.2a-c.	
	<ul> <li>The ability to develop, coordinate, and disseminate information, alerts, warnings, and notifications to the public and incident management personnel was demonstrated during the exercise or response. See CAP4.3a-c.</li> </ul>	
	• Public or media inquiries were addressed during the exercise or incident. See CAP4.4a-b.	
	<ul> <li>Partners were engaged in key communications during the exercise or incident. See CAP6.1a-b and PPS1.</li> </ul>	
	<ul> <li>Information about situational awareness among multijurisdictional (federal, state, local, tribal, or territorial levels) or multidisciplinary partners including the private sector were exchanged during the exercise or response. See CAP6.2a-c.</li> </ul>	
	PAN1.d-dii Evidence must illustrate the Countermeasures and Mitigation domain by demonstrating the pandemic exercise or the response maintained evidence of Capability 11: Nonpharmaceutical interventions (NPI) (required).	
	<ul> <li>Document implementation of isolation, quarantine, movement restrictions, travel advisories, social distancing, closures, or other mitigation strategies the jurisdiction supported, coordinated, or led during the exercise or incident. See CAP11.1a-d.</li> </ul>	
	<ul> <li>Document how mitigation strategies were monitored during the exercise or incident CAP11.1a-d.</li> </ul>	
	<ul> <li>Document how partners were engaged to support mitigation strategies during the exercise or incident. See CAP11.2.</li> </ul>	

Element	Data Entry Guidance	Significance
	Additional evidence for <b>Countermeasures and Mitigation</b> may include examples from Capability 14: Responder Safety and Health ( <b>optional</b> ) the list below.	
	<ul> <li>Documentation that responder activity included information about potential hazards and risks.</li> <li>See CAP14.1a-c.</li> </ul>	
	<ul> <li>The health and safety of responders were monitored during the exercise or incident. See CAP14.1a-c.</li> </ul>	
	<ul> <li>Evidence that responders received PPE training and supplies during the exercise or incident. See CAP14.2a-b.</li> </ul>	
	<ul> <li>Documentation about responder activity including eligibility verification including screenings and countermeasures considerations. See CAP14.3a-c.</li> </ul>	
	Evidence from the pandemic FSE exercise or incident might also meet criteria for additional five-year program requirements including the DSP FSE, DST FSE, and CWG FE Select the associated five-year FSE program requirements to submit evidence that fully demonstrates Capability 8: Medical Countermeasure Dispensing and Administration or Capability 9: Medical Materiel Management and Distribution.	
	<ul> <li>Select OPS2.m if the pandemic exercise or incident meets the criteria for vaccinating CWG during a pandemic.</li> </ul>	
	<ul> <li>Select OPS2.n or OPS2.o if the pandemic exercise or incident meets the criteria for distribution or dispensing, respectively.</li> </ul>	
	PAN1.e Evidence must illustrate the pandemic exercise or response reinforced the Surge Management domain by demonstrating the pandemic exercise or response reinforced Capability 5: Fatality Management, Capability 7: Mass Care, Capability 10: Medical Surge, or Capability 15: Volunteer Management.	
	Evidence from the exercise or incident must include at a minimum <b>one</b> example from the list below.	
	Use of EDRS to share mortality information. See CAP5.1a	
	• Issuance of death certificates or identification of interim sites for human storage. See CAP5.1b-d	
	• Use of surveillance and mortality reporting to share information with partners. See CAP5.2a-c	
	<ul> <li>Collection and dissemination of antemortem data to support victim identification or family notification. See CAP5.3a-c and CAP10.4.</li> </ul>	
	<ul> <li>Congregate site safety monitoring including food service, potable water, climate and waste management, and provision of health care services. See CAP7.1a-g</li> </ul>	
	<ul> <li>Accommodations for AFN populations in congregate settings. See CAP7.2.</li> </ul>	
	Staffing surge to support clinical operations. See CAP10.1a-b.	

Element	Data Entry Guidance	Significance
	Implementation of CSC. See CAP10.2.	
	<ul> <li>Collaboration between public health and health care sectors. See CAP10.3a-f.</li> </ul>	
	• Evidence of volunteer management during the exercise or incident. See CAP15.1a-i.	
	<ul> <li>Use of ESAR-VHP or equivalent system. See CAP15.2a-d.</li> </ul>	
	PAN1.fi-fii Evidence must illustrate the pandemic exercise or response reinforced the Biosurveillance domain by demonstrating the pandemic exercise or response reinforced Capability 12: Public Health Laboratory Testing and Capability 13: Public Health Surveillance and Epidemiological Investigation capabilities (examples of both are required).	
	Evidence from the exercise or incident must include at a minimum <b>one</b> example from Public Health Laboratory Testing and <b>one</b> from Public Health Surveillance and Epidemiological Investigation.	
	PAN1.fi Public Health Laboratory Testing	
	<ul> <li>Implementation of standard or novel detection methods given the pandemic scenario or incident.</li> </ul>	
	<ul> <li>Implementation of testing prioritization for the pandemic strain.</li> </ul>	
	<ul> <li>Use of novel collection methods like rapid test sites or drive-through facilities in communities, schools, workplaces, and health care settings.</li> </ul>	
	Implementation of laboratory COOP or surge plans.	
	Rapid result reporting to stakeholders.	
	PAN1.fii Public Health Surveillance and Epidemiological Investigation	
	<ul> <li>Case surveillance includes pertinent demographic, clinical, and epidemiologic characteristics for the pandemic disease.</li> </ul>	
	<ul> <li>Reporting and dissemination of surveillance information to stakeholders. See CAP13.2 and CAP13.3a-b.</li> </ul>	
	<ul> <li>Reporting and dissemination of epidemiological investigations to stakeholders. See CAP13.1a-d and CAP13.5a-b.</li> </ul>	

Review evidence for the pandemic influenza FSE starting with data submitted about the exercise or incident. See Ops1a; At a minimum, substantive evidence with corresponding areas for improvement must be provided for each domain; that is, evidence must address each sub-element PAN1.a-e. However, the Biosurveillance domain (PAN1.f) requires two examples, one for Capability 13: Public Health Laboratory Testing and one for Capability 13: Public Health Laboratory Testing and one for Capability 13: Public Health Laboratory Testing and one for Capability 13: Public Health Surveillance and Epidemiological Investigation.  PAN1.a Evidence must document inclusion of accommodations to address health equity for the whole population equity are not documented, this must be included as an area of improvement.  PAN1.b At a minimum, the health department must be activated and have a substantial role in a pandemic FSE program requirement. See OPS1.j. Beyond documenting the public health role in the EOC activation, evidence must document scalable incident management principles for staffing and training (just-in-time for responders) consistent with NIMS principles.  PAN1.a Evidence must document communications trategies for timely and accurate information flow were implemented during the exercise or incident. Emphasis on partner communications, particularly AFN partners; is required.  PAN1.di-dii Evidence must demonstrate how NPIs were exercised or applied in a pandemic response. Isolation and quarantine are enacted to prevent secondary exposure to people who have or may have a contagious disease. Isolation separates sick people with a quarantinable communicable disease from people who are not sick. Quarantine separates and restricts the movement of people who were exposed to a contagious disease. Isolation and to see if they become sick. See legal Authorities for Isolation and to see if they become sick. See legal Authorities for Isolation and
Quarantine. Evidence must describe how isolation or quarantine long-term health care facilities; correctional institutions; tribal

Reviewer Guidance	Documentation	Submission Frequency
Evidence documenting Capability 14: Responder Safety and Health must demonstrate protective actions for public health and other emergency responders during pre-deployment, deployment, and post-deployment and should address risk-specific training and monitoring given the nature of the pandemic exercise or response.  Evidence from the pandemic FSE exercise or incident might also meet criteria for additional five-year program requirements including the DSP FSE, DST FSE, and CWG FE. See also DSP1-2, DST1a-j, and CWG1-3.  PAN1.e Public health must identify and address potential shortages that require surge support during a pandemic. Evidence must describe surge management and illustrate how allocation decisions under conditions of extreme scarcity and urgent need was accomplished. Evidence must support maintenance of essential services and augmented emergency health care functions given an increased demand for supplementary staff and resources such as PPE due to the pandemic exercise or response.  PAN1.fi-fii The Biosurveillance domain requires evidence for both Capability 12: Public Health Laboratory Testing and Capability 13: Public Health Surveillance and Epidemiological Investigation.  Evidence must demonstrate continuity of laboratory services, including prioritization for processing samples related to the pandemic surge, and information exchange process among key public health and health care stakeholders. Evidence must also describe surveillance monitoring, reporting, investigations (contact tracing), and infection prevention and control protocols.	PAN1.di-dii NPI toolkits, guidance (if adapted from CDC materials or developed by the jurisdiction), health department drive-through test sites (staffing, coordination, messaging); PPE allocations; ICS Forms: ICS Form 208, Safety Message-Plan (v3). pdf, ICS Form 208HM, Site Safety and Control Plan (v3).pdf.  PAN1.e Fatality management: evidence of coordination with the medical examiner/coroner (ME/C) for investigations or electronic death records; mass care evidence: shelter provisions for health screenings, coordination with homeless service providers, or mental/behavioral outreach or services; health care surge evidence: mobilization of medical surge personnel, activation of alternate care facilities, support for additional health care services, resources, or mutual aid such as augmenting requests for medicines, vaccines, ancillary supplies, ventilators, and PPE to health care facilities; volunteer evidence: management protocols that address recruitment, credentialing, deployment, and monitoring of safety and health.  PAN1.fi-fii Biosurveillance evidence: pandemic protocols, expanded capacity, processing time; and protocols for contact tracing, surveillance reports, infection prevention and control; and examples of surveillance and epidemiological investigations for travel-associated exposures, homeless populations, or manufacturing facilities.	

### Pandemic COVID-19 Incident Response (RSP)

Element	Data Entry Guidance	Significance
RSP1.a-d COVID-19 Pandemic Response: Community Resilience  a. Transportation assets supported the needs of disproportionately impacted populations (DIPs) or residents with access and functional needs (AFN)AFN or DIPs,  b. Equity officer (or equivalent) staffed during the response  c. Mental/behavioral health services provided to the community, and  d. Notifications about available public health services provided during the response.	Demonstrate jurisdiction's ability to respond to an actual pandemic in each of the domains described in the Public Health Emergency Preparedness and Response Capabilities: National Standards for State, Local, Tribal, and Territorial Public Health. For each domain provide substantive evidence that demonstrates implementation of applicable activities given the COVID-19 response actions.  RSP1.a-d Evidence must illustrate how the pandemic response reinforced Community Resilience by demonstrating a minimum application of Capability 1: Community Preparedness or Capability 2: Community Recovery principles. Documentation must show how prioritized populations, those potentially disproportionality impacted, were accommodated during the response.  Evidence from the incident must align with the selected answer choice.	The capability standards are organized into six domains and two tiers. Tier 1 capability standards form the foundation for public health emergency preparedness and response. Tier 2 capability standards are more crosscutting, and development relies upon having Tier 1 capability standards established in collaboration with external partners and stakeholders.  Demonstrating capability function during a national pandemic response is the core emphasis of reporting incident response activities.

Reviewer Guidance	Documentation	Submission Frequency
RSP1.a-b Evidence must document inclusion of accommodations to address health equity for the whole population throughout the response. If considerations for CMIST and whole population equity are not documented, this must be included as an area of improvement.  RSP1.c-d State health departments must document the process for coordination of public health services with applicable agency and community partners throughout the response. Evidence must also document states have awareness about the local process for coordination and outreach.	<ul> <li>Examples of Acceptable Evidence</li> <li>How faith-based organizations, community-based organizations, racial and ethnic minority groups, schools and childcare, retirement communities, correctional populations, tribal communities, or other identified AFN populations were included.</li> <li>Transportation assets were used to support the needs of residents with AFN. Transportation assets include PHEP-defined resources that are owned, contracted, or supported by partner MOUs. Transportation resources are used to provide direct support to individuals who may lack access to personal transportation, who are unable to drive due to decreased or impaired mobility that may come with age or disability, temporary conditions, injury, or legal restriction as defined by CMIST. Residential need is defined broadly and across all phases of the response including to support health care and vaccination access. See CAP1.2.</li> <li>Trusted spokesperson or equivalent representing AFN/DIP partners participated in the incident and delivered public health messages. See CAP1.3.</li> <li>Availability of public health, environmental health, or mental/behavioral health services during the incident. See CAP2.1a-f.</li> <li>Public notifications about available services made during the incident. See CAP2.2.</li> </ul>	COVID-19 pandemic incident response satisfies program requirement for an FSE, which must be submitted once every five years at a minimum.

Element	Data Entry Guidance	Significance
<b>RSP1.e</b> COVID-19 Pandemic Response: Community Resilience Strength	Create an observation statement focused on an aspect of a capability within this domain that was performed without challenges or adequately. The statement should reflect a successful response action or attribute.	Evaluation and documentation of achievements validate the preparedness capability and follows HSEEP principles.
<b>RSP1.f</b> COVID-19 Pandemic Response: Community Resilience Area for Improvement	Create an observation statement focused on an aspect of a capability within this domain that was performed with major challenges or was not able to be performed. The statement should clearly describe the problem or gap; it should not include a recommendation or corrective action.	Analyzing and identifying areas for improvement will help focus corrective actions and follows HSEEP principles.
<b>RSP1.g</b> COVID-19 Pandemic Response: Community Resilience Root Cause Analysis	Provide a root cause analysis or a summary statement about why the capability was not fully achieved.	Root cause analysis identifies the most basic causal factor for why an expected action did not occur or was not performed as expected.

Reviewer Guidance	Documentation	Submission Frequency
<b>RSP1.e-g</b> Review statements for clarity and conclusions. Conclusions must align with strengths, findings, and corrective actions documented in submitted evidence. Statements should help improve existing plans and prevent or reduce morbidity and mortality from public health incidents whose scale, rapid onset, or unpredictability stresses the public health and health care systems.		

Element	Data Entry Guidance	Significance
<b>RSP2.a-e</b> COVID-19 Pandemic Response: Incident Management  a. Public health EOC supported the response,	Demonstrate jurisdiction's ability to respond to an actual pandemic in each of the domains described in the <u>Public Health Emergency Preparedness and Response Capabilities: National Standards for State, Local, Tribal, and Territorial Public Health</u> . For each domain provide	
b. ICS structure maintained,	substantive evidence that demonstrates implementation of applicable activities given the COVID-19 response actions.	
c. Additional personnel, materiel, or assets secured,	Evidence must illustrate the <b>Incident Management</b> domain by demonstrating <b>Capability 3: Emergency Operations Coordination</b>	
d. Administrative preparedness, and	was sustained during the COVID-19 pandemic response.	
e. COOP plan implemented.	Evidence from the incident must align with the selected answer choice.	
	<b>Performed without Challenges:</b> Tasks associated with the activity were completed in a manner that achieved the objective(s) and did not negatively impact the performance of other activities. Performance of this activity did not contribute to additional health /or safety risks for the public or for emergency workers, and it was conducted in accordance with applicable plans, policies, procedures, regulations, and laws.	
	Performed Adequately (with Some Challenges): Tasks associated with the response activity were completed in a manner that achieved the objective(s) and did not negatively impact the performance of other activities. Performance of this activity did not contribute to additional health or safety risks for the public or for emergency workers, and it was conducted in accordance with applicable plans, policies, procedures, regulations, and laws. However, opportunities to enhance effectiveness and/or efficiency were identified.	
	<b>Performed with Major Challenges:</b> Tasks associated with the response activity were completed in a manner that achieved the objective(s), but some or all of the following were observed: a negative impact on the performance of other activities; additional health or safety risks for the public or for emergency workers; or, was not conducted in accordance with applicable plans, policies, procedures, regulations, and laws.	
	<b>Unable to Perform:</b> Tasks associated with the response activity were not performed in a manner that achieved the objective(s).	
	<b>Not Applicable:</b> Tasks were not associated with the response activity.	

Reviewer Guidance	Documentation	Submission Frequency
RSP2.a-e At a minimum, the health department must be activated and have a substantial role throughout the pandemic response. Beyond documenting the public health role in the EOC activation, evidence must document scalable incident management principles for staffing and training (just-in-time for responders) consistent with NIMS principles. Evidence related to the activation must include any relevant statutes or authorities that defined the circumstances, triggers, and dictated levels of action including securing additional staffing and emergency resources if required. Review administrative preparedness plan and supporting evidence to verify degree of challenge statements, See RSP2.f-h.	<ul> <li>Examples of Acceptable Evidence</li> <li>Documentation that additional personnel or assets were acquired during the incident. See CAP3.4.</li> <li>Documented activities for incident command management and staffing such as staff training and mobilization, emergency resource procurement, or task tracking for the incident response. See CAP3.5a-d.</li> <li>Administrative preparedness plan (required). See RSP2.f-h.</li> <li>Documentation that COOP plans were implemented. See CAP3.6a-d.</li> </ul>	

Element	Data Entry Guidance	Significance
<b>RSP2.f</b> COVID-19 Pandemic Response: Incident Management Strength	Create an observation statement focused on administrative preparedness (required) or another aspect of a capability within this domain that was performed without challenges or adequately. The statement should reflect a successful response action or attribute. A statement about administrative preparedness must be entered as either a strength or an area of improvement given the assessed level of challenge.	Evaluation and documentation of achievements validate the preparedness capability and follows HSEEP principles.
RSP2.g COVID-19 Pandemic Response: Incident Management Area for Improvement	Create an observation statement focused on administrative preparedness (required) or another aspect of a capability within this domain that was performed with major challenges or was not able to be performed. The statement should clearly describe the problem or gap; it should not include a recommendation or corrective action. A statement about administrative preparedness must be entered as either a strength or an area of improvement given the assessed level of challenge.	Analyzing and identifying areas for improvement will help focus corrective actions and follows HSEEP principles.
RSP2.h COVID-19 Pandemic Response: Incident Management Root Cause Analysis	Provide a root cause analysis or a summary statement about why the capability was not fully achieved.	Root cause analysis identifies the most basic causal factor for why an expected action did not occur or was not performed as expected.

Reviewer Guidance	Documentation	Submission Frequency
RSP2.f-h Review statements for clarity and conclusions. Conclusions must align with strengths, findings, and corrective actions documented in submitted evidence. Statements should help improve existing plans and better prevent or reduce morbidity and mortality from public health incidents whose scale, rapid onset, or unpredictability stresses the public health and health care systems.		

Element	Data Entry Guidance	Significance
RSP3.a-d COVID-19 Pandemic Response: Information Management  a. PIO used during the response, b. JIC established, c. Community partners engaged in developing and sharing information, and d. Public and media inquiries routinely addressed.	RSP3.a-d Demonstrate jurisdiction's ability to respond to an actual pandemic in each of the domains described in the Public Health Emergency Preparedness and Response Capabilities: National Standards for State, Local, Tribal, and Territorial Public Health. For each domain provide substantive evidence that demonstrates implementation of applicable activities given the COVID-19 response actions.  Evidence must illustrate the Information Management domain by demonstrating the response maintained Capability 4: Emergency Public Information Warning or Capability 6: Information Sharing.  Evidence from the incident must align with the selected answer choice.  • Performed without Challenges: Tasks associated with the activity were completed in a manner that achieved the objective(s) and did not negatively impact the performance of other activities. Performance of this activity did not contribute to additional health or safety risks for the public or for emergency workers, and it was	
	<ul> <li>conducted in accordance with applicable plans, policies, procedures, regulations, and laws.</li> <li>Performed Adequately (with Some Challenges): Tasks associated with the response activity were completed in a manner that achieved the objective(s) and did not negatively impact the performance of other activities. Performance of this activity did not contribute to additional health or safety risks for the public or for emergency workers, and it was conducted in accordance with applicable plans, policies, procedures, regulations, and laws. However, opportunities to enhance effectiveness or efficiency were identified.</li> </ul>	
	<ul> <li>Performed with Major Challenges: Tasks associated with the response activity were completed in a manner that achieved the objective(s), but some or all of the following were observed: a negative impact on the performance of other activities; additional health or safety risks for the public or for emergency workers; or was not conducted in accordance with applicable plans, policies, procedures, regulations, and laws.</li> </ul>	
	<ul> <li>Unable to Perform: Tasks associated with the response activity were not performed in a manner that achieved the objective(s).</li> <li>Not Applicable: Tasks were not associated with the response activity</li> </ul>	

Reviewer Guidance	Documentation	Submission Frequency
RSP3.a-d Evidence must identify the PIO was responsible for implementing jurisdictional public information and communication strategies throughout the response and that information from key agencies involved in the response was coordinated through a JIC.  Evidence must document communication strategies for timely and accurate information flow that were implemented during the incident. Partner engagement with key stakeholders must demonstrate how developing and sharing emergency public information warnings was done as an integrated, collaborative process.  Review partner lists for stakeholders that engage in bidirectional information sharing. At a minimum,	<ul> <li>Establishment or participation in a JIC. See CAP4.2a-c.</li> <li>Ability to develop, coordinate, and disseminate information, alerts, warnings, and notifications to the public and incident management personnel was demonstrated during the response. See CAP4.3a-c.</li> <li>Public or media inquiries were addressed during the incident. See CAP4.4a-b.</li> <li>Partners were engaged in key communications during the incident. See CAP6.1a-b and PPS1.</li> <li>Information about situational awareness among multijurisdictional (federal, state, local, tribal, or</li> </ul>	
evidence of partner communications must include emergency management, AFN, and DIP partners.	territorial levels) or multidisciplinary partners including the private sector was exchanged during the response. See CAP6.2a-c.	

Element	Data Entry Guidance	Significance
<b>RSP3.e</b> COVID-19 Pandemic Response: Information Management Strength	Create an observation statement focused on an aspect of a capability within this domain that was performed without challenges or adequately. The statement should reflect a successful response action or attribute.	Evaluation and documentation of achievements validate the preparedness capability and follows best HSEEP principles.
<b>RSP3.f</b> COVID-19 Pandemic Response: Information Management Area for Improvement	Create an observation statement focused on an aspect of a capability within this domain that was performed with major challenges or was not able to be performed. The statement should clearly describe the problem or gap; it should not include a recommendation or corrective action	Analyzing and identifying areas for improvement will help focus corrective actions and follows best HSEEP principles.
<b>RSP3.g</b> COVID-19 Pandemic Response: Information Management Root Cause Analysis	Provide a root cause analysis or a summary statement about why the capability was not fully achieved.	Root cause analysis identifies the most basic causal factor for why an expected action did not occur or was not performed as expected.

Reviewer Guidance	Documentation	Submission Frequency
<b>RSP3.e-g</b> Review statements for clarity and conclusions. Conclusions must align with strengths, findings, and corrective actions documented in submitted evidence. Statements should help improve existing plans and better prevent or reduce morbidity and mortality from public health incidents whose scale, rapid onset, or unpredictability stresses the public health and health care systems.		

Element	Data Entry Guidance	Significance
<b>RSP4.a-n</b> COVID-19 Pandemic Response: Countermeasures and Mitigation	Demonstrate jurisdiction's ability to respond to an actual pandemic in each of the domains described in the <u>Public Health Emergency Preparedness and Response Capabilities:</u>	
a. Federal MCM assets requested,	<u>National Standards for State, Local, Tribal, and Territorial Public Health</u> . For each domain provide substantive evidence that demonstrates implementation of applicable activities	
<ul> <li>b. MCM dispensed through PODs or DVCs,</li> </ul>	given the COVID-19 response actions.  Evidence must illustrate the <b>Countermeasures and Mitigation</b> domain by demonstrating	
c. Security protocols at PODs or DVCs applied,	the pandemic response maintained evidence of <b>Capability 11: Nonpharmaceutical</b> interventions (NPI).	
d. Emergency use authorization (EUA)	Evidence from the incident must align with the selected answer choice.	
protocols followed,  e. Cold chain management followed,	<ul> <li>Performed without Challenges: Tasks associated with the activity were completed in a manner that achieved the objective(s) and did not negatively impact the performance of other activities. Performance of this activity did not contribute to additional health</li> </ul>	
f. MCM distribution followed transportation plans,	or safety risks for the public or for emergency workers, and it was conducted in accordance with applicable plans, policies, procedures, regulations, and laws.	
g. RSS facilities stored MCM,	<ul> <li>Performed Adequately (with Some Challenges): Tasks associated with the response activity were completed in a manner that achieved the objective(s) and did not</li> </ul>	
h. Security protocols at RSS applied,	negatively impact the performance of other activities. Performance of this activity did not contribute to additional health or safety risks for the public or for emergency	
i. NPIs used,	workers, and it was conducted in accordance with applicable plans, policies, procedures, regulations, and laws. However, opportunities to enhance effectiveness or	
<li>j. Physical health of public health responders screened,</li>	efficiency were identified.	
k. Physical health of public health responders monitored,	<ul> <li>Performed with Major Challenges: The performance of tasks associated with the response activity were completed in a manner that achieved the objective(s), but some or all of the following were observed: a negative impact on the performance of other</li> </ul>	
I. Mental/behavioral health of public health responders screened,	activities; additional health or safety risks for the public or for emergency workers; or was not conducted in accordance with applicable plans, policies, procedures, regulations, and laws.	
m. Mental/behavioral health of public health responders monitored, and	<ul> <li>Unable to Perform: Tasks associated with the response activity were not performed in a manner that achieved the objective(s).</li> </ul>	
n. Just-in-time training to public health responders provided.	Not Applicable: Tasks were not associated with the response activity	

Reviewer Guidance	Documentation	Submission Frequency
Evidence from the incident must align with the selected answer choice for requesting MCM assistance after the federal disaster declaration.  RSP4.a-d Evidence must document the process used to request MCM assistance throughout the pandemic re-sponse. States must provide evidence of what, if any, PODs/DVCs were activated, how security was maintained, and how oversight of local EUA implementation was directed and complied with FDA protocols; state- provided guidance to local jurisdictions is acceptable evidence.  RSP4.e Jurisdictions must follow CDC vaccine storage and handling guidelines. Evidence must document how the jurisdiction stored and handled vaccines during transport (distribution) and at dispensing sites (identified as DVC) in accordance with federal guidelines for cold chain management.  RSP4.f Evidence must document how transportation resources, both primary and backup, were used to deliver MCMs to all open PODs, hospitals, treatment centers, and DVCs as applicable.  RSP4.g-h States must provide evidence of what, if any, RSS facilities were used to store MCM assets during the response and how security was maintained.  RSP4.i Evidence must demonstrate how NPIs were applied throughout the pandemic response. Isolation and quarantine are enacted to prevent secondary exposure to people who have or may have a contagious disease. Isolation separates sick people with a quarantinable communicable disease from people who are not sick. Quaran-tine separates and restricts the movement of people who were exposed to a contagious disease to see if they become sick. See Legal Authorities for Isolation and Quarantine.  RSP4.j Evidence must document how responsible partners supported community mitigation interventions by implementing actions, monitoring compliance, and disseminating information throughout the response.  RSP4.j-m Evidence documenting Capability 14: Responder Safety and Health must demonstrate protective actions for public health and other emergency responders during pre-deployment, deployment, and post	<ul> <li>Examples of Acceptable Evidence</li> <li>Documented implementation of isolation, quarantine, movement restrictions, travel advisories, social distancing, closures, or other mitigation strategies the jurisdiction supported, coordinated, or led during the incident. See CAP11.1a-d.</li> <li>How mitigation strategies were monitored during the incident CAP11.1a-d.</li> <li>How partners were engaged to support mitigation strategies during the incident. See CAP11.2.</li> <li>Documentation that responder activity included information about potential hazards and risks. See CAP14.1a-c.</li> <li>How health and safety of responders were monitored during the incident. See CAP14.1a-c.</li> <li>How responders received PPE training and supplies during the incident. See CAP14.2a-b.</li> <li>Whether responder eligibility verification included screenings and countermeasures considerations. See CAP14.3a-c.</li> <li>For recipients who must demonstrate readiness for an intentional anthrax release, evidence from the pandemic incident might also meet criteria for five-year distribution and dispensing program requirements. To obtain additional credit, complete the ap-plicable five-year program requirements (see DSP FSE and DST FSE) to submit evidence that fully demonstrates Capability 8: Med-ical Countermeasure</li> <li>Dispensing and Administration or Capability 9: Medical Materiel Management and Distribution.</li> </ul>	

Element	Data Entry Guidance	Significance
<b>RSP4.o</b> COVID-19 Pandemic Response: Countermeasures and Mitigation Strength	Create an observation statement focused on an aspect of a capability within this domain that was performed without challenges or adequately. The statement should reflect a successful response action or attribute.	Evaluation and documentation of achievements validate the preparedness capability and follows best HSEEP principles.
<b>RSP4.p</b> COVID-19 Pandemic Response: Countermeasures and Mitigation Area for Improvement	Create an observation statement focused on an aspect of a capability within this domain that was performed with major challenges or was not able to be performed. The statement should clearly describe the problem or gap; it should not include a recommendation or corrective action.	Analyzing and identifying areas for improvement will help focus corrective actions and follows best HSEEP principles.
<b>RSP4.q</b> COVID-19 Pandemic Response: Countermeasures and Mitigation Root Cause Analysis	Provide a root cause analysis or summary statement about why the capability was not fully achieved.	Root cause analysis identifies the most basic causal factor for why an expected action did not occur or was not performed as expected.

Reviewer Guidance	Documentation	Submission Frequency
<b>RSP4.o-q</b> Review statements for clarity and conclusions. Conclusions must align with strengths, findings, and corrective actions documented in submitted evidence. Statements should help improve existing plans and better prevent or reduce morbidity and mortality from public health incidents whose scale, rapid onset or unpredictability stresses the public health and health care systems.		

Element	Data Entry Guidance	Significance
RSP5.a-m COVID-19 Pandemic Response: Surge Management	Demonstrate jurisdiction's ability to respond to an actual pandemic in each of the domains described in the <a href="Public Health Emergency Preparedness and Response Capabilities:">Public Health Emergency Preparedness and Response Capabilities:</a>	
a. Interim sites used for human remains	<u>National Standards for State, Local, Tribal, and Territorial Public Health</u> . For each domain provide substantive evidence that demonstrates implementation of applicable activities given the COVID-19 response actions.	
b. Vital statistics shared COVID-19 mortality data	Evidence must illustrate the pandemic response reinforced the Surge Management domain	
c. EDRS used for mortality tracking,	by demonstrating the pandemic response reinforced Capability 5: Fatality Management, Capability 7: Mass Care, Capability 10: Medical Surge, or Capability 15: Volunteer	
d. Mortality reporting was timely,	Management.	
e. Death certificates timely issued,	Evidence from the incident must align with the selected answer choice.	
f. Air flow and ventilation monitored at congregate sites	Performed without Challenges: The performance of tasks associated with the activity were completed in a manner that achieved the objective(s) and did not negatively impact the	
g. Mental/behavioral health routinely monitored for persons under quarantine and isolation orders	performance of other activities. Performance of this activity did not contribute to additional health and/or safety risks for the public or for emergency workers, and it was conducted in accordance with applicable plans, policies, procedures, regulations, and laws.	
h. Accommodations for persons with AFN at vaccination sites	Performed Adequately (with Some Challenges): The performance of tasks associated with the response activity were completed in a manner that achieved the objective(s) and did not negatively impact the performance of other activities. Performance of this activity	
<ul> <li>i. Prevention outreach directed at disproportionately impacted populations (DIPs)</li> </ul>	did not contribute to additional health and/or safety risks for the public or for emergency workers, and it was conducted in accordance with applicable plans, policies, procedures, regulations, and laws. However, opportunities to enhance effectiveness and/or efficiency were identified.	
j. Surge staff supported clinical operations	Performed with Major Challenges: The performance of tasks associated with the response activity were completed in a manner that achieved the objective(s), but some or all of	
k. Crisis Standards of Care (CSC) triggered	the following were observed: a negative impact on the performance of other activities; additional health and/or safety risks for the public or for emergency workers; and/or, was	
<ol> <li>Health care and public health exchanged timely information</li> </ol>	not conducted in accordance with applicable plans, policies, procedures, regulations, and laws.	
m. Volunteers were managed	Unable to Perform: Tasks associated with the response activity were not performed in a manner that achieved the objective(s).	
	Not Applicable: Tasks were not associated with the response activity	

Reviewer Guidance	Documentation	Submission Frequency
RSP5.a-m Public health must identify and address potential shortages that require surge support throughout the pandemic response. Evidence must describe surge management and illustrate how allocation decisions under conditions of extreme scarcity and urgent need were made in the jurisdiction and with attention to people with AFN and disproportionately impacted populations (DIPs). Evidence must support maintenance of essential services and augmented emergency health care functions given an increased demand for supplementary staff and resources such as PPE and CSC due to the pandemic response.  Timeliness should be evaluated in terms of availability of information for disease control, for either immediate or long-term control efforts, and prevention. Review evidence of timeliness given the nature of the response in the jurisdiction at a point in time, as this varied throughout the duration of the response. For example, exchange between local, state, emergency managers, and the ME/C about mortality reports likely ebbed and flowed given case rates and jurisdictional factors. Evidence must also document how incident-specific, sensitive information, from health care to public health, was exchanged and maintained throughout the duration of the response.	<ul> <li>Use of EDRS to share mortality information. See CAP5.1a.</li> <li>Issuance of death certificates or identification of interim sites for human storage. See CAP5.1b-d.</li> <li>Use of surveillance and mortality reporting to share information with partners. See CAP5.2a-c.</li> <li>Collection and dissemination of antemortem data to support victim identification or family notification. See CAP5.3a-c and CAP10.4.</li> <li>Congregate site safety monitoring including food service, potable water, climate and waste management, and provision of health care services. See CAP7.1a-g.</li> <li>Accommodations for AFN populations in congregate settings. See CAP7.2.</li> <li>Staffing surge to support clinical operations. See CAP10.1a-b.</li> <li>Implementation of CSC. See CAP10.2.</li> <li>Collaboration between public health and health care sectors. See CAP10.3a-f.</li> <li>Evidence of volunteer management during the incident. See CAP15.1a-i.</li> <li>Use of ESAR-VHP or equivalent system. See CAP15.2a-d.</li> </ul>	

Element	Data Entry Guidance	Significance
<b>RSP5.n</b> COVID-19 Pandemic Response: Surge Management Strength	Create an observation statement focused on an aspect of a capability within this domain that was performed without challenges or adequately. The statement should reflect a successful response action or attribute.	Evaluation and documentation of achievements validate the preparedness capability and follows best HSEEP principles.
<b>RSP5.o</b> COVID-19 Pandemic Response: Surge Management Area for Improvement	Create an observation statement focused on an aspect of a capability within this domain that was performed with major challenges or was not able to be performed. The statement should clearly describe the problem or gap; it should not include a recommendation or corrective action.	Analyzing and identifying areas for improvement will help focus corrective actions and follows best HSEEP principles.
<b>RSP5.p</b> COVID-19 Pandemic Response: Surge Management Root Cause Analysis	Provide a root cause analysis or a summary statement about why the capability was not fully achieved.	Root cause analysis identifies the most basic causal factor for why an expected action did not occur or was not performed as expected.

Reviewer Guidance	Documentation	Submission Frequency
<b>RSP5.n-p</b> Review statements for clarity and conclusions. Conclusions must align with strengths, findings, and corrective actions documented in submitted evidence. Statements should help improve existing plans and better prevent or reduce morbidity and mortality from public health incidents whose scale, rapid onset or unpredictability stresses the public health and health care systems.		

Element	Data Entry Guidance	Significance
RSP6.a-f COVID-19 Pandemic Response: Biosurveillance  a. Laboratory information management system (LIMS) used,	Demonstrate jurisdiction's ability to respond to an actual pandemic in each of the domains described in the Public Health Emergency Preparedness and Response Capabilities:  National Standards for State, Local, Tribal, and Territorial Public Health. For each domain provide substantive evidence that demonstrates implementation of applicable activities given the COVID-19 response actions.	
<ul><li>b. Testing prioritization for the pandemic strain implemented,</li><li>c. Laboratory COOP or surge plans followed,</li></ul>	Evidence must illustrate the pandemic response reinforced the Biosurveillance domain by demonstrating the pandemic response reinforced Capability 12: Public Health Laboratory Testing and Capability 13: Public Health Surveillance and Epidemiological Investigation capabilities (examples of both are required).	
<ul> <li>d. Procedures for confidential, sensitive, and restricted data storage maintained,</li> <li>e. Standards for rapid exchange of secure information between stakeholders followed, and</li> <li>f. Timely surveillance, investigations, and mitigation actions followed.</li> </ul>	<ul> <li>Performed without Challenges: Tasks associated with the activity were completed in a manner that achieved the objective(s) and did not negatively impact the performance of other activities. Performance of this activity did not contribute to additional health or safety risks for the public or for emergency workers, and it was conducted in accordance with applicable plans, policies, procedures, regulations, and laws.</li> <li>Performed Adequately (with Some Challenges): Tasks associated with the response activity were completed in a manner that achieved the objective(s) and did not negatively impact the performance of other activities. Performance of this activity did not contribute to additional health or safety risks for the public or for emergency workers, and it was conducted in accordance with applicable plans, policies, procedures, regulations, and laws. However, opportunities to enhance effectiveness or efficiency were identified.</li> </ul>	
	<ul> <li>Performed with Major Challenges: Tasks associated with the response activity were completed in a manner that achieved the objective(s), but some or all of the following were observed: a negative impact on the performance of other activities; additional health or safety risks for the public or for emergency workers; or was not conducted in accordance with applicable plans, policies, procedures, regulations, and laws. Unable to Perform: Tasks associated with the response activity were not performed in a manner that achieved the objective(s).</li> <li>Not Applicable: Tasks were not associated with the response activity.</li> </ul>	

Reviewer Guidance	Documentation	Submission Frequency
RSP6.a-f The Biosurveillance domain requires evidence for both Capability 12: Public Health Laboratory Testing and Capability 13: Public Health Surveillance and Epidemiological Investigation.  Evidence must demonstrate continuity of laboratory services throughout the pandemic response This includes prioritization for processing samples related to the pandemic surge and the information exchange process among key public health and health care stakeholders. Evidence must also describe surveillance monitoring, reporting, investigations such as contact tracing, and infection prevention and control protocols were followed throughout the pandemic response.	Evidence from the incident must include at a minimum one example from Public Health Laboratory Testing and one from Public Health Surveillance and Epidemiological Investigation.  Examples of Acceptable Evidence  Public Health Laboratory Testing  Implementation of standard or novel detection methods given the pandemic scenario or incident.  Implementation of testing prioritization for the pandemic strain.  Use of novel collection methods like rapid test sites or drive-through facilities in communities, schools, workplaces, and health care settings.  Implementation of laboratory COOP or surge plans.  Rapid result reporting to stakeholders.	
	<ul> <li>Case surveillance includes pertinent demographic, clinical, and epidemiological characteristics for the pandemic disease.</li> </ul>	
	<ul> <li>Reporting and dissemination of surveillance information to stakeholders.</li> <li>See CAP13.2 and CAP13.3a-b.</li> </ul>	
	<ul> <li>Reporting and dissemination of epidemiological investigations to stakeholders. See CAP13.1a-d and CAP13.5a-b.</li> </ul>	

Element	Data Entry Guidance	Significance
<b>RSP6.g</b> COVID-19 Pandemic Response: Biosurveillance Strength	Create an observation statement focused on an aspect of a capability within this domain that was performed without challenges or adequately. The statement should reflect a successful response action or attribute.	Evaluation and documentation of achievements validate the preparedness capability and follows best HSEEP principles.
<b>RSP6.h</b> COVID-19 Pandemic Response: Biosurveillance Area for Improvement	Create an observation statement focused on an aspect of a capability within this domain that was performed with major challenges or was not able to be performed. The statement should clearly describe the problem or gap; it should not include a recommendation or corrective action	Analyzing and identifying areas for improvement will help focus corrective actions and follows best HSEEP principles.
<b>RSP6.i</b> COVID-19 Pandemic Response: Biosurveillance Root Cause Analysis	Provide a root cause analysis or a summary statement about why the capability was not fully achieved.	Root cause analysis identifies the most basic causal factor for why an expected action did not occur or was not performed as expected.

Reviewer Guidance	Documentation	Submission Frequency
<b>RSP6.g-i</b> Review statements for clarity and conclusions. Conclusions must align with strengths, findings, and corrective actions documented in submitted evidence. Statements should help improve existing plans and better prevent or reduce morbidity and mortality from public health incidents whose scale, rapid onset or unpredictability stresses the public health and health care systems.		

### PHEP-funded Laboratory Response Network for Biological Threats (LRN-B) Biological Sample Testing (LAB)

Element	Data Entry Guidance	Significance
LAB1.a-g PHEP-funded LRN-B sample testing.	LAB1 No data entry is required. Data are received directly from LRN-B. Proficiency test results are shown for PHEP-funded tests only. Review reported results from LRN-B for data accuracy of sample testing.  Laboratory testing is associated with Public Health Emergency Preparedness and Response Capabilities: National Standards for State, Local, Tribal, and Territorial Public Health:  Function 1: Conduct laboratory testing and report results.  Task 1: Check in samples for specimen testing.  Task 2: Conduct specimen sample testing.  P1: (Priority) LRN-B reference laboratories with proficiency in LRN-B testing methods and the ability to accurately test for agents.	Laboratory services must support the rapid detection of biological samples for the investigation and containment of hazards to the public's health. A laboratory must be deemed qualified to test for certain biological agents and then demonstrate ongoing proficiency of testing capabilities.  The LRN proficiency testing (PT) challenge counts toward PHEP programmatic benchmark. Laboratory questions regarding the LRN PT and the PHEP benchmark, should be directed to the LRN Helpdesk.

Reviewer Guidance	Documentation	Submission Frequency
<b>LAB1.a-g</b> Data about laboratory proficiency are received directly from LRN-B. Review uploaded data for accuracy. No more than one PHEP-funded LRN-B proficiency test can be unsuccessful. Failure to meet the benchmark must be documented as an area for improvement and might result in withholding of up to 10% of funding.	No documentation is required. Information is received directly from LRN-B.	Must be submitted annually.

# PHEP-funded Laboratory Response Network for Chemical Threats (LRN-C) Chemical Sample Testing Using Core Methods; PHEP-funded LRN-C Chemical Sample Testing Using Additional Methods; and PHEP-funded LRN-C Specimen Packaging and Shipping Exercise (SPaSE) (LAB)

Element	Data Entry Guidance	Significance
LAB2.a-c Ability of PHEP-funded LRN-C laboratories to successfully test chemical samples  ai-avii. With core methods (applicable to Level 1 and 2 laboratories; formerly performance measure 12.6),  bi-bvii. With additional methods (applicable to Level 1 laboratories, optional for Level 2 laboratories; formerly performance measure 12.5), and  ci-cxvi. Package and ship specimens properly (applicable to Level 1, 2, and 3 laboratories specimen packaging and shipping exercise {SPaSE}, formerly performance measure 12.7).	LAB2.a-c No data entry is required. Data are received directly from LRN-C. LRN-C. Proficiency test results are shown for PHEP-funded tests only. Review reported results from LRN-C for data accuracy.  Laboratory testing is associated with Public Health Emergency Preparedness and Response Capabilities: National Standards for State, Local, Tribal, and Territorial Public Health:  Function 1: Conduct laboratory testing and report results.  Task 1: Check in samples for specimen testing.  Task 2: Conduct specimen sample testing.  P2: (Priority) LRN-C member laboratories with LRN-C Quality Assurance Program "qualified" status achieved through the successful participation in proficiency testing challenges.  Function 3: Support training and outreach.  Task 2: Maintain chain of custody procedures.  Task 3: Support training, exercising, and laboratory participation in preparedness and response operations.  S/T2: (Priority) Laboratory personnel certified in a shipping and packaging program that meets national and state or territorial requirements.	Laboratory services must support the rapid detection of chemical samples for the investigation and containment of hazards to the public's health. Successful demonstration of methods indicates ongoing proficiency of testing capabilities.

Reviewer Guidance	Documentation	Submission Frequency
Ten states have Level 1 laboratories: California, Florida, Massachusetts, Michigan, Minnesota, New Mexico, New York, South Carolina, Virginia, and Wisconsin. All other states, and L.A. County, New York City, and Washington, D.C. have Level 2 laboratories. Data about laboratory proficiency are received directly from LRN-C. Review uploaded data for accuracy.	No documentation is required. Information is received directly from LRN-C.	Must be submitted annually.
<b>LAB2.ai-avii</b> At least one LRN-C laboratory in the jurisdiction must participate in the exercise. <b>Core</b> method testing is applicable for both Level 1 and 2 LRN-C laboratories. However, only Level 1 laboratories must meet the 90% passing proficiency benchmark; at least one proficiency test must be passed for Level 2 laboratories. Failure to meet the benchmark must be documented as an area for improvement, and jurisdictions with Level 1 laboratories missing the benchmark might be subjected to a 10% withholding of PHEP funds.		
<b>LAB2.bi-bvii</b> At least one LRN-C laboratory in the jurisdiction must participate in the exercise. <b>Additional</b> methods are applicable for Level 1 laboratories (up to four additional methods) and optional for Level 2 laboratories (up to three additional methods). Likewise, only Level 1 laboratories must meet the 90% passing proficiency benchmark. Failure to meet the benchmark must be documented as an area for improvement and jurisdictions with laboratories missing the benchmark might be subjected to a 10% withholding of PHEP funds.		
<b>LAB2.ci-cxvi</b> Specimen packaging and shipping is applicable for all LRN-C laboratory levels. Evidence must document compliance with LRN-C standards for proper packaging and shipping of specimens. "Pass" indicates the laboratory met the 90% passing proficiency benchmark (90% of the SPaSE requirements were met). Jurisdictions with laboratory results of either "did not participate or did not pass" must document this as an area for improvement and might be subjected to a 10% withholding of PHEP funds for not meeting the benchmark.		

### PHEP 24/7 Emergency Contact Drill (BIDIRECTIONAL)

LAB3.1a-LAB3.2c PHEP 24/7 Emergency Contact Drill (Bidirectional).  LAB3 No data entry is required. Information is received from CDC's EOC staff, whom initiate the drill. Start time is defined as the date and time that CDC EOC staff first dialed the contact number for the on-call laboratorian or epidemiologist, depending on drill direction. Stop time is defined as the date and time that the on-call laboratorian or epidemiologist, depending on drill direction, contacted CDC EOC to complete the drill cycle.  The performance target is 45 minutes or less, the difference between start and stop time. Review reported results for data accuracy to conduct rapid communication between a jurisdiction's on-call epidemiologist and on-call laboratorian.  The bidirectional drill is associated with Public Health Emergency Preparedness and Response Capabilities: National Standards for State, Local, Tribal, and Territorial Public Health:  Function 2: Enhance laboratory communications and coordination.  Task 2: Coordinate with preparedness partners to support public health investigations.  P4: Updated contact list for LRN-B laboratories (sentinel and public health laboratories), LRN-C laboratories, and in the jurisdiction as well as other jurisdictional laboratories that collaborate with the public health agency.

Reviewer Guidance	Documentation	Submission Frequency
<b>LAB3.1a-LAB3.2c</b> Review reported results for data accuracy to conduct rapid communication between a jurisdiction's on-call epidemiologist and on-call laboratorian. Failure to successfully complete the drill within 45 minutes must be documented as an area for improvement. See CCS to crosswalk accuracy of contact information.	No documentation is required. Information is completed by CDC's EOC.  Optional Evidence  Contact information for the on-call laboratorian and on-call epidemiologist if different than CCS.	Must be submitted annually.

### **Appendix A: Key Terms**

**Note:** All terms in this appendix are defined from the context of public health preparedness and response.

Α

**Academic institutions:** Refers to all academic facilities, including elementary schools, middle schools, junior high schools, high schools, technical schools and colleges, community colleges, four-year colleges, and universities.

Access and functional needs (AFN): People with access and functional needs include individuals who need assistance due to any condition (temporary or permanent) that limits their ability to act. To have access and functional needs does not require that the individual have any kind of diagnosis or specific evaluation. Individuals having access and functional needs may include, but are not limited to, individuals with disabilities, seniors, and populations having limited English proficiency, limited access to transportation, and/or limited access to financial resources to prepare for, respond to, and recover from the emergency. See at-risk populations and vulnerable populations term.

After-action report (AAR): A report that summarizes key real-world or exercise-related evaluation information, including the exercise or event overview, analysis of objectives and core capabilities, and a list of specific, measurable, achievable, relevant, and time-bound (SMART) corrective actions. AARs for exercises also evaluate the achievement of exercise objections and demonstration of the overall capabilities being exercised. Areas of improvement based on the SMART corrective actions should be reflected in the subsequent improvement plan (IP).

**All-hazard incidents:** Incidents, whether natural or manmade, that warrant action to protect life, property, environment, or public health safety.

Alternate dispensing methods: Alternate modes of dispensing include methods other than temporary walk/drive-through dispensing or vaccination sites, open to the public. Alternate methods may include mobile sites, residential delivery or closed sites designed to address the needs of groups or individuals who work or live-in designated sites/facilities/areas.

Antemortem information: Refers to medical records, samples, and photographs taken prior to death. These include but are not limited to fingerprints, dental X-rays, body tissue samples, photographs of tattoos, or other identifying marks. These "pre-death" records would be compared against records completed after death to help establish a positive identification of human remains.

At-risk populations: Population members who may have additional needs before, during, and after an incident in functional areas, including, but not limited to, maintaining independence, communication, transportation, supervision, and medical care. Individuals in need of additional response assistance may include those who have disabilities, who live in institutionalized settings, who are elderly, who are children, who are from diverse cultures, who have limited English proficiency, who are non-English speaking, or who are transportation disadvantaged (U.S. Department of Health and Human Services definition). See access and functional needs term.

В

**Backup point of dispensing (POD):** A pre-planned site for dispensing or administering medical countermeasures (MCMs).

**BioWatch Actionable Result (BAR):** One or more verified positive result(s) from a BioWatch collector

that meets the algorithm for one or more specific BioWatch agents. A BAR is one piece of information provided to federal, state, and local decision makers as they review findings and additional relevant information to determine the cause of the BAR and whether a public health risk exists.

C

**Category A, B, and C agents:** Three categories of biological pathogens.

- <u>Category A agents</u> are high-priority organisms and toxins posing the greatest threat to public health. This category of agents causes the highest morbidity and mortality with a likelihood of subsequent public panic.
- Category B agents are easy to disperse but have lower morbidity and mortality than Category A agents. Category C agents are emerging infectious organisms that could become easily available in the future and used as a weapon. Category A agents include anthrax, botulism, plague, smallpox, Tularemia, viral hemorrhagic fevers, such as Ebola. Category B agents included food safety threats, for example, E. coli and Salmonella), Ricin toxin, staphylococcal enterotoxin B.
- <u>Category C agents</u> include emerging infectious diseases such as Nipah virus, Hanta virus, and Hendra virus encephalitis.

**CBRNE:** An acronym for chemical, biological, radiological, nuclear, or explosives threats.

**Centralized health governance:** A health governance structure where the state retains authority over local health units and decisions associated to the budget, public health orders, and selection of the local health official.

Center for Preparedness and Response (CPR): Has primary oversight and responsibility for all programs that comprise CDC's public health preparedness and response portfolio of programs. Through an all-hazards approach to preparedness, focusing on threats from natural, biological, chemical, nuclear, and radiological events, CPR helps the nation prepare for and respond to urgent threats to the public's health. CPR carries out its mission by emphasizing accountability through performance, progress through public health science, and collaboration through partnerships. The portfolio programs are the Division of Emergency Operations (DEO); the Division of State and Local Readiness (DSLR); and the Division of Select Agents and Toxins (DSAT).

**Chain of custody:** The chronological documentation or paper trail showing custody, control, transfer, and disposition of medical materiel during the supply chain process.

**Chief medical/science officer:** Senior level infectious disease expert who advises the incident command staff throughout a response.

Cities Readiness Initiative (CRI): A CDC-funded program designed to enhance preparedness in the nation's largest population centers, where nearly 60% of the U.S. population resides, to respond successfully to large public health emergencies needing life-saving medications and medical supplies.

#### Closed point of dispensing (closed POD or CPOD):

A closed POD is a walk or drive through site operated by an organization, business, or other entity to address the public health needs of its own members, residents, employees and may include family members; these sites are not open to the public and may include vaccine administration.

**CMIST:** An acronym for Communication, Maintaining Health, Independence, Safety, Support Services, and Self-Determination, and Transportation. It is an approach used by emergency response and public health practitioners to address the needs of persons with access and functional needs before, during, and

after an incident. The goal is to ensure individuals with access and functional needs can maintain their health, safety, and independence during a public health emergency.

**Command staff or incident management (IM) lead roles:** Refers to the command staff, such as incident commander, public information officer, safety officer, or liaison officer, required to support the command function in an incident. Also includes general staff, such as operations section chief, planning section chief, logistics section chief, and finance or administration section chief, or their equivalent titles or roles, in a jurisdictional health department.

**Common operating picture:** A continuously updated overview of an incident compiled throughout the incident's life cycle. This overview includes data shared between integrated systems for communication, information management, and intelligence and information sharing. The common operating picture facilitates collaborative planning and assists achieving situational awareness across all engaged entities.

**Community-based agencies:** Any private or public organization or entity that is aimed at making desired improvements to a community's social health, wellbeing, and overall functioning. They are primarily based in the community, such as the American Red Cross and home health agencies.

#### Community outreach information network (COIN):

A grassroots network of people and trusted leaders who can help with emergency response planning and delivering information to those with access and functional needs during emergencies.

#### Community Preparedness (Public Health Emergency Preparedness and ResponseCapability

1): The ability of communities to prepare for, withstand, and recover from public health incidents in both the short- and long-term. Public health supports community preparedness through engagement and coordination with a cross-section of state, local, tribal, and territorial partners and stakeholders to

- Support the development of public health, health care, human services, mental/behavioral health, and environmental health systems that support community preparedness
- Participate in awareness training on how to prevent, respond to, and recover from incidents that adversely affect public health
- Identify at-risk individuals with access and functional needs that may be disproportionately impacted by an incident or event
- Promote awareness of and access to public health, health care, human services, mental/ behavioral health, and environmental health resources that help protect the community's health and address the access and functional needs of at-risk individuals
- Engage in preparedness activities that address the access and functional needs of the whole community as well as cultural, socioeconomic, and demographic factors
- Convene or participate with community partners to identify and implement additional ways to strengthen community resilience
- Plan to address the health needs of populations that have been displaced because of incidents that have occurred in their own or distant communities, such as after a radiological or nuclear incident or natural disaster.

See <u>Public Health Emergency Preparedness and Response Capabilities: National Standards for State, Local, Tribal, and Territorial Public Health.</u>

**Communication alert:** Time-sensitive tactical communication sent to parties potentially impacted by an incident to increase preparedness and response. Alerts can convey

- 1. urgent for immediate action,
- 2. interim information with actions that may be required soon, or
- 3. information that requires minimal or no action by responders.

**Community Recovery (Public Health Preparedness** and Response Capability 2): The ability of communities to identify critical assets, facilities, and other services within public health, emergency management, health care, human services, mental/ behavioral health, and environmental health sectors that can guide and prioritize recovery operations. Communities should consider collaborating with jurisdictional partners and stakeholders to plan, advocate, facilitate, monitor, and implement the restoration of public health, health care, human services, mental/behavioral health, and environmental health sectors to a level of functioning comparable to pre-incident levels or improved levels where possible. See Public Health Emergency Preparedness and Response Capabilities: National Standards for State, Local, Tribal, and Territorial Public Health.

Community support services: Includes but is not limited to food and water, medication(s) as well as other social or mental health services for persons who are ill and isolated in their homes or are complying with recommendations for voluntary household quarantine during community pandemic outbreaks. Personnel supplying the community support services could be at increased risk of exposure to ill persons and, if infected, could transmit illness to those receiving support services.

Continuity of operations (COOP) plan: Describes the efforts an agency makes to ensure that its primary, mission-essential functions (PMEFs) can be continued throughout or resumed rapidly after a disruption of normal activities during a wide range of emergencies, including localized acts of nature or accidents and technological or man-made emergencies.

**Core staff:** Minimum staff required to execute a mission.

**Crisis standards of care (CSC):** Initially framed by the Institute of Medicine in 2009, CSC ensure fair processes are in place to make clinically informed decisions about scarce resource allocation during an epidemic.

**Critical infrastructure:** Assets, systems, and networks, whether physical or virtual, so vital to all levels of government in the United States that the incapacitation or destruction of such assets, systems, or networks would have a debilitating impact on security, national economic security, national public health or safety, or any combination.

**Critical infrastructure personnel:** Staff required to maintain the critical infrastructure of an entity.

**Critical workforce:** Anyone whose occupation, skills, or license makes them essential to preserving the critical functions of a society or a given jurisdiction. In a public health emergency, the specific skills, experience, certification, or licensure status of the critical workforce can prevent severe bottlenecks in or the collapse of critical response functions or essential basic community services.

**Critical workforce group:** A select number of critical workforce personnel whose specific skills, experience, certification, or licensure status are needed to prevent severe bottlenecks, or the collapse of critical functions or essential basic community services needed to respond to a public health emergency.

**Crossdocking:** A warehouse term for the transfer of goods from an inbound carrier, such as a truck or railroad car, to an outbound carrier without the goods or products being stored in the warehouse.

#### D

**Drug Enforcement Administration (DEA) registrant:** 

A practitioner, such as physician, dentist, veterinarian, scientific investigator, pharmacist, health care worker, or other person, licensed, registered, or otherwise permitted, by the United States or the jurisdiction in which he or she practices or does research, to distribute, dispense, conduct research with respect to, administer, or use in teaching or chemical analysis, a controlled substance during professional practice or research. All registrants are required by the Controlled Substance Act (CSA) to maintain complete and accurate inventories and records of all regulated

transactions involving controlled substances and listed chemicals, as well as provide adequate security controls to prevent their diversion.

**Decentralized health governance:** Refers to a health governance structure in which local health units are primarily governed by local authority. Also known as home rule.

**Delivery schedule:** The estimated time to deliver medical materiel to a given destination, including estimates for third- party involvement.

**Demobilize:** Release and return of resources, including personnel, supplies, or equipment, that are no longer required for the support of an incident.

**Department operations center (DOC):** The public health emergency operation center (EOC) that gathers information and shares information with the state operation center (SOC).

**Deploy:** The movement of assets, including personnel, to a specific area for participation in response to an event or incident.

**Designated official:** Individuals in the health department who have the authority to take appropriate action on behalf of the agency, such as decide to activate incident management roles.

**Devolution:** The capability to transfer statutory authority and responsibility for essential functions from an organization's primary operating staff and facilities to other organization employees and facilities and to sustain that operational capability for an extended period.

**Discussion-based exercises:** Discussion-based exercises include seminars, workshops, tabletop exercises (TTXs), and games. These types of exercises can be used to familiarize participants with or develop new, plans, policies, agreements, and procedures. Discussion-based exercises focus on strategic, policyoriented issues. Facilitators or presenters usually lead the discussion, keeping participants on track towards meeting exercise objectives. For details on each

discussion-based exercise, see section 4-1 of the HSEEP 2020 doctrine.

**Dispensing modalities:** The strategies or methods that a jurisdiction uses to provide MCMs. They include points of dispensing (PODs), dispensing/vaccination clinic (DVC) locations, drive-through pick-up locations, and providing medications to private businesses.

**Dispensing/administration sites:** Locations where targeted populations can receive MCMs, whether through the dispensing of pills or the administration of medicines and vaccines. Examples include open PODs, closed PODs or CPODS, vaccination clinics, pharmacies, and others.

**Dispensing/vaccination clinic (DVC):** A site for the dispensing of pills or administration of vaccines.

**Displaced person(s):** In the context of public health emergencies, displaced persons are those evacuated from their homes or communities because of threats form a dangerous incident or an event.

**Distribution assets:** Resources, such as personnel, vehicles, equipment, supplies, and technology, needed to transport materiel during a public health emergency or disaster.

**Distribution planning:** A systematic process for determining which assets, in what quantity, at which location, and when are required to meet the anticipated demands of response operations.

**Drill:** A coordinated, supervised activity usually employed to validate a specific operation or function in a single agency or organization. Drills can used to provide training on new equipment; develop and validate new policies or procedures; or practice and maintain current skills.

**Durable medical equipment:** Equipment that is designed for repeated use, often provides benefits to patients in need because of certain medical conditions or illnesses, and which can be recovered after an emergency. These include but are not limited to ventilators, wheelchairs, and hospital beds.

#### Е

**Economically disadvantaged:** Individuals who fall below the poverty level or lack the financial means to act to prevent or mitigate harm during an incident or event.

**Emergency:** An occurrence that may cause adverse physical, social, psychological, economic, or political effects that may challenge a jurisdiction's ability to respond rapidly and effectively.

Emergency management: This is the managerial framework designed to help communities limit their vulnerability to hazards and cope with disasters. Emergency management agency (EMA): A jurisdictional agency that has the responsibility for protecting communities by coordinating and integrating all activities necessary to build, sustain, and improve the capability to mitigate against, prepare for, respond to, and recover from threatened or actual natural disasters, acts of terrorism, or other man-made disasters.

Emergency Management Assistance Compact (EMAC): An all-hazards, all-disciplines, national, interstate agreement that serves as the cornerstone of the nation's mutual aid system. Through EMAC, a disaster-impacted state can request and receive assistance from other member states quickly and efficiently, resolving two key issues: liability and reimbursement. EMAC enables states to share resources during times of disaster. Since the 104th Congress ratified the compact, EMAC has grown to become the nation's system for providing mutual aid through operational procedures and protocols that have been validated through experience. EMAC is administered by NEMA, the National Emergency Management Association.

**Emergency operations center (EOC):** Typically supports the on-scene response by relieving the incident commander of the burden of external coordination and the responsibility for securing additional resources. An EOC is:

- A physical or virtual location where staff from multiple agencies come together to address imminent threats and hazards,
- Staffed with personnel trained for, and authorized to, represent their agency/discipline,
- Equipped with mechanisms for communicating with the incident site,
- Capable of providing support to the incident by obtaining resources, and
- Applicable at different levels of government.

EOCs may be established at the federal, state, territorial, tribal, and local levels. EOCs may be organized by major functional disciplines, such as fire, law enforcement, medical services, public health; by jurisdiction, such as federal, state, regional, tribal, city, county; or by some combination thereof.

### **Emergency Operations Coordination (Public Health Emergency Preparedness and Response Capability**

3): The ability to coordinate with emergency management and to direct and support an incident or event with public health or health care implications by establishing a standardized, scalable system of oversight, organization, and supervision that is consistent with jurisdictional standards and practices and the National Incident Management System (NIMS). See Public Health Emergency Preparedness and Response Capabilities: National Standards for State, Local, Tribal, and Territorial Public Health.

**Emergency operations plan (EOP):** The response plan that an entity, such as an organization, a jurisdiction, or a state, maintains that describes intended response to any emergency. It provides action guidance for management and emergency response personnel during the response phase.

Emergency Public Information and Warning (Public Health Emergency Preparedness and Response Capability 4): The ability to develop, coordinate, and disseminate information, alerts, warnings, and notifications to the public and incident management personnel. Emergency public information and warning

capability is necessary during all phases of an incident to provide information on public health issues and public health functions through multiple methods to a variety of audiences.

See <u>Public Health Emergency Preparedness and Response Capabilities: National Standards for State, Local, Tribal, and Territorial Public Health.</u>

Emergency Support Function #8 (ESF-8) Public Health and Medical Services Annex: Provides the mechanism for coordinated federal assistance to supplement state, tribal, and local resources in response to:

- Public health and medical care needs.
- Veterinary or animal health issues in coordination with the U.S. Department of Agriculture (USDA),
- Potential or actual incidents of national significance, or
- Developing potential health and medical situations.

ESF #8 involves supplemental assistance to state, tribal, and jurisdictional governments in identifying and meeting the public health and medical needs of victims of major disasters or public health and medical emergencies.

Emergency use authorization (EUA): This authority allows the U.S. Food and Drug Administration (FDA) to help strengthen the nation's public health protections against chemical, biological, radiological, and nuclear (CBRN) threats including infectious diseases, by facilitating the availability and use of medical countermeasures (MCMs) needed during public health emergencies.

**Essential elements of information (EEI):** Discrete types of reportable public health or health carerelated, incident-specific knowledge communicated or received concerning a fact or circumstance, preferably reported in a standardized manner or format, which assists in generating situational awareness for decision-making purposes. EEI are often coordinated and agreed upon before an incident and

communicated to local partners as part of information collection request templates and emergency response playbooks.

**Event:** A planned, non-emergency activity, such as concerts, conventions, parades, and sporting events.

**Exercise:** An activity, delivered through discussion or action, to develop, assess, or validate plans, policies, procedures, and capabilities that jurisdictions and organizations can use to achieve planned objectives. Exercises are an important component of preparedness, by providing the whole community with the opportunity to shape planning, assess and validate capabilities, and address areas for improvement.

#### F

### Fatality Management (Public Health Emergency Preparedness and Response Capability 5):

Coordination with organizations and agencies (law enforcement, health care, emergency management, and medical examiner/coroner) to ensure the proper recovery, handling, identification, transportation, tracking, storage, and disposal of human remains and personal effects; certify cause of death; and facilitate access to mental/behavioral health services to family members, responders, and survivors of an incident. See <a href="Public Health Emergency Preparedness and Response Capabilities: National Standards for State, Local, Tribal, and Territorial Public Health.">Territorial Public Health</a>.

**Facility setup:** The layout of a given site and the configuration of its assets to facilitate response operations at that site.

**Fire suppression system:** A mechanism meant to extinguish or stop the spread of fire. The three main fire suppression system categories use water, inert gases, or various chemical agents to suppress a fire.

**Formal written agreements:** A document between two or more parties that contains specific binding obligations or expectations that each involved party must attain. Examples of formal written agreements

include the following:

- Contracts,
- EOPs and annexes that describe roles and responsibilities of jurisdictional agencies,
- Letters of agreement,
- Memoranda of agreement (MOAs),
- Memoranda of understanding (MOUs), and
- Mutual aid agreements (MAAs).

Any other official document that describes the role of public health and carries with it an expectation that public health will undertake certain fatality management-related activities.

**Financial/administration section:** A section within the incident command's general staff set up for any incident that requires incident-specific financial management. The Finance/Administration Section is responsible for:

- · Contract negotiation and monitoring,
- Timekeeping,
- Cost analysis,
- Compensation for injury or damage to property, and
- Documentation for reimbursement, such as under mutual aid agreements and assistance agreements.

**Full notification:** Actions in which response personnel are informed to initiate protocols that prepare them to activate their response roles to a simulated or actual emergency.

**Full-scale exercise (FSE):** An exercise that tests the full operations, including equipment and personnel, that would be needed in a real incident. FSEs are typically the most complex and resource-intensive type of exercise. They involve multiple agencies, organizations, and jurisdictions and validate many facets of preparedness. FSEs often include many players operating under cooperative systems, such as the Incident Command System (ICS) or Unified Command. In an FSE, events are projected through an

exercise scenario with event updates that drive activity at the operational level. FSEs are usually conducted in a real- time, stressful environment that is intended to mirror a real incident. Personnel and resources may be mobilized and deployed to the scene, where actions are performed as if a real incident had occurred. The FSE simulates reality by presenting complex and realistic problems that require critical thinking, rapid problem solving, and effective responses by trained personnel.

**Functional exercise (FE):** An exercise designed to validate and evaluate capabilities, multiple functions or sub-functions, or interdependent groups of functions. FEs are typically focused on exercising plans, policies, procedures, and staff members involved in management, direction, command, and control functions. In FEs, events are projected through an exercise scenario with event updates that drive activity typically at the management level. An FE is conducted in a realistic, real-time environment; however, movement of personnel and equipment is usually simulated. FE controllers typically use a Master Scenario Events List (MSEL) to ensure participant activity remains within predefined boundaries and ensure exercise objectives are accomplished. Simulators in a simulation cell can inject scenario elements to simulate real events.

**Functional needs:** The needs of individuals who under usual circumstances are able to function independently or with support systems. However, during an emergency, their level of independence is challenged.

#### G

**Games:** A discussion-based exercise that is a structured form of play designed for individuals or teams in a competitive or noncompetitive environment. It is an event experienced by the players and guided by clear rules, data, and procedures for its execution; are designed to depict an actual or hypothetical situation to ensure that the participants make decisions and take actions that would be

plausible; can be used to reinforce training, stimulate team building or enhance operational and tactical capabilities.

#### Н

**Hazard vulnerability analysis (HVA):** A process to identify hazards and associated risks to persons, property, and structures and to improve protection from natural and human-caused hazards.

**Head of household (HoH):** A dispensing modality where one person is permitted to pick up and dispense medications for other members of a household or group. This allows for fewer people to enter pill dispensing site.

**Health alert network (HAN):** A primary method of sharing cleared information about urgent public health incidents with public information officers; federal, state, territorial, and local public health practitioners; clinicians; and public health laboratories.

Hospital Preparedness Program (HPP) cooperative agreement: Administered by the HHS Office of the Assistant Secretary for Preparedness and Response (ASPR), the HPP cooperative agreement provides funding and guidance to assist the health care sector in preparing for, responding to, and recovering from adverse health effect of emergencies and disasters enabling the health care delivery system to save lives.

**Homeland security:** A concerted national effort to prevent and disrupt terrorist attacks, protect against man-made and natural hazards, and respond to and recover from incidents that do occur.

Homeland Security Exercise and Evaluation Program (HSEEP): Guidance that provides a set of fundamental principles for exercise programs, as well as a common approach to program management, design and development, conduct, evaluation, and improvement planning. See <a href="Homeland Security">Homeland Security</a> Exercise and Evaluation Program (HSEEP).

**Human impact:** Refers to indicators, such as number of fatalities resulting from a hazard, injuries requiring EMS transport, outpatient injuries, or hospital emergency department visits because of injuries.

**Hybrid point of dispensing (hybrid POD):** Refers to a dispensing or vaccine administration site designed to serve more than its primary function, such as conducting virus testing and vaccine administration functions within the same site.

**Hygiene:** Conditions or practices that can improve cleanliness and lead to good health, such as frequent hand washing, face washing, and bathing with soap and water.

### Investigational new drug (IND) or an investigational device exemption (IDE) application:

A regulatory mechanism by which FDA permits access to or use of a medical product that has not received FDA-approval (i.e., "investigational" or unapproved product [experimental]) or allows a medical product to be used in a way that differs from its approved use. An IDE is a similar regulatory mechanism that covers devices that have not been cleared by FDA for the intended use.

**Improvement plan:** A compilation of corrective actions and timelines that convert after-action review recommendations into specific, measurable steps that will result in improved preparedness. The complete improvement plan is included in the final after-action report (AAR/IP) as a table that summarizes next steps. Participating organizations and agencies will use it to execute improvement planning.

#### Immunization information systems (IIS):

Confidential, computerized, population-based systems that collect and consolidate vaccination data from vaccination providers that can be used in designing and sustaining effective immunization strategies.

**Improvement planning:** Efforts made to correct actions identified during exercises and which are

tracked to completion, ensuring that exercises yield tangible preparedness improvements. An effective corrective action program develops IPs that are dynamic documents, which are continually monitored and implemented as part of the larger system of improving preparedness.

**Incident:** An occurrence either human caused or by natural phenomena, that requires action to prevent or minimize loss of life or damage to property or natural resources.

### Information Sharing (Public Health Emergency Preparedness and Response Capability 6):

The ability to conduct multijurisdictional and multidisciplinary exchange of health-related information and situational awareness data among federal, state, local, territorial, and tribal levels of government and the private sector. This capability includes the routine sharing of information, as well as issuing of public health alerts to all levels of government and the private sector in preparation for, and in response to, events or incidents of public health significance.

See <u>Public Health Emergency Preparedness and Response Capabilities: National Standards for State, Local, Tribal, and Territorial Public Health.</u>

**Influenza:** A highly contagious viral infection characterized by sudden onset of fever, severe aches and pains, and inflammation of the mucous membranes.

**Influenza pandemic:** A global outbreak of a new influenza A virus. Pandemics happen when new or novel influenza A viruses emerge that can infect people easily and spread from person to person in an efficient and sustained way.

**Interagency agreement (IAA):** A written agreement entered between two agencies that specifies the goods and services to be furnished or tasks to be accomplished by one agency (servicing agency) in support of the other (requesting agency).

Integrated preparedness cycle: A new HSEEP 2020 term for the continuous process of planning, organizing, equipping, training, exercising, and evaluating, and improving that ensures the regular examination of everchanging threats, hazards, and risks. Preparedness priorities are developed to ensure that the needed preparedness elements are incorporated through this continual and reliable approach to achieve whole community preparedness.

**Integrated preparedness planning workshop** (**IPPW**): A new HSEEP 2020 term for a periodic meeting that establishes the strategy and structure for an exercise program, in addition to broader preparedness efforts, while setting the foundation for the planning, conduct, and evaluation of individual exercises. This term replaces the training and planning exercise workshop (TPEW) term.

Integrated preparedness plan (IPP): A new HSEEP 2020 term for a plan that combines efforts across the elements of the integrated preparedness cycle to make sure jurisdictions have the capabilities to handle threats and hazards. The IPP should be a progressive multiyear plan. This term replaces the multiyear training and exercise plan (MYTEP) term.

**Intergovernmental agreement (IGA):** An arrangement as to a course of action existing or occurring between two or more governments or levels of government.

#### Intermediary or intermediate distribution sites:

Refers to any facility between the initial receiving site and the final delivery location where MCMs are dispensed to the public. These sites could include, but are not limited to, regional distribution sites (RDSs), local distribution sites (LDSs), or any other facility noted in the jurisdiction's planning documents.

Inventory Management and Tracking System (IMATS): A platform for tracking MCM inventory throughout the supply chain during an event and includes monitoring reorder thresholds. IMATS supports data exchange and allows state public health agencies to collect inventory totals from local

jurisdictions, aggregate the data, and report to HHS. CDC also allows public health jurisdictions using inventory systems other than IMATS to electronically report data. IMATS supports synchronizing data from offline deployments.

**Inventory management system:** A database or software application developed to manage information regarding medical and nonmedical countermeasures.

J

Joint information center (JIC): A cooperative working group of public information personnel from various government agencies that serves as a unified source of public information in an event. The JIC may be established to coordinate all incident-related public information activities or serve as the central point of contact for all news media. When possible, public information officials from all participating agencies should co-locate at the JIC. JICs may be established at various levels of government and at incident sites.

**Jurisdictions:** Planning areas, such as directly funded localities, states, and U.S. territories and freely associated states.

**Jurisdictional risk assessment (JRA):** A process of assessing a given jurisdiction's potential risks for the loss or disruption of essential services, such as clean water or sanitation, or the interruption of health care services or public health agency infrastructure within a specified community.

K

**Key community partner:** A private or governmental entity that local public health deems critical, according to one or more of the following criteria:

 The entity is expected to provide health or human services—food, shelter or housing, social services, and mental or behavioral health services—to peoples with disabilities and others with access and functional needs in the context of a significant disaster or public health emergency.  The entity is an essential vehicle for community outreach, information dissemination, or similar communications with at-risk and hard-to-reach populations as well as the public during response or recovery following an incident.

П

**Liaison officer:** A member of the incident command staff who serves as the incident commander's point of contact for representatives of governmental agencies, nongovernmental organizations (NGOs), and private-sector organizations.

**Local partners:** Local partners are entities or organizations that plan and respond together.

**Local health department (LHD):** Responsible for demonstrating strong leadership in the promotion of physical, behavioral, environmental, social, and economic conditions that improve health and wellbeing; prevent illness, disease, injury, and premature death; and eliminate health disparities.

**Logistics section:** A section within the incident command's general staff that is responsible for all services and support needs, including:

- Ordering, obtaining, maintaining, and accounting for essential personnel, equipment, and supplies,
- Providing communication planning and resources,
- · Setting up food services for responders,
- Setting up and maintaining incident facilities,
- · Providing support transportation, and
- Providing medical services to incident personnel.

M

Mass Care (Public Health Emergency Preparedness and Response Capability 7): The ability of public health agencies to coordinate with and support partner agencies to address, within a congregate location (excluding shelter-in-place locations), the public health, health care, mental/behavioral health, and human services needs of those impacted by an incident. This capability includes coordinating ongoing

surveillance and assessments to ensure that health needs continue to be met as the incident evolves. See <u>Public Health Emergency Preparedness and Response Capabilities: National Standards for State, Local, Tribal, and Territorial Public Health.</u>

**Materiel:** The equipment, apparatus, or supplies necessary to execute a mission.

Medical countermeasures (MCMs): Medicines and medical supplies used to diagnose, prevent, protect from, or treat conditions associated with CBRNE threats, emerging infectious diseases, or natural disasters. MCMs can include biologic products, such as vaccines, blood products, and antibodies; drugs, such as antimicrobial or antiviral drugs; devices, such as diagnostic tests to identify threat agents; and personal protective equipment (PPE), such as gloves, respirators (face masks), and ventilators.

# Medical Countermeasure Dispensing and Administration (Public Health Emergency Preparedness and Response Capability 8):

The ability to provide MCMs to targeted population(s) to prevent, mitigate, or treat the adverse health effects of a public health incident, according to public health guidelines. This capability focuses on dispensing and administering medical countermeasures, such as vaccines, antiviral drugs, antibiotics, and antitoxins. See <a href="Public Health Emergency Preparedness and Response Capabilities: National Standards for State, Local, Tribal, and Territorial Public Health.">Tribal, and Territorial Public Health</a>.

**Medical countermeasure incident:** A public health emergency or event that requires rapid deployment of MCMs to mitigate morbidity and or mortality.

Medical Materiel Management and Distribution (Public Health Emergency Preparedness and Response Capability 9): The ability to acquire, manage, transport, and track medical materiel during a public health incident or event, and the ability to recover and account for unused medical materiel, such as pharmaceuticals, vaccines, gloves, masks, ventilators, or medical equipment after an incident. See Public Health Emergency Preparedness and

Response Capabilities: National Standards for State, Local, Tribal, and Territorial Public Health.

**Medical model (clinical) POD:** An operational element in which each person entering a site receives a range of personalized medical assessments and education by pre-qualified or credentialed staff prior to dispensing or administering MCMs. The medical model makes several assumptions for dispensing or vaccination administration operations, including:

- Constraints may exist for the type of medical staff who can dispense.
- No time constraints exist for conducting medical evaluations or providing MCMs.
- All medical professionals have the necessary training and licensures to provide medical care based on current, best medical practices

**Medical Reserve Corps (MRC):** A national network of local volunteers organized to strengthen public health, reduce vulnerability, build resilience, and improve preparedness, response, and recovery capabilities within their communities.

### Medical Surge (Public Health Emergency Preparedness and Response Capability 10):

The ability to provide adequate medical evaluation and care during events that exceed the limits of the normal medical infrastructure of an affected community. It encompasses the ability of the health care system to endure a hazard impact, maintain or rapidly recover operations that were compromised, and support the delivery of medical care and associated public health services, including disease surveillance, epidemiological inquiry, laboratory diagnostic services, and environmental health assessments.

See <u>Public Health Emergency Preparedness and Response Capabilities: National Standards for State, Local, Tribal, and Territorial Public Health.</u>

**Mental and behavioral health:** An overarching term to encompass behavioral, psychosocial, substance abuse, and psychological health.

Metropolitan statistical area (MSA): An area containing a large population nucleus and adjacent communities that have a high degree of integration with that nucleus. The Office of Management and Budget (OMB) establishes and maintains MSAs solely for statistical purposes. The classification provides a nationally consistent set of delineations for collecting, tabulating, and publishing federal statistics for geographic areas.

**Military installations:** Facilities (including leased) under the jurisdiction of the Department of Defense, including bases, camps, posts, stations, yards, centers, and ports.

**Memorandum of agreement (MOA):** A document describing in detail the specific roles, responsibilities, and actions that each of the parties must take to accomplish their common goals.

**Memorandum of understanding (MOU):** A document that describes a very broad concept of mutual understanding, goals, and plans shared by the parties.

Mutual aid agreement (MAA): An arrangement to provide assistance before, during, and after an emergency event to facilitate the rapid mobilization of personnel, equipment, and supplies. The agreement can occur at multiple levels of government: between state or local agencies; between a state and localities in the state; between two or more states in a region; between states and tribes; or internationally between states and neighboring jurisdictions in Canada or Mexico. MAAs also can exist among a variety of organizational types, including governments, nonprofit organizations, and private businesses.

#### N

#### **National Disaster Recovery Framework**

(NDRF): Enables effective recovery support to disaster-impacted states, tribes, territorial and local jurisdictions. It provides a flexible structure that enables disaster recovery managers to operate in a unified and collaborative manner.

#### National Incident Management System (NIMS):

A system mandated by HSPD-5 providing a consistent nationwide approach for state, local, territorial, and tribal governments. This system allows the private-sector and nongovernmental organizations to work effectively and efficiently together to prepare for, respond to and recover from domestic incidents regardless of cause, size, or complexity. To provide for interoperability and compatibility among state, local, territorial, and tribal capabilities, NIMS includes a core set of concepts, principles and terminology.

National Preparedness Goal (NPG): Defines what it means for the whole community to be prepared for all types of disasters and emergencies. The goal itself is defined as "A secure and resilient nation with the capabilities required across the whole community to prevent, protect against, mitigate, respond to, and recover from the threats and hazards that pose the greatest risk."

National Preparedness System (NPS): Outlines an organized process for everyone in the <a href="whole-community">whole-community</a> to move forward with their preparedness activities and achieve the <a href="National Preparedness Goal">National Preparedness Goal</a>.

#### **National Disaster Recovery Framework**

**(NDRF):** Provides a flexible structure that enables disaster recovery managers to operate in a unified and collaborative manner.

**National security:** Historically defined as comprehensive program of integrated policies and procedures for the departments, agencies, and functions of the United States government aimed at protecting the territory, population, infrastructure, institutions, values, and global interests of the nation. Over recent decades, national security has broadened to include threats to individual citizens and to our way of life such as pandemics, as well as to the integrity and interests of the state.

**No notification (none):** Neither site nor staff is informed beforehand of the time or place of the activity.

#### Nonpharmaceutical Interventions (Public Health Emergency Preparedness and Response Capability

11): Actions people and communities can take to help slow the spread of illness or reduce the adverse impact of public health emergencies. This capability focuses on communities, community partners, and stakeholders recommending and implementing NPIs in response to the needs of an incident, event, or threat. NPIs include isolation and quarantine; restrictions on movement and travel advisories or warnings; social distancing; external decontamination; hygiene; and precautionary protective behaviors.

See <u>Public Health Emergency Preparedness and Response Capabilities: National Standards for State, Local, Tribal, and Territorial Public Health.</u>

#### 0

**Outbreak:** The occurrence of a disease in a specific geographic area, such as a neighborhood or a community or in a population such as adolescents that exceeds what is normal for that population or area.

Online Technical Resource and Assistance Center (On-TRAC): A CDC IT system that provides state and local public health departments with a secure, user-friendly platform for requesting public health preparedness and response technical assistance and accessing tools and resources.

**Open point of dispensing (open POD):** A dispensing site that serves the public and does not have restrictions on who has access to the site. These PODs are open to everyone, including residents, visitors, commuters, or anyone else in the affected area during an incident.

**Operations-based exercises:** Include drills, functional exercises (FEs), and full-scale exercises (FSEs) used to validate plans, policies, agreements, and procedures; clarify roles and responsibilities; and identify resource gaps. Operations-based exercises are characterized by actual reaction to an exercise scenario, such as initiating communications or mobilizing personnel and resources. For details on each operations-based

exercise, see section 4-3 of the HSEEP 2020 doctrine.

**Operations section:** A section within the incident command's general staff whose major activities may include:

- Implementing strategies and developing tactics to carry out the incident objectives,
- Directing the management of all tactical activities on behalf of the incident commander,
- Supporting the development of the incident action plan to ensure it accurately reflects current operations,
- Organizing, assigning, and supervising the tactical response resources.

**Operational plans:** Describe roles and responsibilities, tasks, integration, and actions required of a jurisdiction or its departments and agencies during emergencies. Jurisdictions use plans to provide the goals, roles, and responsibilities that a jurisdiction's departments and agencies are assigned and to focus on coordinating and integrating the activities of the many response and support organizations within a jurisdiction. They also consider private sector planning efforts as an integral part of community-based planning for ensuring efficient allocation of resources. Department and agency plans do the same thing for the internal elements of those organizations. Operational plans tend to focus more on the broader physical, spatial, and time-related dimensions of an operation; thus, they tend to be more complex and comprehensive, yet less defined, than tactical plans.

**Order of succession:** Provisions to delegate authority to a representative at the time of an incident when the legal authority is unable to conduct their duties.

P

**Pandemic:** An epidemic occurring over a very large geographic area.

**Pandemic Interval Framework:** Describes the progression of an influenza pandemic using six intervals. This framework is used to guide influenza

pandemic planning and provides recommendations for risk assessment, decision-making, and action in the United States. These intervals provide a common method to describe pandemic activity which can inform public health actions. The duration of each pandemic interval might vary depending on the characteristics of the virus and the public health response. There are six pandemic intervals:

Investigation of cases of novel influenza A virus infection in humans.

When novel influenza A viruses are identified in people, public health actions focus on targeted monitoring and investigation. This can trigger a risk assessment of that virus with the Influenza Risk Assessment Tool (IRAT), which is used to evaluate if the virus has the potential to cause a pandemic.

2. <u>Recognition</u> of increased potential for ongoing transmission of a novel influenza A virus.

When increasing numbers of human cases of novel influenza A illness are identified and the virus has the potential to spread from person-toperson, public health actions focus on control of the outbreak, including treatment of sick persons.

3. <u>Initiation</u> of a pandemic wave.

A pandemic occurs when people are easily infected with a novel influenza A virus that can spread in a sustained manner from person-to-person.

4. Acceleration of a pandemic wave.

The acceleration or "speeding up" is the upward epidemiological curve as the new virus infects susceptible people. Public health actions at this time may focus on the use of appropriate nonpharmaceutical interventions in the community, such as school and child-care facility closures and social distancing), as well the use of medications including antiviral drugs and vaccines, if available. These actions combined can reduce the spread of the disease and prevent

illness or death.

5. Deceleration of a pandemic wave.

The deceleration or "slowing down" happens when pandemic influenza cases consistently decrease in the United States. Public health actions include continued vaccination, monitoring of pandemic influenza A virus circulation and illness, and reducing the use of nonpharmaceutical interventions in the community.

6. Preparation for future pandemic waves.

When pandemic influenza has subsided, public health actions include continued monitoring of pandemic influenza A virus activity and preparing for potential additional waves of infection. It is possible that a second pandemic wave could have higher severity than the initial wave. An influenza pandemic is declared ended when enough data show that the influenza virus, worldwide, is like a seasonal influenza virus in how it spreads and the severity of the illness it can cause.

**Partial notification:** Site or staff are informed beforehand that an activity will occur during a certain time but do not know the exact time or location of the activity.

**Personal protective behaviors:** Personal behaviors to prevent the transmission of infection, such as coughing into your elbow, cover sneezing, hand washing, and keeping your hands away from your face.

**Planning jurisdiction:** Defined geographic area that develops a planning strategy. For example, several counties may form a regional planning jurisdiction.

**Planning section:** A section within the incident command's general staff whose major activities may include:

- · Preparing and documenting incident action plans,
- Managing information and maintaining situational awareness for the incident,
- · Tracking resources assigned to the incident,

- Maintaining incident documentation, and
- · Developing plans for demobilization.

**Point of dispensing (POD):** A facility where MCMs are dispensed or administered during a public health emergency requiring the use of MCMs.

**Pre-identified staff:** Personnel who are rostered and trained to fulfill specific roles in an incident. Contact information for public health staff with incident management roles should be maintained and updated frequently.

Pre-incident recovery planning (jurisdictional or community): Disaster recovery planning describes the establishment of processes and protocols prior to a disaster for coordinated post-disaster recovery planning and implementation through engagement between public health and key partners and sectors, including emergency management, health care providers, community leaders, media, businesses, service providers for at-risk populations, and more. Definition adapted from the National Disaster Recovery Framework.

**Preparedness:** Actions that involve a combination of planning, resources, training, exercising, and organizing to build, sustain, and improve operational capabilities. Preparedness is the process of identifying the personnel, training, and equipment needed for a wide range of potential incidents and developing jurisdiction-specific plans for delivering capabilities.

Preparedness Toolkit (Prep Toolkit): A Web-based application that allows the whole community access to a wide variety of resources to manage preparedness activities. The system is designed to support implementation of the NPS by providing exercise planners, program managers, resource typing and mutual aid coordinators, threat and hazard planners, and other key stakeholders with access to technologies that align to the six NPS elements. Prep Toolkit supplies a technology platform that supports implementation of HSEEP and aids exercise planners in program management, design and development, conduct, evaluation, and improvement planning.

See <a href="https://preptoolkit.fema.gov/hseep-resources">https://preptoolkit.fema.gov/hseep-resources</a> for more information.

**Primary point of dispensing (primary POD):** The facility designated in advance as the priority site to activate first to issue MCMs during a public health emergency.

**Promising practices:** Peer-validated techniques, procedures, and solutions that prove successful and are solidly grounded in actual experience in operation, training, and exercises.

**Promulgated plan:** A plan that is officially announced, published, or made known to the public.

**Public health emergency:** An occurrence or imminent threat of widespread or severe damage, injury, or loss of life or property resulting from a natural phenomenon or human act.

Public Health Emergency Preparedness (PHEP) cooperative agreement: Since 2002, the PHEP cooperative agreement has been a critical source of funding for 62 state, local, and territorial public health departments across the nation. This funding helps health departments build and strengthen their abilities to successfully respond to a range of public health threats, including infectious diseases, natural disasters, and biological, chemical, nuclear, and radiological threats. Preparedness activities funded by the PHEP cooperative agreement are specifically for the development of emergency-ready public health departments that are flexible and adaptable.

**Public Health Emergency Preparedness and Response Capabilities composition:** Each capability standard comprises capability functions, and each capability function contains specific capability tasks that are supported by multiple capability resource elements.

 <u>Capability Title and Definition</u>: Description of the capability as it applies to state, local, tribal, and territorial public health agencies. Each definition includes a list of potential partners

- and stakeholders with which jurisdictions may consider working to achieve the capability.
- Capability Functions: Critical segments of the capability that must occur to achieve the capability definition.
- Capability Tasks: Action steps aligned to one or more capability functions. Capability tasks must be accomplished to complete a capability function.
- Capability Resource Elements: Resources a
  jurisdiction should have or have access to in order
  to successfully perform capability tasks associated
  with capability functions. Resource elements are
  listed sequentially to align with corresponding
  tasks in each function. While not necessarily listed
  first, "priority" resource elements are potentially
  the most critical for completing capability tasks
  based on jurisdictional risk assessments and
  other forms of community input. There are three
  categories of capability resource elements:
- Preparedness (P): Components to consider within existing operational plans, standard operating procedures, guidelines, documents, or other types of written agreements, such as contracts or MOUs.
- Skills and Training (S/T): General baseline descriptions, competencies, and skills that personnel and teams should possess to achieve a capability.
- Equipment and Technology (E/T): Infrastructure
  a jurisdiction should have or have access to with
  enough quantities or levels of effectiveness to
  achieve the intent of any related capability task.

Public Health Laboratory Testing (Public Health Emergency Preparedness and Response Capability 12): The ability to implement and perform methods to detect, characterize, and confirm public health threats. It also includes the ability to report timely data, provide investigative support, and use partnerships to address actual or potential exposure to threat agents in multiple matrices, including clinical specimens and food, water, and other environmental samples. This capability supports passive and active surveillance

when preparing for, responding to, and recovering from public health threats and emergencies. PHEP funding supports laboratories within the national network of Laboratory Response Network (LRN) for Biological Threats (LRN-B) and LRN for Chemical Threats. See <a href="Public Health Emergency Preparedness">Public Health Emergency Preparedness</a> and Response Capabilities: National Standards for State, Local, Tribal, and Territorial Public Health.

**Public health role:** In planning or during a response, public health has three roles:

- 1. Lead primary responsibility for preparedness planning or response activities;
- 2. Support shared collaboration for preparedness planning or response activities; or
- 3. No role no direct involvement in planning or response activities.

## Public Health Surveillance and Epidemiological Investigation (Public Health Emergency Preparedness and Response Capability 13):

The ability to create, maintain, support, and strengthen routine surveillance and detection systems and epidemiological investigation processes. It also includes the ability to expand these systems and processes in response to incidents of public health significance.

See <u>Public Health Emergency Preparedness and</u>
<u>Response Capabilities: National Standards for State,</u>
Local, Tribal, and Territorial Public Health.

**Public health system:** All public, private, and voluntary entities that contribute to the delivery of the essential public health services within a jurisdiction.

**Public information officer (PIO):** A member of the incident command staff responsible for interfacing with the public, the media, other agencies, and stakeholders to provide incident-related information and updates based on changes in the status of the incident or planned event.

#### Q

**Quarantine:** The separation and restriction of movement of people exposed to a contagious disease to see if they become sick.

#### R

#### Rapid-dispensing model (or nonmedical model):

Refers to a modification of the medical model of dispensing that increases the dispensing throughput. Persons might receive a less comprehensive screening form; steps in the dispensing process might be combined or eliminated; head of household might be allowed to pick up MCM regimens for others; and trained nonmedical personnel may dispense MCMs under limited supervision from licensed medical professionals.

**Receipt, stage, store (RSS) facility:** Acts as the hub of the distribution system of the state or jurisdiction to which are deployed.

**Regimens per hour (RPH):** The regimens or courses of MCMs issued within a certain period. For example, regimen per hour is the number of unit regimens or courses of MCMs issued within 60 minutes. This is not to be confused with throughput, which focuses on the number of people served at the POD within a certain timeframe.

**Regional distribution site (RDS) or local distribution site (LDS):** A site or facility selected to receive MCMs from the RSS facility for further breakdown and distribution to determined dispensing sites, such as PODs.

**Request:** A formal application to ask for a specific asset needed during an emergency or incident.

**Resources:** Personnel and major assets available for assignment to incident operations.

**Responsible entity or entities:** An organization at the recipient or subrecipient level that is accountable for completing the specific activity or performance element associated with one or more PHEP

requirements. Recipient entities typically include the recipient's central office and, in some states, regional or district offices operated by the state. Subrecipient entities usually refer to autonomous regional, district, or local health departments. Occasionally this also may refer to local boards of health, coalitions, or other types of organizations.

**Responder:** Any individual responding to the public health task or mission, dependent on the jurisdiction.

#### Responder Safety and Health (Public Health Emergency Preparedness and Response Capability

14): The ability to protect public health and other emergency responders during pre-deployment, deployment, and post-deployment.

See <u>Public Health Emergency Preparedness and Response Capabilities: National Standards for State, Local, Tribal, and Territorial Public Health.</u>

**Response:** Immediate actions to save lives, protect property and the environment, and meet basic human needs. Response also includes the execution of emergency plans and actions to support recovery.

**Root cause analysis:** A method used to trace the origin of an event back to earlier events and their respective causes. It focuses on identifying the most basic cause or factor as to why an expected action or task did not occur or was not performed as expected. Questions should be considered to narrow down the cause of concern such as: Were the objectives of each critical task met? If not, what factors contributed to the result? What improvements are required? Are other resources needed?

#### S

**Safety officer:** A member of the incident command staff who monitors incident operations and advises the incident commander on all matters relating to safety, including the health and safety of incident management personnel.

**Scalability:** The ability to expand or decrease operations as dictated by the needs of the response.

**Secondary point of dispensing (POD):** A site designated to be activated for dispensing or administering MCMs after the primary POD based on the incident response requirements.

**Seminars:** Sessions that generally orient participants to or provide an overview of authorities, strategies, plans, policies, procedures, protocols, resources, concepts, and ideas. As a discussion-based exercise, seminars can be valuable for entities that are developing or making major changes to existing plans or procedures. Seminars can be similarly helpful when attempting to assess or gain awareness of the capabilities of interagency or inter-jurisdictional operations.

**Site activation:** The ability to contact and ensure that facilities are available for emergency response functions.

**Site availability:** The capacity for a facility to be ready to be turned over to the health department to begin their setup operations after receiving the notification for site activation.

**Situational awareness:** Capturing, analyzing, and interpreting data to inform decision making in a continuous and timely cycle. National health security calls for both routine and incident-related situational awareness. Situational awareness requires not only coordinated information collection to create a common operating picture but also the ability to process, interpret, and act upon this information. Action, in turn, involves making sense of available information to inform current decisions and making projections about likely future developments. Situational awareness helps identify resource gaps, with the goal of matching available and identifying additional resources to current needs. Ongoing situational awareness provides the foundation for successful detection and mitigation of emerging threats, better use of resources, and better outcomes for the population.

**Social connections:** Refers to personal, including family, friends, and neighbors, and professional,

including service providers and community leaders, relationships among community residents.

**Staff assembly:** The ability of staff to report to their assigned stations in a timely manner. Staff assembly can occur at a physical location, such as a department or an emergency operations center, virtually, through a web-based interface, such as WebEOC, or a combination of both.

**Staff notification:** The ability to contact and mobilize staff to perform emergency response functions.

Standard operating procedure (SOP): SOPs or operating manuals are complete reference documents that detail the procedures for performing a single function or several interdependent functions. Collectively, practitioners refer to both documents as SOPs. SOPs often describe processes that evolved institutionally over the years or document common practices so that institutional experience is not lost to the organization because of staff turnover. Sometimes they are task specific, for example, how to activate a siren system or issue an emergency alert system message.

**State health official (SHO):** An appointed senior official who plays a critical role in emergency preparedness and response, including making strategic and tactical decisions and communicating with key partners.

**Strategic National Stockpile (SNS):** A federal resource of MCMs for use in a public health emergency severe enough to exhaust local resources.

**Strategic plans:** Documents that describe jurisdictional needs to meet its emergency management or homeland security responsibilities over the long term. These plans are driven by policy from senior officials and establish planning priorities.

**Subject matter expert (SME):** An individual recognized as having expert knowledge about and specialized experience in a subject area.

#### Т

**Tabletop exercise (TTX):** A discussion-based exercise in response to a scenario, intended to generate a dialogue of various issues to facilitate a conceptual understanding, identify strengths and areas for improvement, and achieve changes in perceptions about plans, policies, or procedures.

**Technical assistance:** Advice, assistance, or training pertaining to program development, implementation, maintenance, or evaluation provided by a funding agency.

**Tertiary point of dispensing (POD):** A site considered the third in place or order for activation to issue MCMs during a public health emergency.

Three tiers of planning: Strategic, operational, and tactical: Strategic planning sets the context and expectations for operational planning, while operational planning provides the framework for tactical planning. All three tiers of planning occur at all levels of government.

**Third-party logistics (3PL):** A company that works with shippers to manage their logistics.

Threat and Hazard Identification and Risk Assessment (THIRA): A four- step, common risk assessment process that helps the whole community—individuals, business, faith-based organizations, nonprofit groups, schools, academia, and all levels of government—understand its risks and estimate capability requirements.

**Threats:** Three category types, which include natural threats, such as floods, tornadoes, earthquakes, hurricanes, and ice storms; technical or man-made threats, such as radiological, chemical, biological, mechanical, and electrical; and intentional acts, such as terrorism, demonstrations, bomb threats, assaults, theft, and computer security.

**Throughput:** The number of people receiving MCMs at a POD during a certain amount of time. For example,

if 6,000 people visit POD over a 12-hour operational period, then the throughput is 6,000 persons/12 hours = 500 people/hour. This is not to be confused with the term "regimen," which is defined as the MCMs issued during a certain amount of time.

**Tiered approach:** A systematic and flexible strategy to ensure the entire population is served through POD models that are implemented according to the individual needs of the jurisdiction or community.



**Vaccination:** Injection of a killed microbe to stimulate the immune system against the microbe, thereby preventing disease. Vaccinations, or immunizations, work by stimulating the immune system, the natural disease-fighting system of the body.

**Vaccine:** A product that produces immunity therefore protecting the body from the disease. Vaccines are administered through needle injections, by mouth, and by aerosol.

**Vaccine information statements (VIS):** Produced by CDC, these sheets explain both the benefits and risks of the vaccine-to-vaccine recipients. Federal law requires that health care staff provide a VIS to a patient, parent, or legal representative before each dose of certain vaccines.

**Vendor:** An agency or organization that will complete a function or provide a service.

Virtual assembly: The use of teleconference or Internet-based technology to convene two or more individuals in a real-time exchange of information, ideas, or thoughts to facilitate efficient decision-making. This can include, but is not limited to, teleconferencing, Web-based meetings, and other types of online interactive systems and technologies in which voice or visual exchange of information is present. Virtual assembly does not include an active e-mail exchange with all parties or other types of time-delayed communications that do not allow for an immediate feedback or response discussion.

**Virtual Initiatives Program:** A TTX, usually regional, that focuses on enhancing CDC technical assistance and MCM capabilities. The program is led by CDC's Center for Preparedness and Response Division of Emergency Operations (CPR DEO).

**Voice over Internet Protocol (VoIP):** A technology that makes voice calls using a broadband Internet connection instead of a regular (or analog) phone line.

**Volunteer:** Individual or group who contributes time or skills to support the public health agency's response or is assigned responsibilities not defined in the volunteer's primary job description that supports the public health agency's response, including public health, medical, and nonmedical personnel. Different jurisdictions may not recognize "volunteers" in a response. This definition is meant to provide broad interpretation of how "volunteers" are identified. In jurisdictions where volunteers are not defined or used because of legal or human resource restrictions, "responder" may be considered equivalent.

### Volunteer Management (Public Health Emergency Preparedness and Response Capability 15):

The ability to coordinate with emergency management and partner agencies to identify, recruit, register, verify, train, and engage volunteers to support the jurisdictional public health agency's preparedness, response, and recovery activities during predeployment, deployment, and post deployment. See Public Health Emergency Preparedness and Response Capabilities: National Standards for State, Local, Tribal, and Territorial Public Health.

#### W

Whole Community: A guiding principle that:

- Involves people in the development of national preparedness documents and
- Ensures their roles and responsibilities are reflected in the content of the materials.

Whole community includes:

- Individuals and families, including those with access and functional needs,
- Businesses,
- Faith-based and community organizations,
- · Nonprofit groups,
- Schools and academia.
- Media outlets, and
- All levels of government, including state, local, tribal, territorial, and federal partners.

**Workshop:** A discussion-based exercise often employed to develop policy, plans, or procedures. While similar to seminars, workshops differ in two important aspects: Participant interaction is increased, and the focus is placed on achieving or building a product. Effective workshops entail the broadest attendance by relevant stakeholders. Products produced from a workshop can include new SOPs, EOPs, COOP plans, or mutual aid agreements. To be effective, workshops should have clearly defined objectives, products, or goals and should focus on a specific issue.

### **Appendix B: 24/7 Emergency Contact Drill**

#### **Overview**

#### Importance of This Drill to PHEP Recipients

Timely communication between on-call epidemiologists and laboratorians and vice versa is critical for effective public health emergency response. As stewards of PHEP funds, recipients play a crucial role in ensuring effective and efficient communication between laboratory and epidemiology staff and for fostering improvements in communication systems in response to gaps revealed by exercises and real incidents.

#### **Measure Purpose**

The purpose of PHEP 24/7 Emergency Contact (Bidirectional) Drill, formerly PHEP 12.2, emergency contact drill, is to ensure a timely and effective response to incidents of public health significance by promoting rapid communication between the on-call epidemiologist and the on-call laboratorian and vice versa. The measure is **not intended** to adhere to or assess CDC's emergency notification protocol with state public health laboratories or state epidemiologists. Although conducted by CDC's Emergency Operations Center (EOC), the drill is <u>not</u> an EOC or Laboratory Response Network (LRN) measure of performance; it is strictly a PHEP performance measure that examines system-level performance at the jurisdictional level. It does not replace or substitute any other CDC drill, such as the Laboratory Response Network (LRN) notification drill.

#### **Measure Details**

The 24/7 emergency contact drill applies to 53 PHEP recipients: 50 states, Los Angeles County, New York City, and Washington, D.C. The 24/7 emergency contact drill is **bidirectional**; therefore, two drills are held each budget period, one in each "direction." For example, as listed under the following *Drill Directions for Recipients* for Budget Periods 1,3, and 5, in Drill #1 the on-call LRN-B *laboratorian* is contacted first by CDC's EOC. In Drill #2 the on-call *epidemiologist* is contacted first by CDC's EOC. The drills can occur at any point during the budget period.

Drills will be **unannounced** and conducted between 8 p.m. and 11 p.m. (recipient's local time) over a five-day period, Monday through Friday. The order of the drills may vary. For instance, Drill #2 of a drill cycle may be conducted before Drill #1 of the cycle. The following graphic illustrates the flow of direction for Drills #1 and #2.

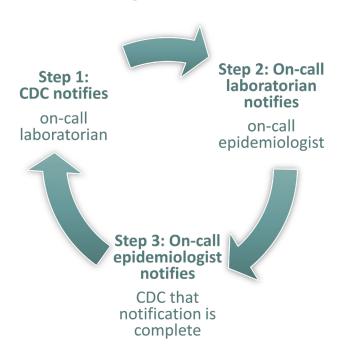
#### **Diagram 1: Drill Directions for Recipients**

#### 2022-2023 (BP4) Drill Direction

Drill #1: CDC EOC $\rightarrow$ LRN-B $\rightarrow$ EPI $\rightarrow$ CDC EOC

Drill #2: CDC EOC→EPI→LRN-C→CDC EOC

#### Drill #1

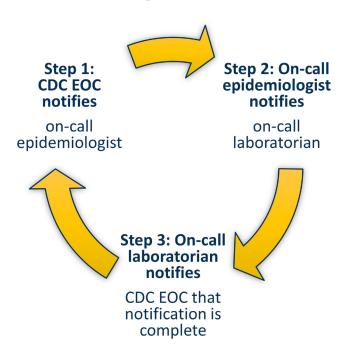


#### 2021-2022 (BP3) and 2023-2024 (BP5) Drill Direction

Drill #1: CDC EOC $\rightarrow$ LRN-C $\rightarrow$ EPI $\rightarrow$ CDC EOC

Drill #2: CDC EOC→EPI→LRN-B→ CDC EOC

#### Drill #2



The time to complete the drill is measured using a start time and a stop time. The **performance target is 45 minutes**.

**Start Time:** Date and time that the CDC EOC first dials the contact number for the appropriate on-call laboratorian or epidemiologist, depending on drill

direction.

**Stop Time:** Date and time the on-call laboratorian or epidemiologist, depending on drill direction, contacts the CDC EOC that the drill notification cycle is

complete.

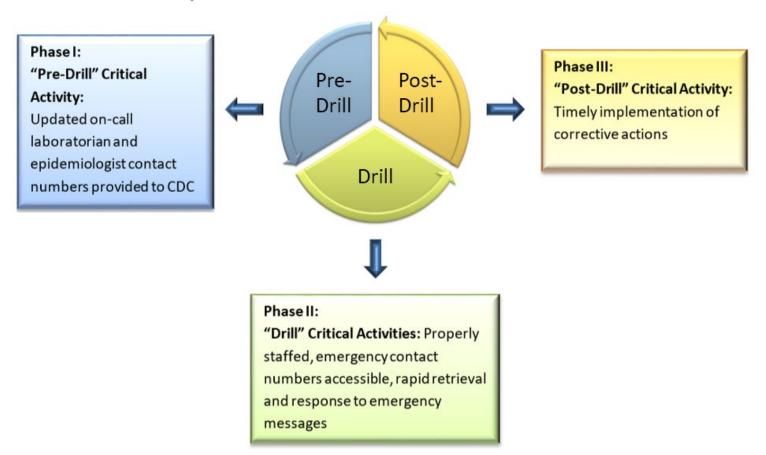
#### **Drill Process**

The 24/7 emergency contact drill consists of three (3) major phases:

- Phase I: Pre-drill
- · Phase II: Drill
- · Phase III: Post-drill

Each phase comprises various activities that must be completed to ensure the successful completion of the 24/7 emergency contact drill. Failure to complete a critical activity within each drill segment may result in pitfalls that may prevent the recipient from successfully completing the drill within the 45-minute time target. The critical activities for each drill segment are identified in Diagram 2.

#### 24/7 Drill Phases and Critical Activities for Drill Success



#### Phase I: Predrill Activities

To complete this phase successfully, two tasks should be completed.

#### Task 1: Verify and update on-call contact numbers

For CDC's EOC to initiate the drill, correct contact information for either the on-call laboratorian or the on-call epidemiologist, depending on the drill direction, must be available.

The PHEP director should ensure that CDC's EOC uses the correct information by ensuring that

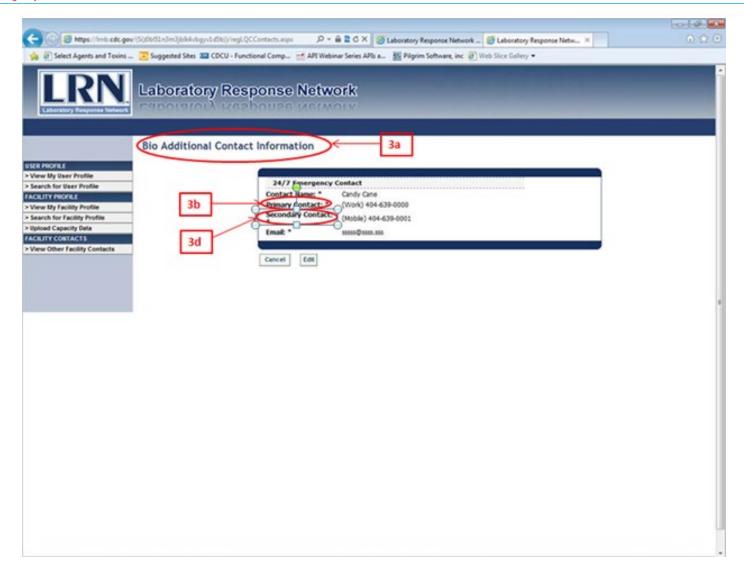
- The PHEP program is aware of and has access to the on-call epidemiologist and alternate on-call epidemiologist contact information from the state epidemiologist.
- The state LRN director (biological and chemical) keeps updated contact information on file with CDC's LRN program offices by updating on-call LRN-B and LRN-C laboratorian contact information on the LRN website at <a href="https://sams.cdc.gov">https://sams.cdc.gov</a>.

#### To update the on-call LRN-B and LRN-C laboratorian contact information

- The individuals at the recipient level with the LRN-B website role of "Lab Super User" and with the LRN-C I role of "Chem Lab Super User" have the ability to update or modify on-call contact information.
- · Access the LRN website: https://sams.cdc.gov.

#### To update the on-call LRN-B laboratorian contact information

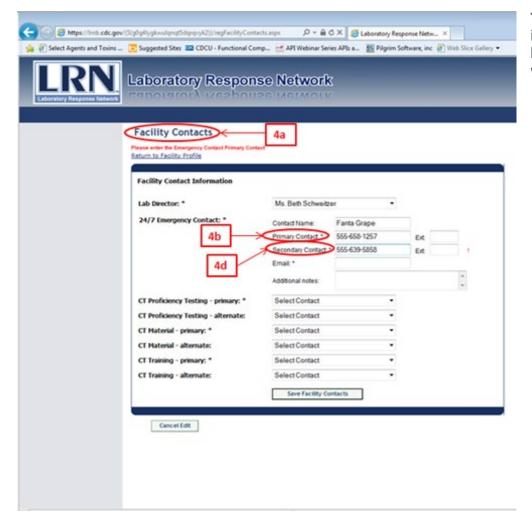
- Go to the Bio Additional Contact Information page.
- Under the Responsible Official box, click "24/7 Emergency Contact," "Primary Contact."
- Enter the number to contact the on-call LRN-B laboratorian during nonregular business hours, including after-hours, evenings, weekends, and holidays.
- Then click "24/7 Emergency Contact," "Secondary Contact."
- Enter the alternate number to contact the on-call LRN-B laboratorian during nonregular business hours, including after regular hours, evenings, weekends, and holidays.



Note: CDC staff may request that the PHEP director verify on-call and alternate on-call laboratorian contact numbers at any time.

#### To update after-hours and alternate on-call LRN-C laboratorian contact information

- Go to the Chem Facility Contacts page.
- Under the Facility Contact Information box, click "24/7 Emergency Contact," "Primary Contact."



To verify or change on-call epidemiologist contact information, such as the contact number during nonregular business hours, including after regular hours, evenings, weekends, and holidays

- Log in to Epi-X at <a href="https://epix2.cdc.gov">https://epix2.cdc.gov</a>.
- Click My Profile from the top navigation menu.
- Scroll down to the On-Call Epidemiologist Contact Information section.
- Click in the box to indicate that you are an on-call epidemiologist for your state/territory/locality.
- Select your jurisdiction in the state drop-down list and, if applicable, select the appropriate locality.
- Enter a primary telephone number in the Primary On-Call Telephone field.
- A Notes field is included if you want to include additional information, such as "this number is our after-hours answering service, and the service connects with the on-call epidemiologist..."
- Enter a secondary telephone number in the Secondary On-Call Telephone field, if appropriate.
- Enter a tertiary telephone number in the Tertiary On-Call Telephone field, if appropriate.
- Complete the dates you are on-call in the On-Call Period section. This information will automatically populate in the On-Call Roster that can be accessed by clicking the On-Call Roster link located in the left navigation of the *Epi-X* home page.
- Click the Save Changes button at the bottom of the page.

**Note:** On-call contact information must be valid for after-hour notifications. CDC strongly encourages PHEP directors to communicate with their jurisdictional state epidemiologist to ensure awareness and access to the on-call and alternate on-call contact information. CDC staff may request that the PHEP directors verify on-call and alternate on-call epidemiologists' contact numbers at any time.

#### Task 2: Ensure on-call staff have/have access to on-call contact numbers

PHEP directors should ensure that the on-call laboratorians and on-call epidemiologists have access to each other's contact information. CDC's EOC only *initiates* the drill; the on-call laboratorian or the on-call epidemiologist is responsible for continuing the drill by calling the next person, who must then call CDC's EOC to complete the drill.

PHEP directors are responsible for ensuring that lines of communication are identified and clear, and contact information between these two key entities (laboratory and epidemiology) is known, understood, shared, and tested.

#### Phase II: Drill Activities

- Depending on the drill direction, CDC will obtain the most recent on-call laboratorian and epidemiologist contact numbers from the appropriate source.
- Using the updated on-call contact information, DSLR's Evaluation and Analysis Branch will generate a data collection spreadsheet for CDC's EOC watch officers to conduct the drills.
- CDC's EOC watch officers will use the data collection spreadsheet and a standardized call script to conduct the drill calls. If the on-call contact that is listed cannot be reached, CDC's EOC watch officers will leave a message and wait 10 minutes for the on-call contact to return the call to CDC's EOC watch officer before calling the alternate on-call contact number, if one is provided. If no alternate on-call contact number is listed, CDC's EOC watch officer will dial the on-call contact number again.
- CDC's EOC watch officers will record drill start time and stop time as well as the names of the on-call laboratorian and epidemiologist participating in the drill.

**Start Time:** Date and time that CDC's EOC first dials the contact number for the appropriate on-call laboratorian or epidemiologist, depending on drill direction.

**Stop Time:** Date and time the on-call laboratorian or epidemiologist (depending on drill direction) contacts CDC's EOC that the drill notification cycle is complete.

• CDC's EOC will conduct drill calls between the hours of 8 p.m. and 11 p.m., local (recipient) time, Monday through Friday.

#### **Phase III: Post-drill Activities**

- CDC's EOC will provide DSLR with the completed drill data collection worksheets with recipients' drill start times, stop times, drill dates, and names and contact phone numbers of the participating epidemiologists and laboratorians.
- All drill data collected by CDC's EOC will be provided to DSLR for analysis and reporting.
- Recipients that do not complete the drill cycle within four hours will receive drill notifications with a "did not complete" rating. During follow-up, these recipients will be asked to state the challenges, barriers, or root causes preventing them from competing the drill, as well as proposed corrective actions. Recipients must provide root causes, corrective actions, and the corrective action implementation timeframe to DSLR within 30 calendar days of receiving results.
- DSLR will email a copy of each recipient's official drill notification to the recipient and copy the recipient's project officer.
- Recipients are expected to confirm receipt of the email and notify the appropriate individuals, such as the laboratory director of the participating laboratory and the state epidemiologist, of the drill results. Recipients are to consult with the laboratories and epidemiologists during the drill verification process to ensure accuracy of drill results.
- DSLR staff will follow up with recipients to verify the initial results before preparing a final report.
- Results of the 24/7 emergency contact drills should be used to encourage program and s ystem improvement within recipient jurisdictions as well as drill execution by CDC.

# Appendix C: ORR Elements Common to the Public Health Accreditation Board (PHAB) and Project Public Health Ready (PPHR) Standards

# **Section 1: Jurisdictional Descriptive and Demographic Information**

FORMS: Jurisdictional Structure Sheet (JSS), Partner Planning Sheet (PPS), Workforce Development and Training (WDT)

#### **Jurisdictional Structure Sheet**

ORR Element	PHAB version 1.5 Measures	PPHR 10.0 Criteria
JSS2.a Accreditation.  a. Public Health Accreditation Board (PHAB).	State and directly funded local recipients (excluding Chicago) utilize APHL survey and LRN-B and C data for capability and Operations elements related to cap 12.  PHAB's public health department accreditation standards address the array of public health functions set forth in the 10 Essential Public Health Services. Public health department accreditation standards address a range of core public health programs and activities including public health preparedness. If current PHAB accreditation is substantiated, Capability 13, Public Health Surveillance and Epidemiological Investigation is exempt from the ORR, which overlaps substantially with Capability 13 ORR review.	
JSS2.b Recognition  b. Project Public Health Ready (PPHR).		PPHR is a criteria-based training and recognition program created by NACCHO and CDC to help LHDs develop core public health preparedness competencies. This intensive 18-month program provides LHDs with the structure to build training and preparedness capacity using a continuous quality improvement model. Local planning jurisdictions with current PPHR recognition may be exempt from Section 2: Evaluation of Plans (capability planning elements) of the ORR. States will designate any local exemptions as applicable.  If current PPHR recognition is substantiated, states have the option of waiving any of the 15 planning capabilities in the local ORR.

#### **Partner Planning Sheet(PPS)**

ORR Element	PHAB version 1.5 Measures	PPHR 10.0 Criteria
PPS1.a-g Partner detail.		<b>j3.</b> The plan describes at-risk individuals within the jurisdiction, consistent with the definition of at-risk
a. Partner name.		individuals found in the PPHR glossary.
b. Access and functional needs group represented.		<b>j2.</b> The application contains a policy or process
c. Preparedness phase of partner engagement (pre-incident, response, recovery).		for continuous development and maintenance of community partnerships.
d. Participation in jurisdictional risk assessment.		<b>j1.</b> The application contains evidence of collaboration with community stakeholders, including at-risk
e. Communication support (public information and warning).		individuals, and engagement with the larger community regarding preparedness activities/processes.
<ul> <li>f. Exchange of information between governmental agencies (information sharing).</li> </ul>		<b>k2.</b> The plan describes the process and procedures used
g. Participation in training.		to develop accurate, timely messages to communicate necessary information to the public, including at-risk
h. Participation in exercises or incidents/events.		individuals, during an emergency.
Par3.a-b Joint exercise with emergency management and HCC.	Measure 2.3.4A Joint exercises for	
a. Participating partners.	rapid detection, investigation, and containment/mitigation of public	
b. HHS regional participation (select all that apply).	health problems.	

# **Workforce Development and Training (WDT)**

ORR Element	PHAB version 1.5 Measures	PPHR 10.0 Criteria
<b>WDT1.a-b</b> Workforce development for preparedness includes	Measure 8.2.3A: Professional and career development for all staff.	Measure #3: Completion and maintenance of workforce development plan and staff competencies,
a. Training plans and		sections A (training topics), C (training delivery), and D (workforce development, maintenance, and tracking).
b. Documentation and tracking.		

#### **Section 2: Evaluation of Plans**

**FORMS:** Capability 1: Community Preparedness, Capability 2: Community Recovery, Capability 3: Emergency Operations Coordination, Capability 4: Emergency Public Information and Warning, Capability 5: Fatality Management, Capability 6: Information Sharing, Capability 7: Mass Care, Capability 8: Medical Countermeasure Dispensing and Administration, Capability 9: Medical Materiel Management and Distribution, Capability 10: Medical Surge, Capability 11: Nonpharmaceutical Interventions, Capability 12: Public Health Laboratory Testing, Capability 13: Public Health Surveillance and Epidemiological Investigation, Capability 14: Responder Safety and Health, Capability 15: Volunteer Management

#### **Capability 1: Community Preparedness**

ORR Element	PHAB version 1.5 Measures	PPHR 10.0 Criteria
<b>Cap1.1a</b> Date of most recently conducted jurisdictional risk assessment (JRA) or equivalent.	Measure 1.1.1 S: A state partnership that develops a comprehensive state community health assessment of the population of the state.  Measure 1.1.2 S: A state level community health assessment.	<b>j1.</b> The application contains evidence of collaboration with community stakeholders, including at-risk individuals, and engagement with the larger community regarding preparedness activities/processes.
<b>Cap1.1b</b> Hazards identified in the JRA.	The state health department must document the collaborative process used to identify and collect data and information, identify health issues, and identify existing state assets and resources to address health issues (from 1.1.2.S).	e1. The plan includes a hazard analysis of threats (e.g., chemical/nuclear facilities, floods, extreme weather events) and unique jurisdictional characteristics and vulnerabilities that may affect a public health response to an emergency event

#### **Capability 2: Community Recovery**

ORR Element	PHAB version 1.5 Measures	PPHR 10.0 Criteria
<ul> <li>Cap2.1a-f Community recovery (post-incident) plans address</li> <li>a. Assessment of public health recovery needs,</li> <li>b. Assessment of recovery services provided by the public health system,</li> <li>c. Mental/behavioral health,</li> <li>d. Environmental health,</li> <li>e. Human/social services, and</li> <li>f. Review of integrated recovery coordination plans with key</li> </ul>		<ul> <li>y3. The plan describes the agency's role in recovery in the following areas.</li> <li>y3i. Identification and assessment of recovery needs.</li> <li>y3ii. Identification and assessment of recovery assets.</li> <li>y3iii. Provision/rebuilding of essential health, medical, and mental/behavioral health services.</li> <li>y3iv. Collaboration with partners, including community organizations, emergency management, and health care organizations.</li> </ul>
community partners.  Cap2.2 Process for notifying/informing the community of available public health services.		y3v. Public communications.

## **Capability 3: Emergency Operations Coordination**

ORR Element	PHAB version 1.5 Measures	PPHR 10.0 Criteria
<b>Cap3.1a</b> Date of most recent preparedness plans (or annexes) review or update.	Measure 5.4.1: A Process for the development and maintenance of an all- hazards emergency operations plan (EOP).	<b>a2</b> . The organization of the plan is consistent with the local/ state emergency management agency's response plan and complies with the National Incident Management System (NIMS).
		<b>c2.</b> The plan describes the procedure the agency will use to update and revise its plan on a regular basis.
<b>Cap3.1b</b> Subject matter experts involved in developing plans.	Measure 5.4.1 A requires documentation of collaborative planning with other government agencies and coordination with emergency response partners.	
<b>Cap3.2a-e</b> EOC or public health functions within another EOC, including		<b>f1.</b> The plan contains a diagram and a narrative that describes triggers for activation of the all-hazards EOP.
<ul><li>a. Pre-event indicators,</li><li>b. Notifications,</li></ul>		<b>g4.</b> The plan describes the agency's process for assimilating and integrating into the operations center (i.e., departmental operations or emergency operations center).
c. Levels of activation,		<b>g6.</b> The command-and-control structure addresses:
<ul><li>d. Staffing, and</li><li>e. Demobilization.</li></ul>		<ul> <li>Staff roles, responsibilities, and concept of operations for Emergency Support Function (ESF) 8;</li> </ul>
e. Demodifization.		Response actions that will take place;
		When the response actions will take place;
		Under whose authority the actions will take place; and
		How response actions will be documented.
		<b>h5.</b> The plan identifies how long the lead staff will have to report to the designated locations.

ORR Element	PHAB version 1.5 Measures	PPHR 10.0 Criteria
<b>Cap3.3a-I</b> Plans include identified general and command staff roles:		<b>h1.</b> The plan contains a list, a table, or other documentation identifying the necessary roles to be filled during a response
a. Incident commander /unified command.		operation to any hazard.
b. Finance/administration section chief.		<b>h2.</b> The plan contains a roster of the primary, secondary, and tertiary staff or community resources to cover the command
c. Logistics section chief.		and general leadership roles during a response operation based on NIMS.
d. Operations section chief.		
e. Planning section chief.		
f. PIO.		
g. Chief medical officer.		
h. Chief science officer.		
i. Epidemiologist.		
j. Infectious disease/Influenza SME.		
k. Liaison officer.		
I. Safety officer.		

## **Capability 4: Emergency Public Information and Warning**

ORR Element	PHAB version 1.5 Measures	PPHR 10.0 Criteria
Cap4.1a-b Plans describe roles and responsibilities for  a. PIO and b. Deputy PIO.	Measure 3.2.3 A: Communication procedures to provide information outside the health department.  Required documentation must include a designated staff position as the PIO.	<ul> <li>k1. The evidence demonstrates a concept of operations for emergency public information and warning by addressing:</li> <li>k1i. Staff roles,</li> <li>k1ii. Response actions,</li> <li>k1iii. When the actions take place,</li> <li>k1iv. Under whose authority, and</li> <li>k1v. How response actions will be documented.</li> <li>k1i. Staff roles and responsibilities as related to ESF #8: Public Health and Medical Services.</li> </ul>
<ul> <li>Cap4.2a-c Joint information system (JIS) process and components include</li> <li>a. Integration with emergency management and other National Incident Management Systems (NIMS) partners;</li> <li>b. Process for establishing and participating in a Joint Information Center (JIC); and</li> <li>c. Process for identifying a JIC representative.</li> </ul>	Measure 2.4.2 A: A system to receive and provide urgent and nonurgent health alerts and to coordinate an appropriate public health response.	
Cap4.3a-c Procedures in place for crisis and emergency risk communications (CERC) to the public.  a. Message development.  b. Message dissemination.  c. Process for periodic review of dissemination plan with key community partners.	Measure 3.1.3 A: Efforts to specifically address factors that contribute to specific populations' higher health risks and poorer health outcomes  Measure 3.2.3 A: Communication procedures to provide information outside the health department.  Measure 2.4.3 A: Timely communication provided to the general public during public health emergencies.	<ul> <li>k4. The plan describes the process and procedures used to approve messages to communicate necessary information to the public during an emergency.</li> <li>k5. The plan describes the process and procedures used to disseminate messages to communicate necessary information to the public, including at-risk individuals, during an emergency.</li> </ul>
Cap4.4a-b Process or procedures in place to address inquiries about an incident from the  a. Public and  b. Media.	Measure 3.2.5 A: Information available to the public through a variety of methods.	

#### **Capability 5: Fatality Management**

ORR Element	PHAB version 1.5 Measures	PPHR 10.0 Criteria
<b>Cap5.1a-f</b> During a mass fatality incident describe public health's role for		<b>q4.</b> The plan describes how death certificates and other vital records will be handled during emergencies that involve mass fatalities.
<ul> <li>a. Electronic death registration system (EDRS) reporting (select lead, support, or no role),</li> </ul>		<b>v3.</b> The plan identifies indicators that will suggest that an event has occurred that could exceed the ordinary capacity of the agency and, possibly, the surge capacity of the agency.
<ul> <li>b. Issuing death certificates (select lead, support, or no role),</li> </ul>		<b>q3.</b> The plan describes how the deceased are processed and stored
c. Identifying triggers that prompt public health engagement or activation,		during a mass fatality incident, including roles of the lead agency and any applicant support roles.
<ul> <li>d. Identifying sites for interim storage and disposition of human remains (select lead, support, or no role),</li> </ul>		
<ul> <li>e. Personal protective equipment (PPE) training for medical examiner/coroner (ME/C) fatality management (select lead, support, or no role), and</li> </ul>		
f. Implementing a tracking system for the identification of recovered remains (select lead, support, or no role).		
Cap5.2a-f Fatality management operation plans include		<b>q2.</b> The plan contains a detailed description of all applicant roles in managing mass fatalities in the local jurisdiction.
a. Partner communication,		managing mass ratainties in the local jurisdiction.
b. Surveillance (select lead, support, or no role),		
c. Mortality reporting (select lead, support, or no role),		
d. Supplies (select lead, support, or no role),		
e. Family call/assistance centers (select lead, support, or no role), and		
f. Behavioral/ mental health services (select lead, support, or no role).		

#### **Capability 6: Information Sharing**

ORR Element	PHAB version 1.5 Measures	PPHR 10.0 Criteria
<b>Cap6.1a-b</b> Plans for partner information exchange include:		<b>12.</b> The plan describes the process and procedures necessary to coordinate the communications and development of messages among partners during an
a. Partner engagement and		emergency.
b. Communication platform.		
<b>Cap6.2a-c</b> Plans in place for information sharing support situational awareness and education and include		<b>14.</b> The plan describes the process of sending, receiving, and acknowledging receipt of health alert messages between multiple users.
a. Content and development,		<b>I5.</b> The plan includes a template for health alert messages, or the application includes at least one sample health alert message that may be shared.
b. Dissemination, and		<b>16.</b> The plan describes a streamlined process for responding to information
c. Secure messaging.		requests during a public health response.

## **Capability 7: Mass Care**

ORR Element	PHAB version 1.5 Measures	PPHR 10.0 Criteria
<b>Cap7.1a-g</b> Plans describe public health roles and responsibilities related to mass care within congregate sites such as shelters	Measure 6.3.2 A: Inspection activities of regulated entities conducted and monitored according to mandated	<b>p2.</b> The plan describes the pre-coordination with partners to determine the roles (i.e., lead and support) for public health prior to a mass care event.
a. Food safety (select lead, support, or no role).	frequency and/or a risk analysis method that guides the frequency and	<b>p7.</b> The plan describes how environmental health and safety
b. Water safety (select lead, support, or no role).	scheduling of inspections of regulated entities (foodservice, etc.).	evaluations of congregate locations are conducted, including identification of barriers for individuals with access and function needs.
c. Facility sanitation (select lead, support, or no role).		
d. Climate monitoring (select lead, support, or no role).		
e. Waste management (select lead, support, or no role).		
f. Health care services (select lead, support, or no role).		
g. Mental/behavioral health services (select lead, support, or no role).		

ORR Element	PHAB version 1.5 Measures	PPHR 10.0 Criteria
<b>Cap7.2</b> Plans or process for accommodating populations with access and functional needs (AFN) at congregate locations		<b>p5.</b> The plan addresses accommodations for sheltering at-risk individuals based on their access and functional needs.
<b>Cap7.3</b> Plans describe the process for conducting human health surveillance at congregate locations		<b>p8.</b> The plan describes the process for conducting and reporting on human health surveillance at congregate locations.

## **Capability 8: Medical Countermeasure Dispensing and Administration**

ORR Element	PHAB version 1.5 Measures	PPHR 10.0 Criteria
<ul> <li>Cap8.1a-c Process to request assistance for medical countermeasure (MCM) assets involving</li> <li>a. Federal disaster declaration,</li> <li>b. Isolated, individual, or time-critical to the jurisdiction, and</li> <li>c. Coordination with tribal governments, if applicable.</li> </ul>		<ul> <li>o5. The plan identifies who is legally authorized to dispense during declared and undeclared disasters.</li> <li>o6. The application contains documentation of legal authority, or memoranda of understanding with outside entities, that includes suspending/altering normal operations to complete medical countermeasure dispensing.</li> </ul>
Cap8.2 POD security plans in place.		<b>o3</b> . The plan describes the security process for the receipt and distribution of MCM assets.
Cap8.3a-e Process for dispensing MCM in POD and dispensing vaccination clinics (DVC) sites include  a. Flow diagram,  b. Algorithm for dispensing MCMs,  c. Record/log of drugs dispensed,  d. Investigational new drug (IND) protocols, and  e. Emergency use authorization (EUA) protocols		<ul> <li>o9. The plan contains a POD patient flow diagram for an actual dispensing site with a label for each station.</li> <li>o10. The plan describes the process for maintaining and tracking vaccination or prophylaxis status of public health responders and the general population, including any electronic systems used.</li> </ul>

ORR Element	PHAB version 1.5 Measures	PPHR 10.0 Criteria
Cap8.5a-o General point-of-dispensing (POD) information.		<b>o7.</b> The plan identifies the number and sources
a. POD name.		of volunteers or supplemental staff necessary to support MCM dispensing to the local population
b. POD operation type (open/closed).		within 48 hours, including a formula or brief rationale for how the number was determined.
c. POD planning type (primary, backup, tertiary).		rationale for now the number was determined.
d. Address.		
e. POD used as antibiotic dispensing clinic (y/n).		
f. POD used as dispensing vaccination clinic (y/n).		
g. Written agreement in place (y/n).		
POD Detail		
<ul> <li>Type of facility (academic institution, athletic complex, community center, government facility, etc.),</li> </ul>		
i. Estimated population who will visit the POD,		
j. Primarily walk through, drive through, combination (select 1),		
k. Staffing is based on a tiered approach (y/n),		
I. Total staff <u>needed</u> for antibiotic dispensing operation,		
m. Total staff currently identified for antibiotic dispensing operation,		
n. Total staff needed for vaccine administration clinic/DVC (if applicable),		
o. Total staff currently <u>identified</u> for vaccine administration clinic/DVC,		

#### **Capability 9: Medical Materiel Management and Distribution**

ORR Element	PHAB version 1.5 Measures	PPHR 10.0 Criteria
<b>Cap9.3</b> Plans include process for requesting medical materiel including decision process (e.g., trigger indicators, thresholds).		<b>o2.</b> The plan describes the processes and agency responsibilities for:
		• requesting,
		• receiving,
		distributing, and
		demobilizing.
		The plan describes MCM assets and how these processes integrate into the state SNS plan.
Cap9.5a-c Allocation and distribution plans address		<b>o2.</b> The plan describes the processes and agency
a. Chain of custody,		responsibilities for:
b. Delivery locations, and		<ul> <li>requesting,</li> </ul>
c. Allocation of limited materiel.		receiving,
c. Allocation of limited materiel.		distributing, and
		demobilizing.
		The plan describes MCM assets and how these processes integrate into the state SNS plan.
Cap9.7a-b Recovery and demobilization elements include		<b>o2.</b> The plan describes the processes and agency
a. Recovery of durable medical equipment and		responsibilities for:
b. Recovery of materiel.		• requesting,
		receiving,
		distributing, and
		demobilizing.
		The plan describes MCM assets and how these processes integrate into the state SNS plan.

#### **Capability 10: Medical Surge**

ORR Element	PHAB version 1.5 Measures	PPHR 10.0 Criteria
<b>Cap10.1a-b</b> Public health medical surge plans during an incident include		<b>v2.</b> The plan describes expected capability and capacity of local, state, federal, and private resources to respond to an emergency.
<ul> <li>a. Triggers for additional public health support of health care and</li> <li>b. Provision for staff to support clinical/medical operations (select lead, support, or no role).</li> </ul>		v3. The plan identifies indicators that will suggest that an event has occurred that could exceed the ordinary capacity of the agency and, possibly, the surge capacity of the agency. v6. The plan describes the applicant's role and responsibilities
		within the health care coalition.
<b>Cap10.3a-f</b> Procedures in place for information exchange between public health and health care sectors regarding		<b>v7.</b> The plan describes how the applicant coordinates with jurisdictional health care coalitions and hospitals during a surge medical response.
a. Staffing status,		medicai response.
b. Alternative care sites,		
c. Bed status,		
d. Critical service/infrastructure status,		
e. Essential medical supplies and services, and		
f. Patient census.		

## **Capability 11: Nonpharmaceutical Interventions**

ORR Element	PHAB version 1.5 Measures	PPHR 10.0 Criteria
<b>Cap11.1a-d</b> Plans for nonpharmaceutical interventions (NPI) include		<b>t2.</b> The plan contains the processes for implementing quarantine, isolation, and social distancing.
a. Regulatory/legal authority,		t3. The plan describes the process for monitoring NPIs.
b. Triggers for activation,		t8. The plan identifies the legal authority to isolate, quarantine,
c. Triggers for deactivation, and		and, as appropriate, institute social distancing for individuals, groups, facilities, and animals.
d. Public education.		

#### **Capability 12: Public Health Laboratory Testing**

ORR Element	PHAB version 1.5 Measures	PPHR 10.0 Criteria	
Cap12.1 Public health laboratory has implemented a laboratory information management system (LIMS) to receive and report laboratory information electronically (e.g., electronic test orders and reports with hospitals and clinical labs, surveillance data from public health laboratory to epidemiology; yes, bidirectional capability to receive and report, receive only, report only, no electronic messaging capability).  Cap12.1L (Local planning jurisdictions). The plan contains evidence of the database and protocol for management and flow of laboratory data and sample testing information.		n3 (assessed by state).	
<ul> <li>Cap12.2a-c Staff has received training on</li> <li>a. a.BSL-2 standard and special practices (fundamentals of biological materials safety practices, excluding bloodborne pathogen training; yes, no, additional training is needed),</li> <li>b. Certification in packaging and shipping of Division 6.2 infectious substances, including Category A; yes, no, additional training is needed), and</li> <li>c. c.BSL-3 standard and special practices (yes, no, additional training is needed).</li> </ul>		<ul> <li>n2i. The plan describes current packaging and shipping regulations on transporting infectious and potentially hazardous substances to labs that can test for biological, chemical, or radiological agents.</li> <li>n2ii. The plan describes the process(es) for transporting specimens or samples to a confirmatory reference lab at any time.</li> <li>n2iii. The plan describes the process of</li> </ul>	
<ul> <li>Cap12.2aL-bL (Local planning jurisdictions).</li> <li>a. The plan describes current packaging and shipping regulations on transporting infectious and potentially hazardous substances to labs that can test for biological, chemical, or radiological agents.</li> <li>b. The plan describes the process for transporting specimens or samples to a confirmatory reference lab at any time.</li> </ul>		contacting the proper lab to notify them of what specimens to expect and, if applicable, special directions.	
<ul> <li>The plan describes the process of contacting the proper lab to notify them of what specimens to expect and, if applicable, special directions.</li> </ul>			

#### Capability 13: Public Health Surveillance and Epidemiological Investigation here

ORR Element	PHAB version 1.5 Measures	PPHR 10.0 Criteria
Cap13.1a-d Public health surveillance and epidemiological plans address  a. Legal authority,  b. Protocols,  c. Analyses and reports, and  d. Emergency coverage.	Measure 2.1.1 A: Protocols for investigation process.  Measure 2.1.2 S: Capacity to conduct or support investigations of infectious diseases simultaneously.  Measure 2.2.2 A: A process for determining when the all-hazards EOP will be implemented.  Measure 2.3.1 A: Provisions for the health department's 24/7 emergency access to epidemiological and environmental public health resources capable of providing rapid detection, investigation, and containment/mitigation of public health problems.	<ul> <li>m2i. The plan describes the protocol(s) for hazard-specific collection of health data for active surveillance and regular passive surveillance of</li> <li>Communicable diseases (e.g., influenza and foodborne illness) and</li> <li>Incidents involving chemical or radiological hazards.</li> <li>m4. Epidemiological investigation tasks.</li> </ul>
<b>Cap13.2</b> Surveillance partners are routinely verified.	Measure 1.2.2 A: Communication with surveillance sites.	<b>m2iii.</b> The application includes a list of providers and public health system partners that are surveillance sites reporting to the surveillance system.
Cap13.3a-b Procedures for confidential, sensitive, and restricted data.  a. Secure storage.  b. Secure sharing.	Measure 1.2.4 S: Data provided to tribal and local health departments located in the state.	
<b>Cap13.4 Plans</b> to initiate and track mitigation actions.	Measure 2.1.4 A: Collaborative work through established governmental and community partnerships on investigations of reportable diseases, disease outbreaks, and environmental public health issues.  Measure 2.2.1 A: Protocols for containment/ mitigation of public health problems and environmental public health hazards.	<b>m4vii.</b> The plan describes the process of tracking and monitoring known cases/exposed persons through disposition to enable short- and long-term follow-up, including any electronic systems used.
<ul><li>Cap13.5a-b Quality improvement for</li><li>a. Routine public health surveillance systems and</li><li>b. Public health investigations.</li></ul>	Measure 9.2.2 A: Implemented quality improvement activities.  Measure 2.2.3 A: Complete after action reports (AAR).	<b>m4viii.</b> The plan describes the methods that would be used to identify and monitor the effectiveness of or outcomes from medical interventions, NPIs, and public health recommendations implemented to control the spread of disease.

#### **Capability 14: Responder Safety and Health**

ORR Element	PHAB version 1.5 Measures	PPHR 10.0 Criteria
Cap14.2a-b Procedures for providing Personal Protective Equipment (PPE) include:  a. Appropriate scalability given the incident and b. Training in proper use.		<ul> <li>h6. The plan includes evidence of procedures for protecting responders (pre-deployment, deployment, post-deployment) under the direction of the agency from probable safety and health risks, including:</li> <li>Recommendations for personal protective equipment.</li> </ul>
Cap14.3a-c Plans for pre-deployment assessment of public health responders include  a. Physical health screenings,  b. Mental/behavioral health screenings, and  c. Countermeasure considerations.		<ul> <li>h6. The plan includes evidence of procedures for protecting responders (pre-deployment, deployment, post-deployment) under the direction of the agency from probable safety and health risks, including</li> <li>Plan for mental/behavioral health services,</li> <li>Documented process for medical readiness screening, and</li> <li>Monitoring of responder exposure, injury, and intervention/treatment.</li> </ul>

## **Capability 15: Volunteer Management**

ORR Element	PHAB version 1.5 Measures	PPHR 10.0 Criteria
Cap15.1a-I Volunteer management plans include:		<b>w2.</b> The application describes the process for volunteer recruitment, engagement, and retention (e.g., community Medical Reserve Corps units)
a. Recruitment strategies,		
b. Screening and credential verification,		<b>w6.</b> The plan describes how volunteers are credentialed in advance of an emergency response.
c. Activation process,		<b>w7.</b> The plan describes roles filled by volunteers.
d. Role criteria and assignment process,		<b>w9.</b> The plan describes how volunteers are tracked during an emergency.
e. Retention strategies,		w10. The plan describes how volunteer safety and health risks are identified
f. Training strategies,		and monitored.
g. Safety and health monitoring and surveillance,		w13. The plan describes how volunteers are demobilized.
h. Out-processing, and		
i. Post-deployment resources.		

#### **Section 3: Operations**

**FORMS:** Pandemic COVID-19 FE: Vaccination for critical workforce groups and disproportionately impacted populations (VAC), PHEP-funded RSP Community Resilience)

## Pandemic COVID-19 FE: Vaccination for critical workforce groups and disproportionately impacted populations (VAC)

ORR Element	PHAB version 1.5 Measures	PPHR 10.0 Criteria
<b>VAC1</b> Critical workforce groups (CWG) and disproportionately impacted populations (DIP) prioritized for COVID-19 vaccine.		<ul> <li>Measure 4: Quality improvement.</li> <li>Submeasure A: Functional or full-scale exercise or</li> <li>Submeasure B: An incident for which agency is activated.</li> </ul>

#### **PHEP-funded RSP Community Resilience**

ORR Element	PHAB version 1.5 Measures	PPHR 10.0 Criteria
<ul> <li>RSP2.a-e COVID-19 Pandemic Response: incident management.</li> <li>a. Public health EOC supported the response.</li> <li>b. ICS structure maintained,</li> <li>c. Additional personnel, materiel, or assets secured,</li> </ul>	<ol> <li>Measure 5.4.1A</li> <li>Collaborative testing of the all-hazards EOP:         <ul> <li>a. description of real emergency or exercise</li> <li>b. debriefing or after-action report,</li> </ul> </li> </ol>	<ul> <li>Measure 4 Quality improvement</li> <li>Sub measure A, functional or full-scale exercise or</li> <li>Sub-measure B An incident for which agency is activated</li> </ul>
<ul><li>d. Administrative preparedness,</li><li>e. COOP plan implemented.</li></ul>	<ol> <li>Testing of public health EOP through drills and exercises</li> <li>Revision of public health EOP</li> </ol>	
<ul> <li>RSP6.a-f COVID-19 pandemic response: biosurveillance.</li> <li>a. Laboratory information management system (LIMS) used,</li> <li>b. Testing prioritization for the pandemic strain implemented,</li> <li>c. Laboratory COOP or surge plans followed,</li> </ul>	Measure 2.3.4A Joint exercises for rapid detection, investigation, and containment/mitigation of public health problems.	
<ul> <li>d. Procedures for confidential, sensitive, and restricted data storage maintained,</li> <li>e. Standards for rapid exchange of secure information between stakeholders followed,</li> <li>f. Timely surveillance, investigations, and mitigation actions followed.</li> </ul>		

# **Appendix D: References**

- Agency for Toxic Substances and Disease Registry (ATSDR). *CDC Social Vulnerability Index*. Retrieved December 15, 2020, from <a href="https://www.atsdr.cdc.gov/placeandhealth/svi/index.html">www.atsdr.cdc.gov/placeandhealth/svi/index.html</a>
- American College of Emergency Physicians (ACEP). (2015, December 22). Lessons Learned from Hurricane Sandy and Recommendations for Improved Healthcare and Public Health Response and Recovery for Future Catastrophic Events. Final Report. Retrieved December 15, 2020, from <a href="https://www.acep.org/globalassets/uploads/uploaded-files/acep/by-medical-focus/disaster/lessons-learned-from-hurricane-sandy-webpage.pdf">www.acep.org/globalassets/uploads/uploaded-files/acep/by-medical-focus/disaster/lessons-learned-from-hurricane-sandy-webpage.pdf</a>
- American National Standards Institute (ANSI), Academy Standards Board (ASB). (2018, February 13). Forensic Anthropology in Disaster Victim Identification: Best Practice Recommendations for the Medicolegal Authority. Retrieved December 25, 2020, from www.asprtracie.hhs.gov/technical-resources/65/fatality-management/0
- Americans with Disabilities Act (ADA). (2012, March 15). *The ADA and Emergency Shelters: Access for All in Emergencies and Disasters*. In ADA Best Practices Tool Kit for State and Local Governments. Chapter 7 Addendum 2. Retrieved December 15, 2020, from <a href="https://www.ada.gov/pcatoolkit/chap7shelterprog.htm">www.ada.gov/pcatoolkit/chap7shelterprog.htm</a>
- Arizona Department of Health Services. (2018, January). *Disaster Epidemiological Response Guidance*. Retrieved December 15, 2020, from <a href="https://www.azdhs.gov/documents/preparedness/epidemiology-disease-control/infectious-diseases-services/disaster-epidemiology/disaster-epi-guidance-document.pdf">www.azdhs.gov/documents/preparedness/epidemiology-disease-control/infectious-diseases-services/disaster-epidemiology/disaster-epi-guidance-document.pdf</a>
- Arizona Department of Health Services. (2019, May). Arizona Pandemic Influenza Response Plan. Version 2. Retrieved December 15, 2020, from <a href="https://www.azdhs.gov/documents/preparedness/emergency-preparedness/pandemic-flu/az-pandemic-influenza-response-plan.pdf">www.azdhs.gov/documents/preparedness/emergency-preparedness/pandemic-flu/az-pandemic-influenza-response-plan.pdf</a>
- Association of State and Territorial Health Officials (ASTHO). Addressing Communication Challenges During an Infectious Disease Emergency Response: State Experiences from the H1N1 Pandemic. Retrieved December 15, 2020, from www.astho.org/Programs/Infectious-Disease/Addressing-Communication-Challenges-During-an-Infectious-Disease-Emergency-Response/
- Association of State and Territorial Health Officials (ASTHO). *Public Health and Information Sharing Toolkit*. ASTHO Legal Preparedness Series: Overview of ASTHO Public Health and Information Sharing Toolkit. Retrieved December 15, 2020, from www.astho.org/Programs/Preparedness/Public-Health-Emergency-Law/Public-Health-and-Information-Sharing-Toolkit/
- Association of State and Territorial Health Officials (ASTHO). The June 12, 2016 Pulse Nightclub Shooting in Orlando, Florida: A Peer Assessment of Preparedness Activities Impact on the Public Health and Medical Response. 13 Peer Assessment Report. Retrieved December 15, 2020, from www.astho.org/Programs/Preparedness/ASTHO-Peer-Assessment-Report\_Final\_070517/
- Association of State and Territorial Health Officials (ASTHO). (2018, December). Public Health and Medical Preparedness and Response Activities at the 2017 Route 91 Harvest Music Festival: A Peer Assessment Report. Retrieved December 15, 2020, from www.astho.org/ASTHOReports/Public-Health-Medical-Preparedness-Response-Activities-at-2017-Route91-Harvest-Music-Festival/
- Bancroft, E.A., & Lee. S. (2014). Use of Electronic Death Certificates for Influenza Death Surveillance. *Emerging Infectious Disease*, 20(1), 78-82.
- BCFS Health and Human Services (formerly Baptist Child and Family Services). Emergency Management Division. ESF-6/ESF-8 Emergency Sheltering: Best Practices for Emergency Managers. Retrieved December 15, 2020, from <a href="https://www.preparingtexas.org/Resources/documents/2017">www.preparingtexas.org/Resources/documents/2017</a> Conference/Emergency Sheltering Best Practices for Emergency <a href="https://www.preparingtexas.org/Resources/documents/2017">Managers. Retrieved December 15, 2020, from <a href="https://www.preparingtexas.org/Resources/documents/2017">www.preparingtexas.org/Resources/documents/2017</a> Conference/Emergency Sheltering Best Practices for Emergency <a href="https://www.preparingtexas.org/Resources/documents/2017">Managers. Retrieved December 15, 2020</a>, from <a href="https://www.preparingtexas.org/Resources/documents/2017">www.preparingtexas.org/Resources/documents/2017</a> Conference/Emergency Sheltering Best Practices for Emergency <a href="https://www.preparingtexas.org/Resources/documents/2017">www.preparingtexas.org/Resources/documents/2017</a> Conference/Emergency <a href="https://www.preparingtexas.org/Resources/documents/2017">www.preparingtexas.org/Resources/documents/2017</a> Conference/Emergency <a href="https://www.preparingtexas.org/Resources/documents/2017">www.prepar
- Center for Infectious Disease Research and Policy (CIDRAP). Boston Health Coalition Builds Cross-agency Emergency Communication Structure. [Weblog] University of Minnesota. Retrieved December 15, 2020, from <a href="https://www.cidrap.umn.edu/practice/boston-health-coalition-builds-cross-agency-emergency-communication-structure">www.cidrap.umn.edu/practice/boston-health-coalition-builds-cross-agency-emergency-communication-structure</a>

- Colorado Department of Public Health and Environment. *Inclusive Planning Case Studies*. Retrieved December 15, 2020, from <a href="https://www.cohealthmaps.dphe.state.co.us/colorado">www.cohealthmaps.dphe.state.co.us/colorado</a> community inclusion/downloads/CICO Inclusive Planning Case Studies.pdf
- Forrester, C., Dixon, R., Judy, C., Lee, B., Luna, R., Nguyen, T., . . . Carbajal, M. (2008). *Managing Mass Fatalities: A Toolkit for Planning*. Santa Clara County Public Health Department. Retrieved December 15, 2020, from www.sccgov.org/sites/phd-p/programs/BePrepared/Pages/managing-mass-fatalities.aspx
- Federal Emergency Management Agency (FEMA). (2010, November). *Guidance on Planning for Integration of Functional Needs Support Services in General Population Shelters*. Retrieved December 15, 2020, from <a href="https://www.fema.gov/pdf/about/odic/fnss\_guidance.pdf">www.fema.gov/pdf/about/odic/fnss\_guidance.pdf</a>
- Federal Emergency Management Agency (FEMA). (2011, December). A Whole Community Approach to Emergency Management: Principles, Themes, and Pathways for Action. FDOC 104-008-1. Retrieved December 15, 2020, from <a href="https://www.fema.gov/sites/default/files/2020-07/fema">www.fema.gov/sites/default/files/2020-07/fema</a> whole-community 120211.pdf
- Federal Emergency Management Agency (FEMA). (2013). *Demobilization Check-Out (ICS 221)*. Retrieved December 15, 2020, from www.fema.gov/media-library-data/20130726-1922-25045-5053/ics forms 221.pdf
- Federal Emergency Management Agency (FEMA). (2013). IS-0554: Emergency Planning for Public Works: Lesson 3: Hazards Analysis. Retrieved December 15, 2020, from www.emilms.fema.gov/is\_0554/groups/214.html
- Federal Emergency Management Agency (FEMA), American Red Cross (ARC), National Center for Missing and Exploited Children (NCMEC). (2013, November). Post-Disaster Reunification of Children: A Nationwide Approach. Retrieved December 15, 2020, from <a href="https://www.nationalmasscarestrategy.org/wp-content/uploads/2014/07/post-disaster-reunification-of-children-a-nationwide-approach.pdf">www.nationalmasscarestrategy.org/wp-content/uploads/2014/07/post-disaster-reunification-of-children-a-nationwide-approach.pdf</a>
- Federal Emergency Management Agency (FEMA). (2020, December 17). *Homeland Security Exercise and Evaluation Program*. Retrieved December 18, 2020, from <a href="https://www.fema.gov/emergency-managers/national-preparedness/exercises/hseep">https://www.fema.gov/emergency-managers/national-preparedness/exercises/hseep</a>
- Federal Transit Administration. (2013). Transit Cooperation Research Program (TCRP) Report 160: Paratransit Emergency Preparedness and Operations Handbook. ISBN: 978-0-309-25885-2 Washington, DC. Retrieved December 15, 2020, from <a href="https://www.trb.org/Publications/Blurbs/168321.aspx">www.trb.org/Publications/Blurbs/168321.aspx</a>
- Goldacre, B., Harrison, S., Mahtani, K. R., & Heneghan, C. (2015, September). WHO Consultation on Data and Results Sharing During Public Health Emergencies: Background

  Briefing. Presentation for the Center for Evidence-based Medicine. Retrieved December 15, 2020, from <a href="https://www.who.int/medicines/ebola-treatment/background">www.who.int/medicines/ebola-treatment/background</a> briefing

  on data results sharing during phes.pdf
- Howland, R. E., Li, W., Madsen, A. M., Wong, H., Das, T., Betancourt, F. M., . . . Begier, E. M. (2015). Evaluating the Use of an Electronic Death Registration System for Mortality Surveillance During and After Hurricane Sandy: New York City, 2012. *American Journal of Public Health*. 105(11), e55-62.
- International Air and Transport Association (IATA). Dangerous Goods (HAZMAT). Retrieved December 15, 2020, from www.iata.org/en/programs/cargo/dgr/
- Iser, J. P. (2018, October). *The Public Health Response*. Presentation from the Southern Nevada Health District Retrieved December 15, 2020, from <a href="https://www.calhealthofficers.org/documents/1">www.calhealthofficers.org/documents/1</a> October The Public Health Response Dr. Joe Iser.pdf
- Issa, A. N., Baker, L., Pate, D., Law, R., Bayleyegn, T., & Noe, R. S. (2019). Evaluation of Oklahoma's Electronic Death Registration System and Event Fatality Markers for Disaster-Related Mortality Surveillance-Oklahoma USA, May 2013. *Prehospital and Disaster Medicine*, 34(2), 125-131.
- Kulkarni, P. A., Noe, R., & Warner, R. (2015, June 17). Sensitivity of Disaster-Related Mortality Surveillance after Hurricane Sandy-New Jersey, 2012, 2013. CSTE Annual Conference, Boston, MA. Retrieved December 15, 2020, from www.cste.confex.com/cste/2015/webprogram/Paper4890.html
- Kurt B. Nolte, K. B., Hanzlick, R. L., Payne, D. C., Kroger, A. T., Oliver, W. R., . . . Zaki, S. R. (2004). Medical Examiners, Coroners, and Biologic Terrorism. *Morbidity and Mortality Weekly Report (MMWR)*, 53(RR08), 1-27.

- Links, J. M., Schwartz, B. S., Lin, S., Kanarek, N., Mitrani-Reiser, J., Kirk Sell, T., . . . Kendra, J. M. (2018). COPEWELL: A Conceptual Framework and System Dynamics Model for Predicting Community Functioning and Resilience After Disasters. *Disaster Medicine and Public Health Preparedness*, 12(1), 127-137.
- Los Angeles County Office of Emergency Management, Chief Executive Office. (2014). *Drills and Exercises Guidance for Inclusive Emergency Planning Version 1*. Retrieved December 15, 2020, from <a href="mailto:ceolacounty.gov/wp-content/uploads/OEM/IEP Drill">ceolacounty.gov/wp-content/uploads/OEM/IEP Drill</a> and <a href="mailto:exercises Guidance for Inclusive Emergency Planning Version 1">ceolacounty.gov/wp-content/uploads/OEM/IEP Drill</a> and <a href="mailto:exercises Guidance for Inclusive Emergency Planning Version 1">ceolacounty.gov/wp-content/uploads/OEM/IEP Drill</a> and <a href="mailto:exercises Guidance for Inclusive Emergency Planning Version 1">ceolacounty.gov/wp-content/uploads/OEM/IEP Drill</a> and <a href="mailto:exercises Guidance for Inclusive Emergency Planning Version 1">ceolacounty.gov/wp-content/uploads/OEM/IEP Drill</a> and <a href="mailto:exercises Guidance for Inclusive Emergency Planning Version 1">ceolacounty.gov/wp-content/uploads/OEM/IEP Drill</a> and <a href="mailto:exercises Guidance for Inclusive Emergency Planning Version 1">ceolacounty.gov/wp-content/uploads/OEM/IEP Drill</a> and <a href="mailto:exercises Guidance for Inclusive Emergency Planning Version 1">ceolacounty.gov/wp-content/uploads/OEM/IEP Drill</a> and <a href="mailto:exercises Guidance for Inclusive Emergency Planning Version 1">ceolacounty.gov/wp-content/uploads/OEM/IEP Drill</a> and <a href="mailto:exercises Guidance for Inclusive Emergency Planning Version 1">ceolacounty.gov/wp-content/uploads/OEM/IEP Drill</a> and <a href="mailto:exercises Guidance for Inclusive Emergency Planning Version 1">ceolacounty.gov/wp-content/uploads/OEM/IEP Drill</a> and <a href="mailto:exercises Exercises Exercises For Exercises Exercises For Exercises Exercises For Exercises Ex
- Mary, C. L. (2013, May 6). Red Cross Condolence Program Volunteers Help Families in Need [Weblog]. Retrieved December 15, 2020, from www.nurse.com/blog/2013/05/06/red-cross-condolence-program-volunteers-help-families-in-need/
- Medical Reserve Corps. A National Network of Volunteers Organized Locally to Improve the Health and Safety of Their Communities. Retrieved December 15, 2020, from <a href="mailto:aspr.hhs.gov/MRC/Pages/index.aspx">aspr.hhs.gov/MRC/Pages/index.aspx</a>
- Miller, K. & Long, K. (2013). Emergency Management Response to a Warning-Level Alaska-Source Tsunami Impacting California, Chapter J. in Ross, S. L., and Jones, L. M., eds., The SAFRR (Science Application for Risk Reduction) Tsunami Scenario: US Geological Survey Open-File Report 2013-1170, 245 p. Retrieved December 15, 2020, from <a href="https://www.conservation.ca.gov/cgs/Documents/Tsunami/SR299/SR">www.conservation.ca.gov/cgs/Documents/Tsunami/SR299/SR</a> 229 of2013-1170j.pdf
- Napa County Health and Human Services Agency (HHSA). (2013). *Outbreak/Epidemiological Response Plan, Sections 3.7 Non-Pharmaceutical Interventions and 4.2 Concept of Operations*. Retrieved December 15, 2020, from <a href="https://www.countyofnapa.org/DocumentCenter/View/1780/Appendix-5-Outbreak-Epdemiologic-Response-Plan-PDF">www.countyofnapa.org/DocumentCenter/View/1780/Appendix-5-Outbreak-Epdemiologic-Response-Plan-PDF</a>
- National Academies of Sciences Engineering Medicine. (2020). *Crisis Standards of Care: Ten Years of Successes and Challenges: Proceedings of a Workshop*. ISBN: 978-0-309-67625-0. Retrieved December 15, 2020, from <a href="https://www.nap.edu/read/25767/chapter/1">www.nap.edu/read/25767/chapter/1</a>
- National Association of City and County Health Officials (NACCHO). (2018, May 21). Why Including a Behavioral Health Component to an Emergency Preparedness Plan is Critical [Weblog]. Retrieved December 15, 2020, from <a href="https://www.naccho.org/blog/articles/why-including-a-behavioral-health-component-to-an-emergency-preparedness-plan-is-critical">www.naccho.org/blog/articles/why-including-a-behavioral-health-component-to-an-emergency-preparedness-plan-is-critical</a>
- National Association of County and City Health Officials (NACCHO). (2020). *Project Public Health Ready (PPHR)*. Retrieved December 15, 2020, from <a href="https://www.naccho.org/programs/public-health-preparedness/pphr">www.naccho.org/programs/public-health-preparedness/pphr</a>
- National Conference of State Legislatures. (2020, March). Federal and State Recognized Tribes. Retrieved December 15, 2020, from <a href="https://www.ncsl.org/research/state-tribal-institute/">www.ncsl.org/research/state-tribal-institute/</a> list-of-federal-and-state-recognized-tribes.aspx
- National Cooperative Highway Research Program. (2013, December). A Guide to Regional Transportation Planning for Disasters, Emergencies, and Significant Events. Project No. NCHRP 20-59(42). Retrieved December 15, 2020, from <a href="https://www.onlinepubs.trb.org/onlinepubs/nchrp/nchrp">www.onlinepubs.trb.org/onlinepubs/nchrp/nchrp</a> rpt 777supplemental.pdf
- National Institute of Mental Health. *Helping Children and Adolescents Cope with Disasters and Other Traumatic Events: What Parents, Rescue Workers, and the Community Can Do.* Retrieved December 15, 2020, from <a href="https://www.nimh.nih.gov/health/publications/helping-children-and-adolescents-cope-with-disasters-and-other-traumatic-events/index.shtml">https://www.nimh.nih.gov/health/publications/helping-children-and-adolescents-cope-with-disasters-and-other-traumatic-events/index.shtml</a>
- New Jersey Hospital Association. Plain Language Emergency Alerts. Retrieved December 15, 2020, from www.njha.com/plain-language-guidance/
- Northwest Center for Public Health Practice. (2014, October 8). *Public Health's Response to the Oso Mudslide*. University of Washington School of Public Health. Training. Retrieved December 15, 2020, from <a href="https://www.nwcphp.org/training/response-to-oso-mudslide">www.nwcphp.org/training/response-to-oso-mudslide</a>
- Oklahoma State Department of Health. (2020, April 17). *Health Alert Network Update: Healthcare Provider Guidance for Evaluation and Testing for COVID-19*. Retrieved December 15, 2020, from www.oklahoma.gov/content/dam/ok/en/covid19/images/ok-han 315 healthcare provider guidance for evaluation and testing for covid-19.pdf

- Organization of Scientific Area Committees for Forensic Science. (2018). Mass Fatality Incident Data Management: Best Practice Recommendations for the Medicolegal Authority (DRAFT). Retrieved December 15, 2020, from <a href="https://www.nist.gov/system/files/documents/2020/04/07/mass\_fatality\_incident\_data\_management-best\_practice\_recommendations\_for\_the\_medicolegal\_authority\_OSAC Proposed.pdf">www.nist.gov/system/files/documents/2020/04/07/mass\_fatality\_incident\_data\_management-best\_practice\_recommendations\_for\_the\_medicolegal\_authority\_OSAC Proposed.pdf</a>
- Prepare Iowa. (2012, June 27) Community Partnering: A Risk Assessment and Emergency Operations Planning Scenario. University of Iowa. PERLC Training. Retrieved December 15, 2020, from prepareiowa.training-source.org/training/courses/Community Partnering: A Risk Assessment and Emergency Operations Planning Scenario/detail
- Professional Records Standard Body. (2020). COVID-19: Guidance for Information Sharing Between Health and Care Professionals. United Kingdom (UK), Retrieved December 15, 2020, from www.theprsb.org/standards/covid-19/
- Public Health Accreditation Board (PHAB). (2020, June 3). PHAB Stands for Racial Justice, Public Health Preparedness. Retrieved December 15, 2020, from www.phaboard.org/phab-press-room/
- Public Health Accreditation Board (PHAB). (2013, December). *Public Health Accreditation Board Standards and Measures*. Overview of Measure 2.3.3 A: Access to Laboratory and Other Support Personnel and Infrastructure Capable of Providing Surge Capacity. Retrieved December 15, 2020, from <a href="https://www.phaboard.org/wp-content/uploads/PHABSM\_WEB\_LR1-1.pdf">www.phaboard.org/wp-content/uploads/PHABSM\_WEB\_LR1-1.pdf</a>
- Radiation Emergency Medical Management (REMM). (2020). *Management of the Deceased in Radiation Emergencies*. Retrieved December 15, 2020, from <a href="mailto:remm.hhs.gov/deceased.htm">remm.hhs.gov/deceased.htm</a>
- Rodgers, L. E., Paulson, J., Fowler, B., & Duffy R. (2015). System for Rapid Assessment of Pneumonia and Influenza-Related Mortality-Ohio, 2009-2010. *American Journal of Public Health*, 105(2), 236-269.
- Seattle Office of Emergency Management. (2019). Alert and Warning Support Operations Plan, Comprehensive Emergency Management Plan (CEMP): Annex IV Documentation.

  Seattle, Washington. Retrieved December 15, 2020, from <a href="https://www.seattle.gov/Documents/Departments/Emergency/PlansOEM/2019-10-15%20">www.seattle.gov/Documents/Departments/Emergency/PlansOEM/2019-10-15%20</a> AnnexIV.

  IncidentOperationsPlan-PublicWarning FINAL.docx
- Scientific Working Group for Medicolegal Death Investigation. (2012, June). *Principles for Communicating with Next of Kin during Medicolegal Death Investigations*.

  Retrieved December 15, 2020, from <a href="www.nist.gov/system/files/documents/2018/04/25/swgmdi-principles-for communicating-with next-of-kin-during-medicolegal-death-investigations.pdf">www.nist.gov/system/files/documents/2018/04/25/swgmdi-principles-for communicating-with next-of-kin-during-medicolegal-death-investigations.pdf</a>
- Substance Abuse and Mental Health Services Administration (SAMHSA). *About the Disaster Technical Assistance Center (DTAC)*. Retrieved December 15, 2020, from www.samhsa.gov/dtac/about-dtac
- Substance Abuse and Mental Health Services Administration (SAMHSA). (2019, October). Communicating in a Crisis: Risk Communication Guidelines for Public Officials. SAMHSA Publication No. PEP19-01-005. Rockville, MD. Retrieved December 15, 2020, from <a href="https://www.store.samhsa.gov/sites/default/files/d7/priv/pep19-01-01-005.pdf">www.store.samhsa.gov/sites/default/files/d7/priv/pep19-01-01-005.pdf</a>
- Texas Department of State Health Services, Division of Regional and Local Health Services. (2016, September). Family Assistance Center Toolkit Technical Guidance. Retrieved December 15, 2020, from <a href="https://www.dshs.texas.gov/commprep/response/5ToolsAndInfo/FAC\_Toolkit\_V1-0\_09-1-2016.pdf">www.dshs.texas.gov/commprep/response/5ToolsAndInfo/FAC\_Toolkit\_V1-0\_09-1-2016.pdf</a>
- The Influenza Work Group of the National Adult Influenza Immunization Summit. (2017). Checklist of Best Practices for Vaccination Clinics Held at Satellite, Temporary, or Off-site Locations. Retrieved December 15, 2020, from <a href="https://www.izsummitpartners.org/content/uploads/2017/02/NAIIS-Vaccination-Clinic-Checklist\_v2.pdf">www.izsummitpartners.org/content/uploads/2017/02/NAIIS-Vaccination-Clinic-Checklist\_v2.pdf</a>
- The National Child Traumatic Stress Network (NCTSN). (2019). Creating Effective Child-and Family-Focused Disaster Behavioral Health Messages on Social Media. [Weblog] Retrieved December 15, 2020, from <a href="https://www.nctsn.org/resources/creating-effective-child-and-family-focused-disaster-behavioral-health-messages-on-social-media">www.nctsn.org/resources/creating-effective-child-and-family-focused-disaster-behavioral-health-messages-on-social-media</a>
- The Network for Public Health Law. (2020, June 22). FAQ: COVID-19 and Health Data Privacy. Retrieved December 15, 2020, from <a href="https://www.networkforphl.org/resources/fags-covid-19-and-health-data-privacy/">www.networkforphl.org/resources/fags-covid-19-and-health-data-privacy/</a>

- US Census Bureau. (2020). Subjects Included in the American Community Survey (ACS). Retrieved December 15, 2020, from <a href="https://www.census.gov/programs-surveys/acs/quidance/subjects.html">www.census.gov/programs-surveys/acs/quidance/subjects.html</a>
- US Census Bureau. (2020, April 1). 2020 Demographic Analysis. United States Census. Retrieved December 15, 2020, from www.census.gov/
- US Centers for Disease Control and Prevention. Surveillance Strategy Report-Modernizing Mortality Reporting. Retrieved December 15, 2020, from www.cdc.gov/surveillance/initiatives/tracking-deaths.html
- US Centers for Disease Control and Prevention (CDC). *Vaccination of Tier 1 at All Pandemic Severities*. Retrieved December 15, 2020, from <a href="https://www.cdc.gov/flu/pandemic-resources/national-strategy/planning-guidance/pandemic-severities-tier-1.html">www.cdc.gov/flu/pandemic-resources/national-strategy/planning-guidance/pandemic-severities-tier-1.html</a>
- US Centers for Disease Control and Prevention (CDC). *Emergency Responder Health Monitoring and Surveillance (ERHMS) Online Training Course (WB2873)*. Retrieved December 15, 2020, from <a href="https://www.emergency.cdc.gov/training/erhmscourse/index.asp">www.emergency.cdc.gov/training/erhmscourse/index.asp</a>
- US Centers for Disease Control and Prevention (CDC). *Public Health Assessment and Surveillance after a Disaster*. Retrieved December 15, 2020, from www.cdc.gov/disasters/surveillance/index.html
- US Centers for Disease Control and Prevention (CDC). *Vaccine Storage and Handling Resources*. Retrieved December 15, 2020, from www.cdc.gov/vaccines/hcp/admin/storage/index.html
- US Centers for Disease Control and Prevention (CDC). (2020, September 9). 10 Essential Public Health Services. Retrieved December 15, 2020, from <a href="https://www.cdc.gov/publichealthservices/essentialhealthservices.html">www.cdc.gov/publichealthservices/essentialhealthservices.html</a>
- US Centers for Disease Control and Prevention (CDC). Pandemic Influenza Resources. Retrieved December 15, 2020, from www.cdc.gov/flu/pandemic-resources/
- US Centers for Disease Control and Prevention (CDC), Division of Health Informatics and Surveillance. *The National Electronic Disease Surveillance System (NEDSS) Base System*. Retrieved December 15, 2020, from www.cdc.gov/nbs/
- US Centers for Disease Control and Prevention (CDC). *Using Personal Protective Equipment (PPE)*. Retrieved December 15, 2020, from <a href="https://www.cdc.gov/coronavirus/2019-ncov/hcp/using-ppe.html">www.cdc.gov/coronavirus/2019-ncov/hcp/using-ppe.html</a>
- US Centers for Disease Control and Prevention (CDC). *Vaccine Storage and Handling Toolkit*. Retrieved December 15, 2020, from <a href="https://www.cdc.gov/vaccines/hcp/admin/storage/toolkit/storage-handling-toolkit.pdf">www.cdc.gov/vaccines/hcp/admin/storage/toolkit/storage-handling-toolkit.pdf</a>
- US Centers for Disease Control and Prevention (CDC), National Institute for Occupational Safety and Health (NIOSH). *Emergency Response Resources*. Retrieved December 15, 2020, from www.cdc.gov/niosh/topics/emres/responders.html
- US Centers for Disease Control and Prevention (CDC), Disability and Health Data System (DHDS). *Disability and Health Data System (DHDS) Overview*. Retrieved December 15, 2020, from <a href="https://www.cdc.gov/ncbddd/disabilityandhealth/dhds/index.html">www.cdc.gov/ncbddd/disabilityandhealth/dhds/index.html</a>
- US Centers for Disease Control and Prevention (CDC), Division of Health Informatics and Surveillance. *Public Health Information Network (PHIN) Tools and Resources*. Retrieved December 15, 2020, from <a href="https://www.cdc.gov/phin/">www.cdc.gov/phin/</a>
- US Centers for Disease Control and Prevention (CDC), Emergency Preparedness and Response. *CDC Disaster Shelter Assessment*. Retrieved December 15, 2020, from <a href="https://www.emergency.cdc.gov/shelterassessment/index.asp">www.emergency.cdc.gov/shelterassessment/index.asp</a>
- US Centers for Disease Control and Prevention (CDC), National Syndromic Surveillance Program (NSSP). Wildfires in California: A Critical Use Case for Expanding State Capacity and Sharing Information across Public Health Jurisdictions. Retrieved December 15 2020, from <a href="https://www.cdc.gov/nssp/success-stories/CA-Wildfires.html">www.cdc.gov/nssp/success-stories/CA-Wildfires.html</a>

#### Appendix D: References

- US Centers for Disease Control and Prevention (CDC). *Data Interchange Standards*. Retrieved December 15, 2020, from <a href="https://www.cdc.gov/phin/resources/standards/data">www.cdc.gov/phin/resources/standards/data</a> interchange.html
- US Centers for Disease Control and Prevention (CDC). Public Health Information Network (PHIN) Tools and Resources. Retrieved December 15, 2020, from www.cdc.gov/phin/
- US Centers for Disease Control and Prevention (CDC). (2014, November 12). Multi-Language Emergency Warnings in Minnesota [Weblog]. *Public Health Matters*, Retrieved December 15, 2020, from <a href="mailto:blogs.cdc.gov/publichealthmatters/2014/11/multi-language-emergency-warnings-in-minnesota/">blogs.cdc.gov/publichealthmatters/2014/11/multi-language-emergency-warnings-in-minnesota/</a>
- US Centers for Disease Control and Prevention (CDC). (2016). *Pandemic Intervals Framework (PIF)*. Retrieved December 15, 2020, from <a href="https://www.cdc.gov/flu/pandemic-resources/national-strategy/intervals-framework.html">www.cdc.gov/flu/pandemic-resources/national-strategy/intervals-framework.html</a>
- US Centers for Disease Control and Prevention (CDC). (2017). *Death Scene Investigation after Natural Disaster or Other Weather-Related Events Toolkit*. Retrieved December 15, 2020, from <a href="https://www.cdc.gov/nceh/hsb/disaster/docs/Disaster/DeathSceneToolkit508.pdf">www.cdc.gov/nceh/hsb/disaster/docs/Disaster/DeathSceneToolkit508.pdf</a>
- US Centers for Disease Control and Prevention (CDC). (2018, October). Public Health Emergency Preparedness and Response Capabilities. National Standards for State, Local, Tribal, and Territorial Public Health. Retrieved December 15, 2020, from <a href="https://www.cdc.gov/cpr/readiness/00">www.cdc.gov/cpr/readiness/00</a> docs/CDC PreparednesResponseCapabilities October2018
  Final 508.pdf
- US Centers for Disease Control and Prevention (CDC), Centers for Preparedness and Response. (2019, March). 2019-2024 Public Health Emergency Preparedness (PHEP) Notice of Funding Opportunity Supplemental Guidance and Resources. Domain 6: Considerations for Electronic Death Registration Systems. Retrieved December 15, 2020, from <a href="https://www.cdc.gov/cpr/readiness/00">www.cdc.gov/cpr/readiness/00</a> docs/PHEP SupplementalGuidance ConsiderationsforEDRSystems FINAL 3419.pdf
- US Centers for Disease Control and Prevention (CDC), United States Department of Agriculture. (2019). 2019 Annual Report of the Federal Select Agent Program.

  Retrieved December 15, 2020, from <a href="https://www.selectagents.gov/resources/publications/annualreport/2019.htm">www.selectagents.gov/resources/publications/annualreport/2019.htm</a>
- US Centers for Disease Control and Prevention (CDC). (2021, in press). Access and Functional Needs Toolkit: Integrating a Community Partner Network to Inform Risk Communication Strategies.
- US Centers for Disease Control and Prevention (CDC). Access and Functional Needs Toolkit: Integrating a Community Partner Network to Inform Risk Communication Strategies.

  Retrieved February 15, 2022, from <a href="https://www.cdc.gov/cpr/readiness/afntoolkit.htm">www.cdc.gov/cpr/readiness/afntoolkit.htm</a>.
- US Department of Agriculture (USDA), Animal and Plant Health Inspection Service (APHIS). *General Information*. Retrieved December 15, 2020, from <a href="https://www.aphis.usda.gov/aphis/home/">www.aphis.usda.gov/aphis/home/</a>
- US Department of Agriculture, US Department of Commerce, US Department of Defense, US Department of Justice, US Department of Education, US Department of Health and Human Services, . . . Office of Personnel Management. (2008, March 11). Federal Guidance to Assist States in Improving State-Level Pandemic Influenza Operating Plans. Retrieved December 15, 2020, from files.nc.gov/ncdps/documents/files/FEDERALGUIDANCEIMPROVINGSTATE-LEVELPANDEMICINFLUENZAOP ERATINGPLANS031108.doc
- US Department of Health and Human Services. The Security Rule. Retrieved December 15, 2020, from <a href="https://www.hhs.gov/hipaa/for-professionals/security/index.html">www.hhs.gov/hipaa/for-professionals/security/index.html</a>
- US Department of Health and Human Services, Health Insurance Portability and Accountability Act (HIPAA), Health Information Privacy. *HIPPA and COVID-19*. Retrieved December 15, 2020, from <a href="https://www.hhs.gov/hipaa/for-professionals/special-topics/hipaa-covid19/index.html">www.hhs.gov/hipaa/for-professionals/special-topics/hipaa-covid19/index.html</a>
- US Department of Health and Human Services, Office of the Assistant Secretary for Preparedness and Response (ASPR), Public Health Emergency (PHE). (2012, February). What Is an Incident Action Plan? Retrieved December 15, 2020, from <a href="https://www.phe.gov/Preparedness/planning/mscc/handbook/Pages/appendixc.aspx">www.phe.gov/Preparedness/planning/mscc/handbook/Pages/appendixc.aspx</a>

- US Department of Health and Human Services, Centers for Disease Control and Prevention (CDC), National Center for Health Statistics, National Vital Statistics System. (2017, October). A Reference Guide for Certification of Deaths in the Event of a Natural, Human-induced, or Chemical/Radiological Disaster. Vital Statistics Reporting Guidance.

  Report No. 1. Retrieved December 15, 2020, from <a href="https://www.cdc.gov/nchs/data/nvss/vsrg/vsrg01.pdf">www.cdc.gov/nchs/data/nvss/vsrg/vsrg01.pdf</a>
- US Department of Health and Human Services, Office of the Assistant Secretary for Preparedness and Response. The Emergency System for Advance Registration of Volunteer Health Professionals. Retrieved December 15, 2020, from <a href="https://www.phe.gov/esarvhp/Pages/home.aspx">www.phe.gov/esarvhp/Pages/home.aspx</a>
- US Department of Health and Human Services, Office of the Assistant Secretary for Preparedness and Response, Technical Resource, Assistance Center and Information Exchange (ASPR TRACIE). Healthcare Coalition Response Plan. Retrieved December 15, 2020, from <a href="mailto:files.asprtracie.hhs.gov/documents/aspr-tracie-hcc-response-plan-508.pdf">files.asprtracie.hhs.gov/documents/aspr-tracie-hcc-response-plan-508.pdf</a>
- US Department of Health and Human Services, Office of the Assistant Secretary for Preparedness and Response, Technical Resource, Assistance Center and Information Exchange (ASPR TRACIE). Topic Collection: Fatality Management. Technical Resource. Retrieved December 15, 2020, from www.asprtracie.hhs.gov/technical-resources/65/fatality-management/0
- US Department of Health and Human Services, Office of the Assistant Secretary for Preparedness and Response. (2019, January 18). Health and Social Services Recovery Support Function. Retrieved December 15, 2020, from <a href="https://www.phe.gov/about/offices/program/recovery/Pages/Support-Function.aspx">www.phe.gov/about/offices/program/recovery/Pages/Support-Function.aspx</a>
- US Department of Health and Human Services, Office of the Assistant Secretary for Preparedness and Response. (2020, September 8). Access and Functional Needs. Retrieved December 15, 2020, from <a href="https://www.phe.gov/Preparedness/planning/abc/Pages/afn-guidance.aspx">www.phe.gov/Preparedness/planning/abc/Pages/afn-guidance.aspx</a>
- US Department of Health and Human Services, Office of the National Coordinator for Health Information Technology (ONC). (2020, November 25). COVID-19 Response: Tools and Resources for the Health IT and Clinical Community. Retrieved December 15, 2020, from <a href="https://www.healthit.gov/coronavirus">www.healthit.gov/coronavirus</a>
- US Department of Homeland Security. Incident Management Information Sharing. Retrieved December 15, 2020, from <a href="https://www.dhs.gov/sites/default/files/publications/IAS\_IMIS-CMM-Framework\_161220-508.pdf">www.dhs.gov/sites/default/files/publications/IAS\_IMIS-CMM-Framework\_161220-508.pdf</a>
- US Department of Justice, Office of Justice Programs, National Institute of Justice. (2005, June). Mass Fatality Incidents: A Guide for Human Forensic Identification. Washington, DC. Retrieved December 15, 2020, from <a href="https://www.ncjrs.gov/pdffiles1/nij/199758.pdf">www.ncjrs.gov/pdffiles1/nij/199758.pdf</a>
- US Department of Justice, Federal Bureau of Investigations, Office for Victim Assistance. (2013). Mass Fatality Event Family Assistance Operations: Recommended Strategies for Local and State Agencies. Retrieved December 15, 2020, from <a href="https://www.hsdl.org/?abstract&did=735044">www.hsdl.org/?abstract&did=735044</a>
- US Department of Justice., Civil Rights Division, Disability Rights Section. (2020, February 24). Service Animals. Retrieved December 15, 2020, from <a href="https://www.ada.gov/service\_animals\_2010.htm">www.ada.gov/service\_animals\_2010.htm</a>
- US Department of Transportation, Pipeline and Hazardous Materials Safety Administration. (2020, February 27). Office of Hazardous Materials Safety. Retrieved December 15, 2020, from <a href="https://www.phmsa.dot.gov/about-phmsa/offices/office-hazardous-materials-safety">www.phmsa.dot.gov/about-phmsa/offices/office-hazardous-materials-safety</a>
- US Department of Veterans Affairs, US Department of Health and Human Services, US Department of Housing and Urban Development. (2017). Disaster Preparedness to Promote Community Resilience: Information and Tools for Homeless Service Providers and Disaster Professionals. Retrieved December 15, 2020, from <a href="https://www.va.gov/HOMELESS/nchav/docs/VEMEC">www.va.gov/HOMELESS/nchav/docs/VEMEC</a> Toolkit 20170713 Final 508.pdf
- US National Response Team. Guidance, Technical Assistance and Planning tools: Health and Safety. Retrieved December 15, 2020, from <a href="https://www.nrt.org/Main/Resources.aspx?ResourceType=Health%20and%20Safety&ResourceSection=2">www.nrt.org/Main/ResourceSection=2</a>
- WTVF. (2020, May 29). Metro Health Department adds Safeguards in Sharing Covid-19 Patient Data with First Responders. News Channel 5 Nashville. Retrieved December 15, 2020, from <a href="https://www.newschannel5.com/news/metro-health-department-adds-safeguards-in-sharing-covid-19-patient-data-with-first-responders">www.newschannel5.com/news/metro-health-department-adds-safeguards-in-sharing-covid-19-patient-data-with-first-responders</a>

# **Appendix E: Answer Choice**

# **Section 1: Jurisdictional Descriptive and Demographic Information**

**ELEMENTS:** Jurisdictional Structure Sheet (JSS), Critical Contact Sheet (CCS), Jurisdictional Data Sheet (JDS), Partner Planning Sheet (PPS), Workforce Development and Training (WDT)

#### **Jurisdictional Structure Sheet (JSS)**

Element	Data Type	Answer Choices
JSS1	Multiselect	
JSS2.a	Select one	
JSS2.b	Select one	

#### **Critical Contact Sheet (CCS)**

Element	Data Type	Answer Choices
CCS1.a	Text	Open ended
CCS1.b	Number	Phone number
CCS1.c	Select one	No; Yes
CCS1.d	Number	Phone number
CCS1.e	Select one	No; Yes
CCS1.f	Text	Open ended
CCS2.a	Text	Open ended
CCS2.b	Number	Phone number
CCS2.c	Select one	No; Yes
CCS2.d	Number	Phone number
CCS2.e	Select one	No; Yes
CCS2.f	Text	Open ended

Element	Data Type	Answer Choices
CCS3.a	Text	Open ended
CCS3.b	Number	Phone number
CCS3.c	Select one	No; Yes
CCS3.d	Number	Phone number
CCS3.e	Select one	No; Yes
CCS3.f	Text	Open ended
CCS4.a	Text	Open ended
CCS4.b	Number	Phone number
CCS4.c	Select one	No; Yes
CCS4.d	Number	Phone number
CCS4.e	Select one	No; Yes
CCS4.f	Text	Open ended
CCS5.a	Number	Phone number
CCS5.b	Text	Open ended
CCS5.c	Number	Phone number
CCS5.d	Select one	No; Yes
CCS5.e	Number	Phone number
CCS5.f	Text	Open ended
CCS5.g	Text	Open ended
CCS5.h	Text	Open ended
CCS5.i	Text	Open ended
CCS5.j	Number	Zip code
CCS6.a	Number	Phone number

Element	Data Type	Answer Choices
CCS6.b	Text	Open ended
CCS6.c	Number	Phone number
CCS6.d	Select one	No; Yes
CCS6.e	Number	Phone number
CCS6.f	Text	Open ended
CCS6.g	Text	Open ended
CCS6.h	Text	Open ended
CCS6.i	Text	Open ended
CCS6.j	Number	Zip Code
CCS7.a	Number	Phone number
CCS7.b	Text	Open ended
CCS7.c	Number	Phone number
CCS7.d	Select one	No; Yes
CCS7.e	Number	Phone number
CCS7.f	Text	Open ended
CCS7.g	Text	Open ended
CCS7.h	Text	Open ended
CCS7.i	Text	Open ended
CCS7.j	Number	Zip code
CCS8.a	Text	Open ended
CCS8.b	Text	Open ended
CCS8.c	Number	Phone number
CCS8.d	Select one	No; Yes

Element	Data Type	Answer Choices
CCS8.e	Number	Phone number
CCS8.f	Select one	No; Yes
CCS8.g	Text	Open ended
CCS8.h	Text	Open ended
CCS8.i	Text	Open ended
CCS8.j	Text	Open ended
CCS8.k	Number	Zip code
CCS9.a	Text	Open ended
CCS9.b	Text	Open ended
CCS9.c	Number	Phone number
CCS9.d	Select one	No; Yes
CCS9.e	Number	Phone number
CCS9.f	Select one	No; Yes
CCS9.g	Text	Open ended
CCS9.h	Text	Open ended
CCS9.i	Text	Open ended
CCS9.j	Text	Open ended
CCS9.k	Number	Zip code
CCS10.a	Text	Open ended
CCS10.b	Text	Open ended
CCS10.c	Select one	No; Yes
CCS10.d	Number	Phone number
CCS10.e	Select one	No; Yes

Element	Data Type	Answer Choices Answer Choices
CCS10.f	Number	Phone number
CCS10.g	Select one	No; Yes
CCS10.h	Text	Open ended
CCS10.i	Text	Open ended
CCS10.j	Text	Open ended
CCS10.k	Text	Open ended
CCS10.l	Number	Zip code
CCS11.a	Text	Open ended
CCS11.b	Text	Open ended
CCS11.c	Select one	No; Yes
CCS11.d	Number	Phone number
CCS11.e	Select one	No; Yes
CCS11.f	Number	Phone number
CCS11.g	Select one	No; Yes
CCS11.h	Text	Open ended
CCS11.i	Text	Open ended
CCS11.j	Text	Open ended
CCS11.k	Text	Open ended
CCS11.l	Number	Zip code
CCS12.a	Select one	No; Yes
CCS12.b	Text	Open ended
CCS12.c	Text	Open ended
CCS12.d	Number	Phone number

Element	Data Type	Answer Choices
CCS12.e	Select one	No; Yes
CCS12.f	Number	Phone number
CCS12.g	Select one	No; Yes
CCS12.h	Text	Open ended
CCS12.i	Text	Open ended
CCS12.j	Text	Open ended
CCS12.k	Text	Open ended
CCS12.l	Number	Zip code
CCS13.a	Text	Open ended
CCS13.b	Text	Open ended
CCS13.c	Number	Phone number
CCS13.d	Select one	No; Yes
CCS13.e	Number	Phone number
CCS13.f	Select one	No; Yes
CCS13.g	Text	Open ended
CCS13.h	Text	Open ended
CCS13.i	Text	Open ended
CCS13.j	Text	Open ended
CCS13.k	Number	Zip code
CCS14.a	Text	Open ended
CCS14.b	Text	Open ended
CCS14.c	Number	Phone number
CCS14.d	Select one	No; Yes

Element	Data Type	Answer Choices Answer Choices
CCS14.e	Number	Phone number
CCS14.f	Select one	No; Yes
CCS14.g	Text	Open ended
CCS14.h	Text	Open ended
CCS14.i	Text	Open ended
CCS14.j	Text	Open ended
CCS14.k	Number	Zip code
CCS15.a	Text	Open ended
CCS15.b	Number	Phone number
CCS15.c	Select one	No; Yes
CCS15.d	Number	Phone number
CCS15.e	Select one	No; Yes
CCS15.f	Text	Open ended
CCS16.a	Text	Open ended
CCS16.b	Number	Phone number
CCS16.c	Select one	No; Yes
CCS16.d	Number	Phone number
CCS16.e	Select one	No; Yes
CCS16.f	Text	Open ended
CCS17.a	Text	Open ended
CCS17.b	Text	Open ended
CCS17.c	Number	Phone number
CCS17.d	Select one	No; Yes

Element	Data Type	Answer Choices
CCS17.e	Number	Phone number
CCS17.f	Select one	No; Yes
CCS17.g	Text	Open ended
CCS18.a	Text	Open ended
CCS18.b	Number	Phone number
CCS18.c	Select one	No ;Yes
CCS18.d	Number	Phone number
CCS18.e	Select one	No; Yes
CCS18.f	Text	Open ended
CCS19.a	Text	Open ended
CCS19.b	Text	Open ended
CCS19.c	Number	Phone number
CCS19.d	Select one	No; Yes
CCS19.e	Number	Phone number
CCS19.f	Select one	No; Yes
CCS19.g	Text	Open ended
CCS20.a	Text	Open ended
CCS20.b	Text	Open ended
CCS20.c	Number	Phone number
CCS20.d	Select one	No; Yes
CCS20.e	Number	Phone number
CCS20.f	Select one	No; Yes
CCS20.g	Text	Open ended

Element	Data Type	Answer Choices
CCS21.a	Text	Open ended
CCS21.b	Text	Open ended
CCS21.c	Number	Phone number
CCS21.d	Select one	No; Yes
CCS21.e	Number	Phone number
CCS21.f	Select one	No; Yes
CCS21.g	Text	Open ended
CCS22.a	Text	Open ended
CCS22.b	Text	Open ended
CCS22.c	Number	Phone number
CCS22.d	Select one	No; Yes
CCS22.e	Number	Phone number
CCS22.f	Select one	No; Yes
CCS22.g	Text	Open ended
CCS23.a	Text	Open ended
CCS23.b	Text	Open ended
CCS23.c	Number	Phone number
CCS23.d	Select one	No; Yes
CCS23.e	Number	Phone number
CCS23.f	Select one	No; Yes
CCS23.g	Text	Open ended

## **Jurisdictional Data Sheet (JDS)**

Element	Data Type	Answer Choices
JDS.CRI1	Number	0 to infinity
JDS.CRI2a	Select one	No; Yes
JDS.CRI2b	Select one	No; Yes
JDS.CRI3	Number	0 to infinity
JDS.CRI4	Number	0 to infinity
JDS.CRI5	Number	0 to infinity
JDS.CRI6	Number	0 to infinity
JDS.CRI7	Number	0 to infinity
JDS.CRI8	Number	0 to infinity
JDS.CRI9	Number	0 to infinity
JDS.CRI10	Number	0 to infinity
JDS.DFL1	Number	0 to infinity
JDS.DFL2	Number	0 to infinity
JDS.DFL3a	Select one	No; Yes
JDS.DFL3b	Select one	No; Yes
JDS.DFL4	Number	0 to infinity
JDS.DFL5	Number	0 to infinity
JDS.DFL6	Number	0 to infinity
JDS.DFL7	Number	0 to infinity
JDS.DFL8	Number	0 to infinity
JDS.DFL9	Number	0 to infinity
JDS.DFL3b	Number	0 to infinity

Element	Data Type	Answer Choices
JDS.DFL9	Number	0 to infinity
JDS.DFL10	Number	0 to infinity
JDS.DFL11	Number	0 to infinity
JDS.DFL12	Number	0 to infinity
JDS.State1	Number	0 to infinity
JDS.State2	Number	0 to infinity
JDS.State3	Number	0 to infinity
JDS.State4	Number	0 to infinity
JDS.State5a	Select one	No; Yes
JDS.State5b	Select one	No; Yes
JDS.State6	Number	0 to infinity
JDS.State7	Number	0 to infinity
JDS.State8	Number	0 to infinity
JDS.State9	Number	0 to infinity
JDS.TFAS1	Number	0 to infinity
JDS.TFAS2	Number	0 to infinity
JDS.TFAS3a	Select one	No; Yes
JDS.TFAS3b	Select one	No; Yes
JDS.TFAS4	Number	0 to infinity
JDS.TFAS5	Number	0 to infinity
JDS.TFAS6	Number	0 to infinity
JDS.TFAS7	Number	0 to infinity
JDS.TFAS8	Number	0 to infinity

Element	Data Type	Answer Choices
JDS.TFAS9	Number	0 to infinity
JDS.TFAS10	Number	0 to infinity
JDS.TFAS11	Number	0 to infinity
JDS.TFAS12	Number	0 to infinity

# Partner Planning Sheet (PPS)

Element	Data Type	Answer Choices
PPS1.a	Select one	Access and functional needs partner (include partners that support individuals with and without disabilities and with temporary or permanent conditions); Behavioral/mental health service provider; Community-based organization (CBO); Congregate/shared housing partner; Correctional and detention facility; Disproportionality impacted or underrepresented population Emergency management agency; Education partner; Faith-based organizations (FBO); Hospital Preparedness Program (HPP)/Healthcare Coalitions (HCC); Hospital or healthcare partner (not related to HPP/HCC); Law enforcement agency; Pharmacy; Transportation access partner; Tribal community; Workplace/community business partner; Other, specify
PPS1.b	Multiselect	Children and youth; Chronic diseases; Cognitive impairment; Developmental disability (not otherwise specified) Hearing impairment; Homelessness Language barriers/Limited English proficiency (LEP); Marginalized populations (social, political, or economic exclusions; immigrants, etc.) Older population; Transportation access; Underserved communities (rural communities, uninsured, etc.) Visual impairment; None; Other, specify
PPS1.c	Multiselect	Pre-incident; Response; Recovery
PPS1.ci	Select one	Performed without challenges; Performed adequately (with some challenges); Performed with major challenges; Unable to Perform; Not Applicable
PPS1.cii	Select one	Performed without challenges; Performed adequately (with some challenges); Performed with major challenges; Unable to Perform; Not Applicable
PPS1.ciii	Select one	Performed without challenges; Performed adequately (with some challenges); Performed with major challenges; Unable to Perform; Not Applicable
PPS1.d	Select one	No; Yes
PPS1.e	Select one	No; Yes
PPS1.f	Select one	No; Yes
PPS1.g	Select one	No; Yes
PPS1.h	Select one	No; Yes

#### Appendix E: Answer Choice

Element	Data Type	Answer Choices
PAR1	Select one	No; Yes
PAR2	Select one	No; Yes
PAR3.a	Select one	No; Yes
PAR3.b	Multiselect	Region 1; Region 2; Region 3; Region 4; Region 5; Region 6; Region 7; Region 8; Region 9; Region 10

# Workforce Development and Training (WDT)

Element	Data Type	Answer Choices
WDT1.a	Select one	No; Yes
WDT1.b	Select one	No; Yes
WDT2	Date	DD/MM/YYYY; 12:00 am
WDT3.a	Select one	1 additional year (2 year Multiyear IPP); 2 additional years (3 year Multiyear IPP); 3 additional years (4 year Multiyear IPP); 4 additional years (5 year Multiyear IPP); No additional years (1 year IPP)
WDT3.b	Text	Open ended

#### **Section 2: Evaluation of Plans**

**ELEMENTS:** Capability 1: Community Preparedness, Capability 2: Community Recovery, Capability 3: Emergency Operations Coordination, Capability 4: Emergency Public Information and Warning, Capability 5: Fatality Management, Capability 6: Information Sharing, Capability 7: Mass Care, Capability 8: Medical Countermeasure Dispensing and Administration, Capability 9: Medical Materiel Management and Distribution, Capability 10: Medical Surge, Capability 11: Nonpharmaceutical Interventions, Capability 12: Public Health Laboratory Testing, Capability 13: Public Health Surveillance and Epidemiological Investigation, Capability 14: Responder Safety and Health, Capability 15: Volunteer Management

#### **Capability 1: Community Preparedness**

Element	Data Type	Answer Choices
Cap1.1a	Date	DD/MM/YYYY; 12:00 am
Cap1.1b	Multiselect	Anthrax; Biological (other than anthrax or pandemic influenza); Chemical or Radiological; Community Resources or Utility failures; Environmental; Mass gatherings; Natural Disasters; Occupational safety or Industrial hygiene; Pandemic Influenza; Structural failures; Technological failures or disruptions; Terrorism or Violence threats; Transportation; None; Other, specify
Cap1.2	Multiselect	Lead; Support; No role
Cap1.3	Multiselect	Access and functional needs plan or annex; Meeting attendance log; MOU/MOA with partner(s); Spokesperson participation in development and review of risk messages; Plans for identifying and integrating community access and functional needs partners; Worksheet or equivalent roles for all identified partners in the dissemination of crisis and emergency risk communication (CERC); Not in plan; Other, specify

#### **Capability 2: Community Recovery**

Element	Data Type	Answer Choices
Cap2.1a	Multiselect	Contact list of jurisdictional services; Health and social services functional plan or annex; Log(s); Manual; Recovery template, annex, or plan; SOG or SOP; Not in plan; Other, specify
Cap2.1b	Multiselect	Contact list of jurisdictional services; Health and social services functional plan or annex; Log(s); Manual; Recovery template, annex, or plan; SOG or SOP; Not in plan; Other, specify
Cap2.1c	Multiselect	Contact list of jurisdictional services; Health and social services functional plan or annex; Log(s); Manual; Recovery template, annex, or plan; SOG or SOP; Not in plan; Other, specify
Cap2.1d	Multiselect	Contact list of jurisdictional services; Health and social services functional plan or annex; Log(s); Manual; Recovery template, annex, or plan; SOG or SOP; Not in plan; Other, specify
Cap2.1e	Multiselect	Contact list of jurisdictional services; Health and social services functional plan or annex; Log(s); Manual; Recovery template, annex, or plan; SOG or SOP; Not in plan; Other, specify

Element	Data Type	Answer Choices
Cap2.1f	Multiselect	Contact list of jurisdictional services; Health and social services functional plan or annex; Log(s); Manual; Recovery template, annex, or plan; SOG or SOP; Not in plan; Other, specify
Cap2.2	Multiselect	Contact list of jurisdictional services; Health and social services functional plan or annex; Log(s); Manual; Recovery template, annex, or plan; SOG or SOP; Not in plan; Other, specify

# **Capability 3: Emergency Operations Coordination**

Element	Data Type	Answer Choices
Cap3.1a	Date	DD/MM/YYYY; 12:00 am
Cap3.1b	Multiselect	Biological SME; Chemical SME; Environmental hazards SME (Environmental science); Epidemiologist; Immunization coordinator SME; Inventory management lead; Laboratorian; MCM coordinator; Medical SME; Mental Health SME; Natural disaster SME; Radiological SME; RSS coordinator; Security lead; Transportation strategy lead; Warehouse logistics and operations lead; Not in plan; Other, specify
Cap3.2a	Multiselect	Annex to EOP/primary plan; Catastrophic incident plan/annex; COOP Plans/annex; Emergency Operations Plan (EOP); ESF-8 Hazards Plan/Annex; Facility Plan; Laboratory Plan; Local legislative mandates or laws; Mass Fatality Plan/Annex; Memoranda of Understand/Agreement (MOU/MOA) with roles and responsibilities identified; Responder safety and health plan; Pandemic influenza plan; Strategic National Stockpile (SNS) Plan; Standard Operating Guide (SOG); Standard Operating Procedures (SOP); Volunteer health and safety plan/annex; Not in plan; Other, specify
Cap3.2b	Multiselect	Annex to EOP/primary plan; Catastrophic incident plan/annex; COOP Plans/annex; Emergency Operations Plan (EOP); ESF-8 Hazards Plan/Annex; Facility Plan; Laboratory Plan; Local legislative mandates or laws; Mass Fatality Plan/Annex; Memoranda of Understand/Agreement (MOU/MOA) with roles and responsibilities identified; safety and health plan; Pandemic influenza plan; Strategic National Stockpile (SNS) Plan; Standard Operating Guide (SOG); Standard Operating Procedures (SOP); Volunteer health and safety plan/annex; Not in plan; Other, specify
Cap3.2c	Multiselect	Annex to EOP/primary plan; Catastrophic incident plan/annex; COOP Plans/annex; Emergency Operations Plan (EOP); ESF-8 Hazards Plan/Annex; Facility Plan; Laboratory Plan; Local legislative or laws; Mass Fatality Plan/Annex; Memoranda of Understand/ Agreement (MOU/MOA) with roles and responsibilities identified; Responder safety and health plan; Pandemic influenza plan; Strategic National Stockpile (SNS) Plan; Standard Operating Guide (SOG); Standard Operating Procedures (SOP); Volunteer health and safety plan/annex; Not in plan; Other, specify
Cap3.2d	Multiselect	Annex to EOP/primary plan; Catastrophic incident plan/annex; COOP Plans/annex; Emergency Operations Plan (EOP); ESF-8 Hazards Plan/Annex; Facility Plan; Laboratory Plan; Local legislative mandates or laws; Mass Fatality Plan/Annex; Memoranda of Understand/Agreement (MOU/MOA) with roles and responsibilities identified; Responder safety and health plan; Pandemic influenza plan; Strategic National Stockpile (SNS) Plan; Standard Operating Guide (SOG); Standard Operating Procedures (SOP); Volunteer health and safety plan/annex; Not in plan; Other, specify

Element	Data Type	Answer Choices
Cap3.2e	Multiselect	Annex to EOP/primary plan; Catastrophic incident plan/annex; COOP Plans/annex; Emergency Operations Plan (EOP); ESF-8 Hazards Plan/Annex; Facility Plan; Laboratory Plan; Local legislative mandates or laws; Mass Fatality Plan/Annex; Memoranda of Understand/Agreement (MOU/MOA) with roles and responsibilities identified; Responder safety and health plan; Pandemic influenza plan; Strategic National Stockpile (SNS) Plan; Standard Operating Guide (SOG); Standard Operating Procedures (SOP); Volunteer health and safety plan/annex; Not in plan; Other, specify
Cap3.3a	Multiselect	Annex to EOP/primary plan; Catastrophic incident plan/annex; COOP Plans/annex; Emergency Operations Plan (EOP); ESF-8 Hazards Plan/Annex; Facility Plan; Laboratory Plan; Local legislative mandates or laws; Mass Fatality Plan/Annex; Memoranda of Understand/Agreement (MOU/MOA) with roles and responsibilities identified; Responder safety and health plan; Pandemic influenza plan; Strategic National Stockpile (SNS) Plan; Standard Operating Guide (SOG); Standard Operating Procedures (SOP); Volunteer health safety plan/annex; Not in plan; Other, specify
Cap3.3b	Multiselect	Annex to EOP/primary plan; Catastrophic incident plan/annex; COOP Plans/annex; Emergency Operations Plan (EOP); ESF-8 Hazards Plan/Annex; Facility Plan; Laboratory Plan; Local legislative mandates or laws; Mass Fatality Plan/Annex; Memoranda of Understand/Agreement (MOU/MOA) with roles and responsibilities identified; Responder safety and health plan; Pandemic influenza plan; Strategic National Stockpile (SNS) Plan; Standard Operating Guide (SOG); Standard Operating Procedures (SOP); Volunteer health and safety plan/annex; Not in plan; Other, specify
Cap3.3c	Multiselect	Annex to EOP/primary plan; Catastrophic incident plan/annex; COOP Plans/annex; Emergency Operations Plan (EOP); ESF-8 Hazards Plan/Annex; Facility Plan; Laboratory Plan; Local legislative mandates or laws; Mass Fatality Plan/Annex; Memoranda of Understand/Agreement (MOU/MOA) with roles and responsibilities identified; Responder safety and health plan; Pandemic influenza plan; Strategic National Stockpile (SNS) Plan; Standard Operating Guide (SOG); Standard Operating Procedures (SOP); Volunteer health and safety plan/annex; Not in plan; Other, specify
Cap3.3d	Multiselect	Annex to EOP/primary plan; Catastrophic incident plan/annex; Emergency Operations Plan (EOP); ESF-8 Hazards Plan/Annex; Facility Plan; Local legislative mandates or laws; Memoranda of Understand/Agreement (MOU/MOA) with roles and responsibilities identified; Responder safety and health plan; Strategic National Stockpile (SNS) Plan; Standard Operating Guide (SOG); Standard Operating Procedures (SOP); Volunteer health and safety plan/annex; Not in plan; Other, specify
Cap3.3e	Multiselect	Annex to EOP/primary plan; Catastrophic incident plan/annex; COOP Plans/annex; Emergency Operations Plan (EOP); ESF-8 Hazards Plan/Annex; Facility Plan; Laboratory Plan; Local legislative mandates or laws; Mass Fatality Plan/Annex; Memoranda of Understand/Agreement (MOU/MOA) with roles and responsibilities identified; Responder safety and health plan; Pandemic influenza plan; Strategic National Stockpile (SNS) Plan; Standard Operating Guide (SOG); Standard Operating Procedures (SOP); Volunteer health and safety plan/annex; Not in plan; Other, specify
Cap3.3f	Multiselect	Annex to EOP/primary plan; Catastrophic incident plan/annex; COOP Plans/annex; Emergency Operations Plan (EOP); ESF-8 Hazards Plan/Annex; Facility Plan; Laboratory Plan; Local legislative mandates or laws; Mass Fatality Plan/Annex; Memoranda of Understand/Agreement (MOU/MOA) with roles and responsibilities identified; Responder safety and health plan; Pandemic influenza plan; Strategic National Stockpile (SNS) Plan; Standard Operating Guide (SOG); Standard Operating Procedures (SOP); Volunteer health and safety plan/annex; Not in plan; Other, specify

Element	Data Type	Answer Choices
Cap3.3g	Multiselect	Annex to EOP/primary plan; Catastrophic incident plan/annex; COOP Plans/annex; Emergency Operations Plan (EOP); ESF-8 Hazards Plan/Annex; Facility Plan; Laboratory Plan; Local legislative mandates or laws; Mass Fatality Plan/Annex; Memoranda of Understand/Agreement (MOU/MOA) with roles and responsibilities identified; Responder safety and health plan; Pandemic influenza plan; Strategic National Stockpile (SNS) Plan; Standard Operating Guide (SOG); Standard Operating Procedures (SOP); Volunteer health and safety plan/annex; Not in plan; Other, specify
Cap3.3h	Multiselect	Annex to EOP/primary plan; Catastrophic incident plan/annex; COOP Plans/annex; Emergency Operations Plan (EOP); ESF-8 Hazards Plan/Annex; Facility Plan; Laboratory Plan; Local legislative mandates or laws; Mass Fatality Plan/Annex; Memoranda of Understand/Agreement (MOU/MOA) with roles and responsibilities identified; Responder safety and health plan; Pandemic influenza plan; Strategic National Stockpile (SNS) Plan; Standard Operating Guide (SOG); Standard Operating Procedures (SOP); Volunteer health and safety plan/annex; Not in plan; Other, specify
Cap3.3i	Multiselect	Annex to EOP/primary plan; Catastrophic incident plan/annex; Emergency Operations Plan (EOP); ESF-8 Hazards Plan/Annex; Facility Plan; Local legislative mandates or laws; Memoranda of /Agreement (MOU/MOA) with roles and responsibilities identified; Responder safety and health plan; Strategic National Stockpile (SNS) Plan; Standard Operating Guide (SOG); Standard Operating Procedures (SOP); Volunteer health and safety plan/annex; Not in plan; Other, specify
Cap3.3j	Multiselect	Annex to EOP/primary plan; Catastrophic incident plan/annex; COOP Plans/annex; Emergency Operations Plan (EOP); ESF-8 Hazards Plan/Annex; Facility Plan; Laboratory Plan; Local legislative mandates or laws; Mass Fatality Plan/Annex; Memoranda of Understand/Agreement (MOU/MOA) with roles and responsibilities identified; Responder safety and health plan; Pandemic influenza plan; Strategic National Stockpile (SNS) Plan; Standard Operating Guide (SOG); Standard Operating Procedures (SOP); Volunteer health and safety plan/annex; Not in plan; Other, specify
Cap3.3k	Multiselect	Annex to EOP/primary plan; Catastrophic incident plan/annex; COOP Plans/annex; Emergency Operations Plan (EOP); ESF-8 Hazards Plan/Annex; Facility Plan; Laboratory Plan; Local legislative mandates or laws; Mass Fatality Plan/Annex; Memoranda of Understand/Agreement (MOU/MOA) with roles and responsibilities identified; Responder safety and health plan; Pandemic influenza plan; Strategic National Stockpile (SNS) Plan; Standard Operating Guide (SOG); Standard Operating Procedures (SOP); Volunteer health and safety plan/annex; Not in plan; Other, specify
Cap3.3I	Multiselect	Annex to EOP/primary plan; Catastrophic incident plan/annex; COOP Plans/annex; Emergency Operations Plan (EOP); ESF-8 Hazards Plan/Annex; Facility Plan; Laboratory Plan; Local legislative mandates or laws; Mass Fatality Plan/Annex; Memoranda of Understand/Agreement (MOU/MOA) with roles and responsibilities identified; Responder safety and health plan; Pandemic influenza plan; Strategic National Stockpile (SNS) Plan; Standard Operating Guide (SOG); Standard Operating Procedures (SOP); Volunteer health and safety plan/annex; Not in plan; Other, specify
Cap3.4	Multiselect	Annex to EOP/primary plan; Catastrophic incident plan/annex; COOP Plans/annex; Emergency Operations Plan (EOP); ESF-8 Hazards Plan/Annex; Facility Plan; Laboratory Plan; Local legislative mandates or laws; Mass Fatality Plan/Annex; Memoranda of Understand/Agreement (MOU/MOA) with roles and responsibilities identified; Responder safety and health plan; Pandemic influenza plan; Strategic National Stockpile (SNS) Plan; Standard Operating Guide (SOG); Standard Operating Procedures (SOP); Volunteer health and safety plan/annex; Not in plan; Other, specify

Element	Data Type	Answer Choices
Cap3.5a	Multiselect	Annex to EOP/primary plan; Catastrophic incident plan/annex; COOP Plans/annex; Emergency Operations Plan (EOP); ESF-8 Hazards Plan/Annex; Facility Plan; Laboratory Plan; Local legislative mandates or laws; Mass Fatality Plan/Annex; Memoranda of Understand/Agreement (MOU/MOA) with roles and responsibilities identified; Responder safety and health plan; Pandemic influenza plan; Strategic National Stockpile (SNS) Plan; Standard Operating Guide (SOG); Standard Operating Procedures (SOP); Volunteer health and safety plan/annex; Not in plan; Other, specify
Cap3.5b	Multiselect	Custom template; ICS form; SOG; SOP; Standardized template; Not in plan; Other, specify
Cap3.5c	Multiselect	Custom template; ICS form; SOG; SOP; Standardized template; Not in plan; Other, specify
Cap3.5d	Multiselect	Custom template; ICS form; SOG; SOP; Standardized template; Not in plan; Other, specify
Cap3.6a	Select one	Annex to EOP/primary plan; Catastrophic incident plan/annex; COOP Plans/annex; Emergency Operations Plan (EOP); ESF-8 Hazards Plan/Annex; Facility Plan; Laboratory Plan; Local legislative mandates or laws; Mass Fatality Plan/Annex; Memoranda of Understand/Agreement (MOU/MOA) with roles and responsibilities identified; Responder safety and health plan; Pandemic influenza plan; Strategic National Stockpile (SNS) Plan; Standard Operating Guide (SOG); Standard Operating Procedures (SOP); Volunteer health and safety plan/annex; Not in plan; Other, specify
Cap3.6b	Select one	Annex to EOP/primary plan; Catastrophic incident plan/annex; COOP Plans/annex; Emergency Operations Plan (EOP); ESF-8 Hazards Plan/Annex; Facility Plan; Laboratory Plan; Local legislative mandates or laws; Mass Fatality Plan/Annex; Memoranda of Understand/Agreement (MOU/MOA) with roles and responsibilities identified; Responder safety and health plan; Pandemic influenza plan; Strategic National Stockpile (SNS) Plan; Standard Operating Guide (SOG); Standard Operating Procedures (SOP); Volunteer health and safety plan/annex; Not in plan; Other, specify
Cap3.6c	Select one	Annex to EOP/primary plan; Catastrophic incident plan/annex; COOP Plans/annex; Emergency Operations Plan (EOP); ESF-8 Hazards Plan/Annex; Facility Plan; Laboratory Plan; Local legislative mandates or laws; Mass Fatality Plan/Annex; Memoranda of Understand/Agreement (MOU/MOA) with roles and responsibilities identified; Responder safety and health plan; Pandemic influenza plan; Strategic National Stockpile (SNS) Plan; Standard Operating Guide (SOG); Standard Operating Procedures (SOP); Volunteer health and safety plan/annex; Not in plan; Other, specify
Cap3.6d	Select one	Annex to EOP/primary plan; Catastrophic incident plan/annex; COOP Plans/annex; Emergency Operations Plan (EOP); ESF-8 Hazards Plan/Annex; Facility Plan; Laboratory Plan; Local legislative mandates or laws; Mass Fatality Plan/Annex; Memoranda of Understand/Agreement (MOU/MOA) with roles and responsibilities identified; Responder safety and health plan; Pandemic influenza plan; Strategic National Stockpile (SNS) Plan; Standard Operating Guide (SOG); Standard Operating Procedures (SOP); Volunteer health and safety plan/annex; Not in plan; Other, specify

#### **Capability 4: Emergency Public Information and Warning**

Element	Data Type	Answer Choices
Cap4.1a	Multiselect	Communication plans; Contact lists; Crisis and Emergency Risk Communication (CERC) plan or annex; Job action sheet or Job description that outlines requirements and duties including roles and responsibilities as key ICS members; PIO training logs; Required qualification or skillset for the PIO and deputy or backup PIO; Sign-in sheets; SOG or SOP for CERC PIOs; Not in plan; Other, specify
Cap4.1b	Multiselect	Communication plans; Contact lists; Crisis and Emergency Risk Communication (CERC) plan or annex; Job action sheet or Job description that outlines requirements and duties including roles and responsibilities as key ICS members; PIO training logs; Required qualification or skillset for the PIO and deputy or backup PIO; Sign-in sheets; SOG or SOP for CERC PIOs; Not in plan; Other, specify
Cap4.2a	Multiselect	Algorithms used to determine need for JIS or JIC; Communication plan or annex; Decision flow matrices used to determine need for JIS or JIC; ESF plan or annex; SOG or SOP; Not in plan; Other, specify
Cap4.2b	Multiselect	Algorithms used to determine need for JIS or JIC; Communication plan or annex; Decision flow matrices used to determine need for JIS or JIC; ESF plan or annex; SOG or SOP; Not in plan; Other, specify
Cap4.2c	Multiselect	Algorithms used to determine need for JIS or JIC; Communication plan or annex; Decision flow matrices used to determine need for JIS or JIC; ESF plan or annex; SOG or SOP; Not in plan; Other, specify
Cap4.3a	Multiselect	Brochures; Material addressing specific populations that may have difficulty with public health communication; Material in other languages; Material that are culturally appropriate; Media kits; Plan or annex (communication or other); Pre-developed fact sheet templates; Press release templates; SOG or SOP; Video; None; Other, specify
Cap4.3b	Multiselect	Brochures; Material addressing specific populations that may have difficulty with public health communication; Material in other languages; Material that are culturally appropriate; Media kits; Plan or annex (communication or other); Pre-developed fact sheet templates; Press release templates; SOG or SOP; Video; None; Other, specify
Cap4.3c	Multiselect	Brochures; Material addressing specific populations that may have difficulty with public health communication; Material in other languages; Material that are culturally appropriate; Media kits; Plan or annex (communication or other); Pre-developed fact sheet templates; Press release templates; SOG or SOP; Video; None; Other, specify
Cap4.4a	Multiselect	CERC Plan; Contact information; Documentation of hotline numbers; Email addresses (publicly available); Public information announcement examples; Social media accounts; SOG or SOP; Not in plan; Other, specify
Cap4.4b	Multiselect	CERC Plan; Contact information; Documentation of hotline numbers; Email addresses (publicly available); Public information announcement examples; Social media accounts; SOG or SOP; Not in plan; Other, specify

# **Capability 5: Fatality Management**

Element	Data Type	Answer Choices
Cap5.1a	Select one	Lead; Support; No role
Cap5.1b	Select one	Lead; Support; No role
Cap5.1c	Select one	Catastrophic incident plan or annex; COOP plan or annex; ESF hazards plan or annex; Evidence of engagement of personnel or agency that support antemortem activities; Mass fatality plan or annex; Mortality protocols; MOA or MOU; Operations response plan or annex; Pandemic influenza plan or annex; Triggers for public health not identified in plans; Not in plan; Other, specify
Cap5.1d	Select one	Lead; Support; No role
Cap5.1e	Select one	Lead; Support; No role
Cap5.1f	Select one	Lead; Support; No role
Cap5.2a	Multiselect	COOP plan or annex; ESF hazards plan or annex; Informal agreements with lead agencies, or comparable documents; Mass fatality plan or annex; Mortality reporting surveillance process or protocol; MOA or MOU; Operations response plan or annex; Not in plan; Other, specify
Cap5.2b	Select one	Lead; Support; No role
Cap5.2c	Select one	Lead; Support; No role
Cap5.2d	Select one	Lead; Support; No role
Cap5.2e	Select one	Lead; Support; No role
Cap5.2f	Select one	Lead; Support; No role
Cap5.3a	Select one	Lead; Support; No role
Cap5.3b	Select one	Lead; Support; No role
Cap5.3c	Select one	Lead; Support; No role

#### **Capability 6: Information Sharing**

Element	Data Type	Answer Choices
Cap6.1a	Multiselect	Aggregated surveillance reports; Annexes with listed partners and affiliations; Communication plan or annex; Communication phone lists; Contact information with partners/stakeholders; Incident action plans; Incident radio communication plans (ICS 205); Mission tasks; Outcome monitoring; Resource requests; Responder alert plans; Rosters; Safety plans; Situation reports; Situational awareness briefings; SOG or SOP; Specific situation status reports; Tracking logs or reports; Updates from partners; Written agreements with partners/stakeholders; Not in plan; Other, specify
Cap6.1b	Multiselect	Aggregated surveillance reports; Annexes with listed partners and affiliations; Communication plan or annex; Communication phone lists; Contact information with partners/stakeholders; Incident action plans; Incident radio communication plans (ICS 205); Mission tasks; Outcome monitoring; Resource requests; Responder alert plans; Rosters; Safety plans; Situation reports; Situational awareness briefings; SOG or SOP; Specific situation status reports; Tracking logs or reports; Updates from partners; Written agreements with partners/stakeholders; Not in plan; Other, specify
Cap6.2a	Multiselect	Agreements, formal or otherwise, for sharing information with stakeholders, other partners; Evidence that alerts are sent based on roles, organizations or locations; HAN or similar web-based notification system used to alert partners for situational awareness; Lists of authorized personnel for sharing and receiving information; Plans or annexes; SOG or SOP; Templates for health care providers, community, and/or other identified partners; Not in plan; Other, specify
Cap6.2b	Multiselect	Agreements, formal or otherwise, for sharing information with stakeholders, other partners; Evidence that alerts are sent based on roles, organizations or locations; HAN or similar web-based notification system used to alert partners for situational awareness; Lists of authorized personnel for sharing and receiving information; Plans or annexes; SOG or SOP; Templates for health care providers, community, and/or other identified partners; Not in plan; Other, specify
Cap6.2c	Multiselect	Agreements, formal or otherwise, for sharing information with stakeholders, other partners; Evidence that alerts are sent based on roles, organizations or locations; HAN or similar web-based notification system used to alert partners for situational awareness; Lists of authorized personnel for sharing and receiving information; Plans or annexes; SOG or SOP; Templates for health care providers, community, and/or other identified partners; Not in plan; Other, specify

# **Capability 7: Mass Care**

Element	Data Type	Answer Choices
Cap7.1a	Select one	Lead; Support; No role
Cap7.1b	Select one	Lead; Support; No role
Cap7.1c	Select one	Lead; Support; No role
Cap7.1d	Select one	Lead; Support; No role
Cap7.1e	Select one	Lead; Support; No role
Cap7.1f	Select one	Lead; Support; No role

Element	Data Type	Answer Choices
Cap7.1g	Select one	Lead; Support; No role
Cap7.2	Multiselect	Access and functional needs plan or annex; Disaster surveillance forms or templates; Emergency operations plan (EOP); Emergency shelter plan or annex; Environmental health plan or annex; ESF hazards plan or annex; Evacuation plan or annex; Health and social services support plan or annex; Mass care plan or annex; Medical countermeasures (MCM) plan or annex; MOA or MOU; Pandemic influenza plan or annex; Recovery plan or annex; Shelter-in-place plan or annex; Strategic national stockpile (SNS) plan; SOG or SOP; Surveillance plan or protocol; Volunteer health and safety plan or annex; Not in plan; Other, specify
Cap7.3	Multiselect	Access and functional needs plan or annex; Disaster surveillance forms or templates; Emergency operations plan (EOP); Emergency shelter plan or annex; Environmental health plan or annex; ESF hazards plan or annex; Evacuation plan or annex; Health and social services support plan or annex; Mass care plan or annex; Medical countermeasures (MCM) plan or annex; MOA or MOU; Pandemic influenza plan or annex; Recovery plan or annex; Shelter-in-place plan or annex; Strategic national stockpile (SNS) plan; SOG or SOP; Surveillance plan or protocol; Volunteer health and safety plan or annex; Not in plan; Other, specify

# **Capability 8: Medical Countermeasure Dispensing and Administration**

Element	Data Type	Answer Choices
Cap8.1a	Multiselect	Algorithms/flowcharts; Dispensing logs/templates; Emergency operations plan (EOP)/annex; ESF-8 Plan/annex; Facility plan; IND/ EUA instructions/guides; Informed consent documentation; MCM plan/annex; MOA/MOU; Pandemic influenza plan/annex; Point of dispensing (POD) operations guide/plan/annex; Security plan/annex; Site specific POD plans or equivalent; Site surveys (POD form); SNS plan/annex; SOG or SOP; Staffing models, lists (POD form); Use agreements with facilities (POD form, POD security); Vaccine storage and handling plan/annex; Not in plan; Other, specify
Cap8.1b	Multiselect	Algorithms/flowcharts; Dispensing logs/templates; Emergency operations plan (EOP)/annex; ESF-8 Plan/annex; Facility plan; IND/ EUA instructions/guides; Informed consent documentation; MCM plan/annex; MOA/MOU; Pandemic influenza plan/annex; Point of dispensing (POD) operations guide/plan/annex; Security plan/annex; Site specific POD plans or equivalent; Site surveys (POD form); SNS plan/annex; SOG or SOP; Staffing models, lists (POD form); Use agreements with facilities (POD form, POD security); Vaccine storage and handling plan/annex; Not in plan; Other, specify
Cap8.1c	Multiselect	Algorithms/flowcharts; Dispensing logs/templates; Emergency operations plan (EOP)/annex; ESF-8 Plan/annex; Facility plan; IND/ EUA instructions/guides; Informed consent documentation; MCM plan/annex; MOA/MOU; Pandemic influenza plan/annex; Point of dispensing (POD) operations guide/plan/annex; Security plan/annex; Site specific POD plans or equivalent; Site surveys (POD form); SNS plan/annex; SOG or SOP; Staffing models, lists (POD form); Use agreements with facilities (POD form, POD security); Vaccine storage and handling plan/annex; Not in plan; Other, specify
Cap8.1d	Multiselect	Algorithms/flowcharts; Dispensing logs/templates; Emergency operations plan (EOP)/annex; ESF-8 Plan/annex; Facility plan; IND/ EUA instructions/guides; Informed consent documentation; MCM plan/annex; MOA/MOU; Pandemic influenza plan/annex; Point of dispensing (POD) operations guide/plan/annex; Security plan/annex; Site specific POD plans or equivalent; Site surveys (POD form); SNS plan/annex; SOG or SOP; Staffing models, lists (POD form); Use agreements with facilities (POD form, POD security); Vaccine storage and handling plan/annex; Not in plan; Other, specify

Element	Data Type	Answer Choices
Cap8.2	Multiselect	Algorithms/flowcharts; Dispensing logs/templates; Emergency operations plan (EOP)/annex; ESF-8 Plan/annex; Facility plan; IND/EUA instructions/guides; Informed consent documentation; MCM plan/annex; MOA/MOU; Pandemic influenza plan/annex; Point of dispensing (POD) operations guide/plan/annex; Security plan/annex; Site specific POD plans or equivalent; Site surveys (POD form); SNS plan/annex; SOG or SOP; Staffing models, lists (POD form); Use agreements with facilities (POD form, POD security); Vaccine storage and handling plan/annex; Not in plan; Other, specify
Cap8.3a	Multiselect	Algorithms/flowcharts; Dispensing logs/templates; Emergency operations plan (EOP)/annex; ESF-8 Plan/annex; Facility plan; IND/ EUA instructions/guides; Informed consent documentation; MCM plan/annex; MOA/MOU; Pandemic influenza plan/annex; Point of dispensing (POD) operations guide/plan/annex; Security plan/annex; Site specific POD plans or equivalent; Site surveys (POD form); SNS plan/annex; SOG or SOP; Staffing models, lists (POD form); Use agreements with facilities (POD form, POD security); Vaccine storage and handling plan/annex; Not in plan; Other, specify
Cap8.3b	Multiselect	Algorithms/flowcharts; Dispensing logs/templates; Emergency operations plan (EOP)/annex; ESF-8 Plan/annex; Facility plan; IND/ EUA instructions/guides; Informed consent documentation; MCM plan/annex; MOA/MOU; Pandemic influenza plan/annex; Point of dispensing (POD) operations guide/plan/annex; Security plan/annex; Site specific POD plans or equivalent; Site surveys (POD form); SNS plan/annex; SOG or SOP; Staffing models, lists (POD form); Use agreements with facilities (POD form, POD security); Vaccine storage and handling plan/annex; Not in plan; Other, specify
Cap8.3c	Multiselect	Algorithms/flowcharts; Dispensing logs/templates; Emergency operations plan (EOP)/annex; ESF-8 Plan/annex; Facility plan; IND/ EUA instructions/guides; Informed consent documentation; MCM plan/annex; MOA/MOU; Pandemic influenza plan/annex; Point of dispensing (POD) operations guide/plan/annex; Security plan/annex; Site specific POD plans or equivalent; Site surveys (POD form); SNS plan/annex; SOG or SOP; Staffing models, lists (POD form); Use agreements with facilities (POD form, POD security); Vaccine storage and handling plan/annex; Not in plan; Other, specify
Cap8.3d	Multiselect	Algorithms/flowcharts; Dispensing logs/templates; Emergency operations plan (EOP)/annex; ESF-8 Plan/annex; Facility plan; IND/EUA instructions/guides; Informed consent documentation; MCM plan/annex; MOA/MOU; Pandemic influenza plan/annex; Point of dispensing (POD) operations guide/plan/annex; Security plan/annex; Site specific POD plans or equivalent; Site surveys (POD form); SNS plan/annex; SOG or SOP; Staffing models, lists (POD form); Use agreements with facilities (POD form, POD security); Vaccine storage and handling plan/annex; Not in plan; Other, specify
Cap8.3e	Multiselect	Algorithms/flowcharts; Dispensing logs/templates; Emergency operations plan (EOP)/annex; ESF-8 Plan/annex; Facility plan; IND/EUA instructions/guides; Informed consent documentation; MCM plan/annex; MOA/MOU; Pandemic influenza plan/annex; Point of dispensing (POD) operations guide/plan/annex; Security plan/annex; Site specific POD plans or equivalent; Site surveys (POD form); SNS plan/annex; SOG or SOP; Staffing models, lists (POD form); Use agreements with facilities (POD form, POD security); Vaccine storage and handling plan/annex; Not in plan; Other, specify
Cap8.4	Multiselect	Algorithms/flowcharts; Dispensing logs/templates; Emergency operations plan (EOP)/annex; ESF-8 Plan/annex; Facility plan; IND/EUA instructions/guides; Informed consent documentation; MCM plan/annex; MOA/MOU; Pandemic influenza plan/annex; Point of dispensing (POD) operations guide/plan/annex; Security plan/annex; Site specific POD plans or equivalent; Site surveys (POD form); SNS plan/annex; SOG or SOP; Staffing models, lists (POD form); Use agreements with facilities (POD form, POD security); Vaccine storage and handling plan/annex; Not in plan; Other, specify

Element	Data Type	Answer Choices
Cap8.5a	Text	Open ended
Cap8.5b	Select one	Open; Closed
Select one	Select one	Backup; Primary; Tertiary
Cap8.5d	Text	Open ended
Cap8.5di	Text	Open ended
Cap8.5dii	Text	Open ended
Cap8.5diii	Text	Open ended
Cap8.5div	Text	Open ended
Cap8.5dv	Text	Open ended
Cap8.5e	Select one	No; Yes
Cap8.5f	Select one	No; Yes
Cap8.5g	Select one	No; Yes
Cap8.5h	Select one	None in place; Pharmacy; Private sector/business; Religious center; Academic institution; Athletic complex; Community center; Government (State/Local/Federal); Healthcare center (clinics, nursing homes, assisted living, etc.); Hospital
Cap8.5i	Number	0 to infinity
Cap8.5j	Select one	Combination of both; Drive; Walk
Cap8.5k	Select one	No; Yes
Cap8.5l	Number	0 to infinity
Cap8.5m	Number	0 to infinity
Cap8.5n	Number	0 to infinity
Cap8.5o	Number	0 to infinity

# **Capability 9: Medical Materiel Management and Distribution**

Element	Data Type	Answer Choices
Cap9.1a	Multiselect	Contracts or cross-jurisdictional or regional plans; Distribution operations manual or annex; Interagency agreements (IAAs); Intergovernmental agreements (IGAs); Facility plan or annex; MCM or SNS plan or annex; MOA or MOU; Not in plan; Other, specify
Cap9.1b	Multiselect	Contracts or cross-jurisdictional or regional plans; Distribution operations manual or annex; Interagency agreements (IAAs); Intergovernmental agreements (IGAs); Facility plan or annex; MCM or SNS plan or annex; MOA or MOU; Not in plan; Other, specify
Cap9.1c	Multiselect	Contracts or cross-jurisdictional or regional plans; Distribution operations manual or annex; Interagency agreements (IAAs); Intergovernmental agreements (IGAs); Facility plan or annex; MCM or SNS plan or annex; MOA or MOU; Not in plan; Other, specify
Cap9.1d	Multiselect	Contracts or cross-jurisdictional or regional plans; Distribution operations manual or annex; Interagency agreements (IAAs); Intergovernmental agreements (IGAs); Facility plan or annex; MCM or SNS plan or annex; MOA or MOU; Not in plan; Other, specify
Cap9.1e	Multiselect	Contracts or cross-jurisdictional or regional plans; Distribution operations manual or annex; Interagency agreements (IAAs); Intergovernmental agreements (IGAs); Facility plan or annex; MCM or SNS plan or annex; MOA or MOU; Not in plan; Other, specify
Cap9.2a	Text	Open ended
Cap9.2b	Text	Open ended
Cap9.2bi	Text	Open ended
Cap9.2bii	Text	Open ended
Cap9.2biii	Select one	Alabama; Alaska; Arizona; Arkansas; California; Colorado; Connecticut; Delaware; Florida; Georgia; Hawaii; Idaho; Illinois; Indiana; Iowa; Kansas; Kentucky; Louisiana; Maine; Maryland; Massachusetts; Michigan; Minnesota; Mississippi; Missouri; Montana; Nebraska; Nevada; New Hampshire; New Jersey; New Mexico; New York; North Carolina; North Dakota; Ohio; Oklahoma; Oregon; Pennsylvania; Rhode Island; South Carolina; South Dakota; Tennessee; Texas; Utah; Vermont; Virginia; Washington; Washington DC; West Virginia; Wisconsin; Wyoming
Cap9.2biv	Number	Zip code
Cap9.2bv	Text	Open ended
Cap9.2c	Date	DD/MM/YYYY; 12:00 am
Cap9.2d	Multiselect	Contact list of required staff; Job action sheets or equivalent; MOA or MOU with warehouse to meet staffing needs; RSS site survey; Valid registration for staff with known DEA registration; Not in plan; Other, specify
Cap9.2e	Text	Open ended
Cap9.2f	Text	Open ended

Element	Data Type	Answer Choices
Cap9.2fi	Text	Open ended
Cap9.2fii	Text	Open ended
Cap9.2fiii	Select one	Alabama; Alaska; Arizona; Arkansas; California; Colorado; Connecticut; Delaware; Florida; Georgia; Hawaii; Idaho; Illinois; Indiana; Iowa; Kansas; Kentucky; Louisiana; Maine; Maryland; Massachusetts; Michigan; Minnesota; Mississippi; Missouri; Montana; Nebraska; Nevada; New Hampshire; New Jersey; New Mexico; New York; North Carolina; North Dakota; Ohio; Oklahoma; Oregon; Pennsylvania; Rhode Island; South Carolina; South Dakota; Tennessee; Texas; Utah; Vermont; Virginia; Washington; Washington DC; West Virginia; Wisconsin; Wyoming
Cap9.2fiv	Number	Zip code
Cap9.2fv	Text	Open ended
Cap9.2g	Date	DD/MM/YYYY; 12:00 am
Cap9.2h		Contact list of required staff; Job action sheets or equivalent; MOA or MOU with warehouse to meet staffing needs; RSS site survey; Valid registration for staff with known DEA registration; Not in plan; Other, specify
Cap9.3	Multiselect	Allocation templates or equivalent; Chain of custody plans or forms; Cold chain management plans or equivalent; Distribution operations manual, plan, or annex; Emergency operations plan or annex; Evacuation plans or procedures; MCM or SNS plan or annex; Request process charts or equivalent; Request protocols; Not in plan; Other, specify
Cap9.4a	Multiselect	Allocation templates or equivalent; Chain of custody plans or forms; Cold chain management plans or equivalent; Distribution operations manual, plan, or annex; Emergency operations plan or annex; Evacuation plans or procedures; MCM or SNS plan or annex; Request process charts or equivalent; Request protocols; Security plan or procedures; Verbal or written affirmation of security plan by trusted agent; Not in plan; Other, specify
Cap9.4b	Multiselect	Allocation templates or equivalent; Chain of custody plans or forms; Cold chain management plans or equivalent; Distribution operations manual, plan, or annex; Emergency operations plan or annex; Evacuation plans or procedures; MCM or SNS plan or annex; Request process charts or equivalent; Request protocols; Security plan or procedures; Verbal or written affirmation of security plan by trusted agent; Not in plan; Other, specify
Cap9.4c	Select one	Yes; No
Cap9.4ci		Allocation templates or equivalent; Chain of custody plans or forms; Cold chain management plans or equivalent; Distribution operations manual, plan, or annex; Emergency operations plan or annex; Evacuation plans or procedures; MCM or SNS plan or annex; Request process charts or equivalent; Request protocols; Security plan or procedures; Verbal or written affirmation of security plan by trusted agent; Not in plan; Other, specify
Cap9.5a	Multiselect	Allocation templates or equivalent; Chain of custody plans or forms; Cold chain management plans or equivalent; Distribution operations manual, plan, or annex; Emergency operations plan or annex; Evacuation plans or procedures; MCM or SNS plan or annex; Request process charts or equivalent; Request protocols; Not in plan; Other, specify

Element	Data Type	Answer Choices
Cap9.5b	Multiselect	Allocation templates or equivalent; Chain of custody plans or forms; Cold chain management plans or equivalent; Distribution operations manual, plan, or annex; Emergency operations plan or annex; Evacuation plans or procedures; MCM or SNS plan or annex; Request process charts or equivalent; Request protocols; Not in plan; Other, specify
Cap9.5c	Multiselect	Allocation templates or equivalent; Chain of custody plans or forms; Cold chain management plans or equivalent; Distribution operations manual, plan, or annex; Emergency operations plan or annex; Evacuation plans or procedures; MCM or SNS plan or annex; Request process charts or equivalent; Request protocols; Not in plan; Other, specify
Cap9.6a	Multiselect	Allocation templates or equivalent; Chain of custody plans or forms; Cold chain management plans or equivalent; Distribution operations manual, plan, or annex; Emergency operations plan or annex; Evacuation plans or procedures; MCM or SNS plan or annex; Request process charts or equivalent; Request protocols; Not in plan; Other, specify
Cap9.6b	Multiselect	Allocation templates or equivalent; Chain of custody plans or forms; Cold chain management plans or equivalent; Distribution operations manual, plan, or annex; Emergency operations plan or annex; Evacuation plans or procedures; MCM or SNS plan or annex; Request process charts or equivalent; Request protocols; Not in plan; Other, specify
Cap9.6c	Multiselect	Allocation templates or equivalent; Chain of custody plans or forms; Cold chain management plans or equivalent; Distribution operations manual, plan, or annex; Emergency operations plan or annex; Evacuation plans or procedures; MCM or SNS plan or annex; Request process charts or equivalent; Request protocols; Not in plan; Other, specify
Cap9.7a	Multiselect	Allocation templates or equivalent; Chain of custody plans or forms; Cold chain management plans or equivalent; Distribution operations manual, plan, or annex; Emergency operations plan or annex; Evacuation plans or procedures; MCM or SNS plan or annex; Request process charts or equivalent; Request protocols; Not in plan; Other, specify
Cap9.7b	Multiselect	Allocation templates or equivalent; Chain of custody plans or forms; Cold chain management plans or equivalent; Distribution operations manual, plan, or annex; Emergency operations plan or annex; Evacuation plans or procedures; MCM or SNS plan or annex; Request process charts or equivalent; Request protocols; Not in plan; Other, specify

#### **Capability 10: Medical Surge**

Element	Data Type	Answer Choices
Cap10.1a	Multiselect	Access and functional needs plan or annex; Catastrophic incident plan or annex; CSC plan; Electronic database logs or other description; Emergency operations plan or annex; Facility plan; Family reunification plan or annex; Pandemic influenza plan or annex; Readiness and emergency management (REM) plans for schools, other facilities; SOG or SOP; Surge plan or annex; Not in plan; Other, specify
Cap10.1b	Select one	Lead; Support; No role
Cap10.2	Multiselect	CSC CONOPs; CSC plan; Not in plan; Other, specify

Element	Data Type	Answer Choices
Cap10.3a	Multiselect	Agreements, formal or otherwise, for sharing information with stakeholders, other partners; Communication plan or annex with information sharing partners identified; Communication support plan or annex; Contact information with medical, clinical partners (some EEI reference included); Established electronic database; Healthcare coalition (HCC) plan or annex; Incident action plans; Outcome monitoring plans or procedures; Pandemic influenza plan or annex; Situation reports for partners; Situational awareness briefings; SOG or SOP; Specific situation status reports; Templates for health care providers, community, or other partners; Not in plan; Other, specify
Cap10.3b	Multiselect	Agreements, formal or otherwise, for sharing information with stakeholders, other partners; Communication plan or annex with information sharing partners identified; Communication support plan or annex; Contact information with medical, clinical partners (some EEI reference included); Established electronic database; Healthcare coalition (HCC) plan or annex; Incident action plans; Outcome monitoring plans or procedures; Pandemic influenza plan or annex; Situation reports for partners; Situational awareness briefings; SOG or SOP; Specific situation status reports; Templates for health care providers, community, or other partners; Not in plan; Other, specify
Cap10.3c	Multiselect	Agreements, formal or otherwise, for sharing information with stakeholders, other partners; Communication plan or annex with information sharing partners identified; Communication support plan or annex; Contact information with medical, clinical partners (some EEI reference included); Established electronic database; Healthcare coalition (HCC) plan or annex; Incident action plans; Outcome monitoring plans or procedures; Pandemic influenza plan or annex; Situation reports for partners; Situational awareness briefings; SOG or SOP; Specific situation status reports; Templates for health care providers, community, or other partners; Not in plan; Other, specify
Cap10.3d	Multiselect	Agreements, formal or otherwise, for sharing information with stakeholders, other partners; Communication plan or annex with information sharing partners identified; Communication support plan or annex; Contact information with medical, clinical partners (some EEI reference included); Established electronic database; Healthcare coalition (HCC) plan or annex; Incident action plans; Outcome monitoring plans or procedures; Pandemic influenza plan or annex; Situation reports for partners; Situational awareness briefings; SOG or SOP; Specific situation status reports; Templates for health care providers, community, or other partners; Not in plan; Other, specify
Cap10.3e	Multiselect	Agreements, formal or otherwise, for sharing information with stakeholders, other partners; Communication plan or annex with information sharing partners identified; Communication support plan or annex; Contact information with medical, clinical partners (some EEI reference included); Established electronic database; Healthcare coalition (HCC) plan or annex; Incident action plans; Outcome monitoring plans or procedures; Pandemic influenza plan or annex; Situation reports for partners; Situational awareness briefings; SOG or SOP; Specific situation status reports; Templates for health care providers, community, or other partners; Not in plan; Other, specify
Cap10.3f	Multiselect	Agreements, formal or otherwise, for sharing information with stakeholders, other partners; Communication plan or annex with information sharing partners identified; Communication support plan or annex; Contact information with medical, clinical partners (some EEI reference included); Established electronic database; Healthcare coalition (HCC) plan or annex; Incident action plans; Outcome monitoring plans or procedures; Pandemic influenza plan or annex; Situation reports for partners; Situational awareness briefings; SOG or SOP; Specific situation status reports; Templates for health care providers, community, or other partners; Not in plan; Other, specify

Element	Data Type	Answer Choices
Cap10.4	Select one	Lead; Support; No role

#### **Capability 11: Nonpharmaceutical Interventions**

Element	Data Type	Answer Choices
Cap11.1a	Multiselect	Annex to EOP/primary plan; Catastrophic incident plan/annex; COOP Plan/annex; Emergency Operations Plan (EOP); ESF-8 Hazards plan/annex; Facility Plan; Laboratory Plan; Local legislative mandates/laws; Mass fatality plan/annex; MOA/MOU with roles and responsibilities identified; Responder safety and health plan; Pandemic influenza plan; Strategic National Stockpile (SNS) Plan; Standard Operating Guide (SOG); Standard Operating Procedures (SOP); Volunteer health and safety plan/annex; Not in plan; Other, specify
Cap11.1b	Multiselect	Annex to EOP/primary plan; Catastrophic incident plan/annex; COOP Plan/annex; Emergency Operations Plan (EOP); ESF-8 Hazards plan/annex; Facility Plan; Laboratory Plan; Local legislative mandates/laws; Mass fatality plan/annex; MOA/MOU with roles and responsibilities identified; Responder safety and health plan; Pandemic influenza plan; Strategic National Stockpile (SNS) Plan; Standard Operating Guide (SOG); Standard Operating Procedures (SOP); Volunteer health and safety plan/annex; Not in plan; Other, specify
Cap11.1c	Multiselect	Annex to EOP/primary plan; Catastrophic incident plan/annex; COOP Plan/annex; Emergency Operations Plan (EOP); ESF-8 Hazards plan/annex; Facility Plan; Laboratory Plan; Local legislative mandates/laws; Mass fatality plan/annex; MOA/MOU with roles and responsibilities identified; Responder safety and health plan; Pandemic influenza plan; Strategic National Stockpile (SNS) Plan; Standard Operating Guide (SOG); Standard Operating Procedures (SOP); Volunteer health and safety plan/annex; Not in plan; Other, specify
Cap11.1d	Multiselect	Annex to EOP/primary plan; Catastrophic incident plan/annex; COOP Plan/annex; Emergency Operations Plan (EOP); ESF-8 Hazards plan/annex; Facility Plan; Laboratory Plan; Local legislative mandates/laws; Mass fatality plan/annex; MOA/MOU with roles and responsibilities identified; Responder safety and health plan; Pandemic influenza plan; Strategic National Stockpile (SNS) Plan; Standard Operating Guide (SOG); Standard Operating Procedures (SOP); Volunteer health and safety plan/annex; Not in plan; Other, specify
Cap11.2	Select one	Annex to EOP/primary plan; Catastrophic incident plan/annex; COOP Plan/annex; Emergency Operations Plan (EOP); ESF-8 Hazards plan/annex; Facility Plan; Laboratory Plan; Local legislative mandates/laws; Mass fatality plan/annex; MOA/MOU with roles and responsibilities identified; Responder safety and health plan; Pandemic influenza plan; Strategic National Stockpile (SNS) Plan; Standard Operating Guide (SOG); Standard Operating Procedures (SOP); Volunteer health and safety plan/annex; Not in plan; Other, specify

Capability 12: Public Health Laboratory Testing
\*NOTE: This information is imported from external sources and should not be updated unless necessary

Element Data Type Answer Choices
----------------------------------

Cap12.1	Multiselect	Yes, bidirectional capability to receive and report; Receive only; Report only; No electronic messaging capability
Cap12.1L	Multiselect	Applicable certifications, licensures, or confidentiality protocols; Catastrophic incident plan or annex; Chain of custody plans; COOP plan or annex; Dedicated IT support personnel or contractual agreements with vendors; Emergency response plans; ESF-8 plan or annex; IATA regulatory plans or guidelines; Job descriptions or job action sheets; Laboratory plans or annexes (including state lab plans with local guidance); Laboratory protocols, system procedures or timelines; MOA,MOU, or informal agreements with lead agencies including states or sentinel labs; Pandemic influenza plan or annex; Protocols in place for packaging and shipping consistent with DOT and/or IATA; SOG or SOP; Staff training on protocols to comply with DOT or IATA; Valid Division 6.2 infectious substance shipping certification for staff responsible for packaging and shipping laboratory samples; Not in plan; Other, specify
Cap12.2a	Multiselect	Yes, No; additional training needed
Cap12.2b	Multiselect	Yes; No; Additional training
Cap12.2c	Multiselect	Yes; No; Additional training needed
Cap12.2aL	Multiselect	Applicable certifications, licensures, or confidentiality protocols; Catastrophic incident plan or annex; Chain of custody plans; COOP plan or annex; Dedicated IT support personnel or contractual agreements with vendors; Emergency response plans; ESF-8 plan or annex; IATA regulatory plans or guidelines; Job descriptions or job action sheets; Laboratory plans or annexes (including state lab plans with local guidance); Laboratory protocols, system procedures or timelines; MOA, MOU, or informal agreements with lead agencies including state or sentinel labs; Pandemic influenza plan or annex; Protocols in place for packaging and shipping consistent with DOT and/or IATA; SOG or SOP; Staff training on protocols to comply with DOT or IATA; Valid Division 6.2 infectious substance shipping certification for staff responsible for packaging and shipping laboratory samples; Not in plan; Other, specify
Cap12.2bL	Multiselect	Applicable certifications, licensures, or confidentiality protocols; Catastrophic incident plan or annex; Chain of custody plans; COOP plan or annex; Dedicated IT support personnel or contractual agreements with vendors; Emergency response plans; ESF-8 plan or annex; IATA regulatory plans or guidelines; Job descriptions or job action sheets; Laboratory plans or annexes (including state lab plans with local guidance); Laboratory protocols, system procedures or timelines; MOA, MOU, or informal agreements with lead agencies including state or sentinel labs; Pandemic influenza plan or annex; Protocols in place for packaging and shipping consistent with DOT and/or IATA; SOG or SOP; Staff training on protocols to comply with DOT or IATA; Valid Division 6.2 infectious substance shipping certification for staff responsible for packaging and shipping laboratory samples; Not in plan; Other, specify
Cap12.2cL	Multiselect	Applicable certifications, licensures, or confidentiality protocols; Catastrophic incident plan or annex; Chain of custody plans; COOP plan or annex; Dedicated IT support personnel or contractual agreements with vendors; Emergency response plans; ESF-8 plan or annex; IATA regulatory plans or guidelines; Job descriptions or job action sheets; Laboratory plans or annexes (including state lab plans with local guidance); Laboratory protocols, system procedures or timelines; MOA, MOU, or informal agreements with lead agencies including state or sentinel labs; Pandemic influenza plan or annex; Protocols in place for packaging and shipping consistent with DOT and/or IATA; SOG or SOP; Staff training on protocols to comply with DOT or IATA; Valid Division 6.2 infectious substance shipping certification for staff responsible for packaging and shipping laboratory samples; Not in plan; Other, specify
		substance snipping certification for stail responsible for packaging and snipping laboratory samples, Not in plan, Other, specify

#### **Capability 13: Public Health Surveillance and Epidemiological Investigation**

Element	Data Type	Answer Choices
Cap13.1a	Multiselect	Catastrophic incident plan or annex; Contact list of active surveillance partners who contribute data or receive reports; COOP plan; Crisis standards of care plan; Data use and release parameters or data storage plans; Disaster epidemiology plan or annex; Documents outlining legal authorities for mitigation actions; Emergency response plan or annex; ESF-8 plan or annex; MOA, MOU, or other agreements with lead agencies; Pandemic influenza plan/annex; Processes or protocols that include how data are collected; SOG or SOP to authorize joint investigations and information exchange; Surge plan or annex; Surveillance reports; Not in plan; Other, specify
Cap13.1b	Multiselect	Catastrophic incident plan or annex; Contact list of active surveillance partners who contribute data or receive reports; COOP plan; Crisis standards of care plan; Data use and release parameters or data storage plans; Disaster epidemiology plan or annex; Documents outlining legal authorities for mitigation actions; Emergency response plan or annex; ESF-8 plan or annex; MOA, MOU, or other agreements with lead agencies; Pandemic influenza plan/annex; Processes or protocols that include how data are collected; SOG or SOP to authorize joint investigations and information exchange; Surge plan or annex; Surveillance reports; Not in plan; Other, specify
Cap13.1c	Multiselect	Catastrophic incident plan or annex; Contact list of active surveillance partners who contribute data or receive reports; COOP plan; Crisis standards of care plan; Data use and release parameters or data storage plans; Disaster epidemiology plan or annex; Documents outlining legal authorities for mitigation actions; Emergency response plan or annex; ESF-8 plan or annex; MOA, MOU, or other agreements with lead agencies; Pandemic influenza plan/annex; Processes or protocols that include how data are collected; SOG or SOP to authorize joint investigations and information exchange; Surge plan or annex; Surveillance reports; Not in plan; Other, specify
Cap13.1d	Multiselect	Catastrophic incident plan or annex; Contact list of active surveillance partners who contribute data or receive reports; COOP plan; Crisis standards of care plan; Data use and release parameters or data storage plans; Disaster epidemiology plan or annex; Documents outlining legal authorities for mitigation actions; Emergency response plan or annex; ESF-8 plan or annex; MOA, MOU, or other agreements with lead agencies; Pandemic influenza plan/annex; Processes or protocols that include how data are collected; SOG or SOP to authorize joint investigations and information exchange; Surge plan or annex; Surveillance reports; Not in plan; Other, specify
Cap13.2	Multiselect	Catastrophic incident plan or annex; Contact list of active surveillance partners who contribute data or receive reports; COOP plan; Crisis standards of care plan; Data use and release parameters or data storage plans; Disaster epidemiology plan or annex; Documents outlining legal authorities for mitigation actions; Emergency response plan or annex; ESF-8 plan or annex; MOA, MOU, or other agreements with lead agencies; Pandemic influenza plan/annex; Processes or protocols that include how data are collected; SOG or SOP to authorize joint investigations and information exchange; Surge plan or annex; Surveillance reports; Not in plan; Other, specify
Cap13.3a	Multiselect	Catastrophic incident plan or annex; Contact list of active surveillance partners who contribute data or receive reports; COOP plan; Crisis standards of care plan; Data use and release parameters or data storage plans; Disaster epidemiology plan or annex; Documents outlining legal authorities for mitigation actions; Emergency response plan or annex; ESF-8 plan or annex; MOA, MOU, or other agreements with lead agencies; Pandemic influenza plan/annex; Processes or protocols that include how data are collected; SOG or SOP to authorize joint investigations and information exchange; Surge plan or annex; Surveillance reports; Not in plan; Other, specify

Cap13.3b	Multiselect	Catastrophic incident plan or annex; Contact list of active surveillance partners who contribute data or receive reports; COOP plan; Crisis standards of care plan; Data use and release parameters or data storage plans; Disaster epidemiology plan or annex; Documents outlining legal authorities for mitigation actions; Emergency response plan or annex; ESF-8 plan or annex; MOA, MOU, or other agreements with lead agencies; Pandemic influenza plan/annex; Processes or protocols that include how data are collected; SOG or SOP to authorize joint investigations and information exchange; Surge plan or annex; Surveillance reports; Not in plan; Other, specify
Cap13.4	Multiselect	AAR/IP; Catastrophic incident plan or annex; Contact list of active surveillance partners who contribute data or receive reports; Data use and release parameters or data storage plans; Crisis standards of care plan; COOP plan; Documents outlining legal authorities for mitigation actions; Disaster epidemiology plan or annex; Emergency response plan or annex; ESF-8 plan or annex; MOA, MOU, or other agreements with lead agencies; Pandemic influenza plan/annex; Processes or protocols that include how data are collected; SOG or SOP to authorize joint investigations and information exchange; Surge plan or annex; Surveillance reports; Not in plan; Other, specify
Cap13.5a	Multiselect	AARs or corrective action plans; Publications based on responses that contribute to preparedness and response science; Reports or publications that critique effectiveness of surveillance or epi response; Updated epidemiology or surveillance plan or annex; Not in plan; Other, specify
Cap13.5b	Multiselect	AARs or corrective action plans; Publications based on responses that contribute to preparedness and response science; Reports or publications that critique effectiveness of surveillance or epi response; Updated epidemiology or surveillance plan or annex; Not in plan; Other, specify

#### **Capability 14: Responder Safety and Health**

Element	Data Type	Answer Choices
Cap14.1a	Multiselect	Annex to EOP/primary plan; Catastrophic incident plan/annex; COOP Plans/annex; Emergency Operations Plan (EOP); ESF-8 Hazards Plan/Annex; Facility Plan; Laboratory Plan; Local legislative mandates or laws; Mass Fatality Plan/Annex; Memoranda of Understand/Agreement (MOU/MOA) with roles and responsibilities identified; Responder safety and health plan; Pandemic influenza plan; Strategic National Stockpile (SNS) Plan; Standard Operating Guide (SOG); Standard Operating Procedures (SOP); Volunteer health and safety plan/annex; Not in plan; Other, specify
Cap14.1b	Multiselect	Annex to EOP/primary plan; Catastrophic incident plan/annex; COOP Plans/annex; Emergency Operations Plan (EOP); ESF-8 Hazards Plan/Annex; Facility Plan; Laboratory Plan; Local legislative mandates or laws; Mass Fatality Plan/Annex; Memoranda of Understand/Agreement (MOU/MOA) with roles and responsibilities identified; Responder safety and health plan; Pandemic influenza plan; Strategic National Stockpile (SNS) Plan; Standard Operating Guide (SOG); Standard Operating Procedures (SOP); Volunteer health and safety plan/annex; Not in plan; Other, specify
Cap14.1c	Multiselect	Annex to EOP/primary plan; Catastrophic incident plan/annex; COOP Plans/annex; Emergency Operations Plan (EOP); ESF-8 Hazards Plan/Annex; Facility Plan; Laboratory Plan; Local legislative mandates or laws; Mass Fatality Plan/Annex; Memoranda of Understand/Agreement (MOU/MOA) with roles and responsibilities identified; Responder safety and health plan; Pandemic influenza plan; Strategic National Stockpile (SNS) Plan; Standard Operating Guide (SOG); Standard Operating Procedures (SOP); Volunteer health and safety plan/annex; Not in plan; Other, specify

Element	Data Type	Answer Choices
Cap14.2a	Multiselect	Annex to EOP/primary plan; Catastrophic incident plan/annex; COOP Plans/annex; Emergency Operations Plan (EOP); ESF-8 Hazards Plan/Annex; Facility Plan; Laboratory Plan; Local legislative mandates or laws; Mass Fatality Plan/Annex; Memoranda of Understand/Agreement (MOU/MOA) with roles and responsibilities identified; Responder safety and health plan; Pandemic influenza plan; Strategic National Stockpile (SNS) Plan; Standard Operating Guide (SOG); Standard Operating Procedures (SOP); Volunteer health and safety plan/annex; Not in plan; Other, specify
Cap14.2b	Multiselect	Annex to EOP/primary plan; Catastrophic incident plan/annex; COOP Plans/annex; Emergency Operations Plan (EOP); ESF-8 Hazards Plan/Annex; Facility Plan; Laboratory Plan; Local legislative mandates or laws; Mass Fatality Plan/Annex; Memoranda of Understand/Agreement (MOU/MOA) with roles and responsibilities identified; Responder safety and health plan; Pandemic influenza plan; Strategic National Stockpile (SNS) Plan; Standard Operating Guide (SOG); Standard Operating Procedures (SOP); Volunteer health and safety plan/annex; Not in plan; Other, specify
Cap14.3a	Multiselect	Annex to EOP/primary plan; Catastrophic incident plan/annex; COOP Plans/annex; Emergency Operations Plan (EOP); ESF-8 Hazards Plan/Annex; Facility Plan; Laboratory Plan; Local legislative mandates or laws; Mass Fatality Plan/Annex; Memoranda of Understand/Agreement (MOU/MOA) with roles and responsibilities identified; Responder safety and health plan; Pandemic influenza plan; Strategic National Stockpile (SNS) Plan; Standard Operating Guide (SOG); Standard Operating Procedures (SOP); Volunteer health and safety plan/annex; Not in plan; Other, specify
Cap14.3b	Multiselect	Annex to EOP/primary plan; Catastrophic incident plan/annex; COOP Plans/annex; Emergency Operations Plan (EOP); ESF-8 Hazards Plan/Annex; Facility Plan; Laboratory Plan; Local legislative mandates or laws; Mass Fatality Plan/Annex; Memoranda of Understand/Agreement (MOU/MOA) with roles and responsibilities identified; Responder safety and health plan; Pandemic influenza plan; Strategic National Stockpile (SNS) Plan; Standard Operating Guide (SOG); Standard Operating Procedures (SOP); Volunteer health and safety plan/annex; Not in plan; Other, specify
Cap14.3c	Multiselect	Annex to EOP/primary plan; Catastrophic incident plan/annex; COOP Plans/annex; Emergency Operations Plan (EOP); ESF-8 Hazards Plan/Annex; Facility Plan; Laboratory Plan; Local legislative mandates or laws; Mass Fatality Plan/Annex; Memoranda of Understand/Agreement (MOU/MOA) with roles and responsibilities identified; Responder safety and health plan; Pandemic influenza plan; Strategic National Stockpile (SNS) Plan; Standard Operating Guide (SOG); Standard Operating Procedures (SOP); Volunteer health and safety plan/annex; Not in plan; Other, specify
Cap14.4a	Multiselect	Annex to EOP/primary plan; Catastrophic incident plan/annex; COOP Plans/annex; Emergency Operations Plan (EOP); ESF-8 Hazards Plan/Annex; Facility Plan; Laboratory Plan; Local legislative mandates or laws; Mass Fatality Plan/Annex; Memoranda of Understand/Agreement (MOU/MOA) with roles and responsibilities identified; Responder safety and health plan; Pandemic influenza plan; Strategic National Stockpile (SNS) Plan; Standard Operating Guide (SOG); Standard Operating Procedures (SOP); Volunteer health and safety plan/annex; Not in plan; Other, specify
Cap14.4b	Multiselect	Annex to EOP/primary plan; Catastrophic incident plan/annex; COOP Plans/annex; Emergency Operations Plan (EOP); ESF-8 Hazards Plan/Annex; Facility Plan; Laboratory Plan; Local legislative mandates or laws; Mass Fatality Plan/Annex; Memoranda of Understand/Agreement (MOU/MOA) with roles and responsibilities identified; Responder safety and health plan; Pandemic influenza plan; Strategic National Stockpile (SNS) Plan; Standard Operating Guide (SOG); Standard Operating Procedures (SOP); Volunteer health and safety plan/annex; Not in plan; Other, specify

Element	Data Type	Answer Choices
Cap14.4c	Multiselect	Annex to EOP/primary plan; Catastrophic incident plan/annex; COOP Plans/annex; Emergency Operations Plan (EOP); ESF-8 Hazards Plan/Annex; Facility Plan; Laboratory Plan; Local legislative mandates or laws; Mass Fatality Plan/Annex; Memoranda of Understand/Agreement (MOU/MOA) with roles and responsibilities identified; Responder safety and health plan; Pandemic influenza plan; Strategic National Stockpile (SNS) Plan; Standard Operating Guide (SOG); Standard Operating Procedures (SOP); Volunteer health and safety plan/annex; Not in plan; Other, specify

# **Capability 15: Volunteer Management**

Element	Data Type	Answer Choices
Cap15.1a	Multiselect	Annex to EOP/primary plan; Catastrophic incident plan/annex; COOP Plans/annex; Emergency Operations Plan (EOP); ESF-8 Hazards Plan/Annex; Facility Plan; Laboratory Plan; Local legislative mandates or laws; Mass Fatality Plan/Annex; Memoranda of Understand/Agreement (MOU/MOA) with roles and responsibilities identified; Responder safety and health plan; Pandemic influenza plan; Strategic National Stockpile (SNS) Plan; Standard Operating Guide (SOG); Standard Operating Procedures (SOP); Volunteer health and safety plan/annex; Not in plan; Other, specify
Cap15.1b	Multiselect	Annex to EOP/primary plan; Catastrophic incident plan/annex; COOP Plans/annex; Emergency Operations Plan (EOP); ESF-8 Hazards Plan/Annex; Facility Plan; Laboratory Plan; Local legislative mandates or laws; Mass Fatality Plan/Annex; Memoranda of Understand/Agreement (MOU/MOA) with roles and responsibilities identified; Responder safety and health plan; Pandemic influenza plan; Strategic National Stockpile (SNS) Plan; Standard Operating Guide (SOG); Standard Operating Procedures (SOP); Volunteer health and safety plan/annex; Not in plan; Other, specify
Cap15.1c	Multiselect	Annex to EOP/primary plan; Catastrophic incident plan/annex; COOP Plans/annex; Emergency Operations Plan (EOP); ESF-8 Hazards Plan/Annex; Facility Plan; Laboratory Plan; Local legislative mandates or laws; Mass Fatality Plan/Annex; Memoranda of Understand/Agreement (MOU/MOA) with roles and responsibilities identified; Responder safety and health plan; Pandemic influenza plan; Strategic National Stockpile (SNS) Plan; Standard Operating Guide (SOG); Standard Operating Procedures (SOP); Volunteer health and safety plan/annex; Not in plan; Other, specify
Cap15.1d	Multiselect	Annex to EOP/primary plan; Catastrophic incident plan/annex; COOP Plans/annex; Emergency Operations Plan (EOP); ESF-8 Hazards Plan/Annex; Facility Plan; Laboratory Plan; Local legislative mandates or laws; Mass Fatality Plan/Annex; Memoranda of Understand/Agreement (MOU/MOA) with roles and responsibilities identified; Responder safety and health plan; Pandemic influenza plan; Strategic National Stockpile (SNS) Plan; Standard Operating Guide (SOG); Standard Operating Procedures (SOP); Volunteer health and safety plan/annex; Not in plan; Other, specify
Cap15.1e	Multiselect	Annex to EOP/primary plan; Catastrophic incident plan/annex; COOP Plans/annex; Emergency Operations Plan (EOP); ESF-8 Hazards Plan/Annex; Facility Plan; Laboratory Plan; Local legislative mandates or laws; Mass Fatality Plan/Annex; Memoranda of Understand/Agreement (MOU/MOA) with roles and responsibilities identified; Responder safety and health plan; Pandemic influenza plan; Strategic National Stockpile (SNS) Plan; Standard Operating Guide (SOG); Standard Operating Procedures (SOP); Volunteer health and safety plan/annex; Not in plan; Other, specify

Element	Data Type	Answer Choices
Cap15.1f	Multiselect	Annex to EOP/primary plan; Catastrophic incident plan/annex; COOP Plans/annex; Emergency Operations Plan (EOP); ESF-8 Hazards Plan/Annex; Facility Plan; Laboratory Plan; Local legislative mandates or laws; Mass Fatality Plan/Annex; Memoranda of Understand/Agreement (MOU/MOA) with roles and responsibilities identified; Responder safety and health plan; Pandemic influenza plan; Strategic National Stockpile (SNS) Plan; Standard Operating Guide (SOG); Standard Operating Procedures (SOP); Volunteer health and safety plan/annex; Not in plan; Other, specify
Cap15.1g	Multiselect	Annex to EOP/primary plan; Catastrophic incident plan/annex; COOP Plans/annex; Emergency Operations Plan (EOP); ESF-8 Hazards Plan/Annex; Facility Plan; Laboratory Plan; Local legislative mandates or laws; Mass Fatality Plan/Annex; Memoranda of Understand/Agreement (MOU/MOA) with roles and responsibilities identified; Responder safety and health plan; Pandemic influenza plan; Strategic National Stockpile (SNS) Plan; Standard Operating Guide (SOG); Standard Operating Procedures (SOP); Volunteer health and safety plan/annex; Not in plan; Other, specify
Cap15.1h	Multiselect	Annex to EOP/primary plan; Catastrophic incident plan/annex; COOP Plans/annex; Emergency Operations Plan (EOP); ESF-8 Hazards Plan/Annex; Facility Plan; Laboratory Plan; Local legislative mandates or laws; Mass Fatality Plan/Annex; Memoranda of Understand/Agreement (MOU/MOA) with roles and responsibilities identified; Responder safety and health plan; Pandemic influenza plan; Strategic National Stockpile (SNS) Plan; Standard Operating Guide (SOG); Standard Operating Procedures (SOP); Volunteer health and safety plan/annex; Not in plan; Other, specify
Cap15.1i	Multiselect	Annex to EOP/primary plan; Catastrophic incident plan/annex; COOP Plans/annex; Emergency Operations Plan (EOP); ESF-8 Hazards Plan/Annex; Facility Plan; Laboratory Plan; Local legislative mandates or laws; Mass Fatality Plan/Annex; Memoranda of Understand/Agreement (MOU/MOA) with roles and responsibilities identified; Responder safety and health plan; Pandemic influenza plan; Strategic National Stockpile (SNS) Plan; Standard Operating Guide (SOG); Standard Operating Procedures (SOP); Volunteer health and safety plan/annex; Not in plan; Other, specify
Cap15.2a	Multiselect	Amateur radio/Ham radio; Cellular phone; E-mail; ESAR-VHP; Fax; HAN; Landline dependent telephone; Satellite phone; Text; Twoway VHF/UHF 700/800/900 MHz communications; None; Other, specify
Cap15.2bi	Date	DD/MM/YYYY; 12:00 am
Cap15.2bii	Date	DD/MM/YYYY; 12:00 am
Cap15.2c	Multiselect	Amateur radio/Ham radio; Cellular phone; E-mail; ESAR-VHP; Fax; HAN; Landline dependent telephone; Satellite phone; Text; Twoway VHF/UHF 700/800/900 MHz communications; None; Other, specify
Cap15.2di	Date	DD/MM/YYYY; 12:00 am
Cap15.2dii	Date	DD/MM/YYYY; 12:00 am

#### **Section 3: Operations**

**ELEMENTS:** Operational Activity, Facility Setup Drill (FSD), Site Activation Drill (SAD), Staff Notification and Assembly Drill (SNA), Dispensing Throughput Drill (DTD), Tabletop Exercise (TTX) – Anthrax TTX, Pandemic Influenza TTX, Administrative Preparedness TTX, Incident Management COOP TTX, Laboratory COOP TTX, Pandemic Influenza: Critical Workforce Group FE (CWG), Anthrax: Dispensing FSE (DSP), Pandemic Influenza: FSE (PAN), PHEP-funded LRN-B samples testing (LAB1), PHEP-funded LRN-C samples testing using additional methods (LAB2.b), PHEP-funded LRN-C samples testing using core methods (LAB2.a), PHEP-funded LRN-C Specimen Packaging and Shipping Exercise (SPaSE / LAB2.c)

#### **Operational Activity**

Element	Data Type	Answer Choices
Ops1.a	Text	Open ended
Ops1.b	Date/Time	DD/MM/YYYY; 12:00 am
Ops1.c	Date/Time	DD/MM/YYYY; 12:00 am
Ops1.d	Multiselect	COVID-19 pandemic; Anthrax; Bioterrorism incident (excluding Anthrax); Disease outbreak; Natural disaster; National security event; Pandemic influenza or virus; Seasonal influenza; PHEP-funded LRN-B biological samples testing; PHEP-funded LRN-C chemical samples testing using core methods; PHEP-funded LRN-C labs SPaSE; PHEP 24/7 emergency contact drill (bidirectional); Other, please specify
Ops1.e	AAR Submission deadline	Auto calculated
Ops1.f	Multiselect	Capability 1 - Community Preparedness; Capability 2 - Community Recovery; Capability 3 - Emergency Operations Coordination; Capability 4 - Emergency Public Information and Warning; Capability 5 - Fatality Management; Capability 6 - Information Sharing; Capability 7 - Mass Care; Capability 8 - Medical Countermeasure Dispensing and Administration; Capability 9 - Medical Materiel Management and Distribution; Capability 10 - Medical Surge; Capability 11 - Nonpharmaceutical Interventions; Capability 12 - Public Health Laboratory Testing; Capability 13 - Public Health Surveillance and Epidemiological Investigation; Capability 14 - Responder Safety and Health; Capability 15 - Volunteer Management
Ops1.i	Select one	No; Yes
Ops2.a-u	Multiselect	Facility Setup Drill (FSD) – TFAS; Site Activation Drill (SAD); Site Activation Drill (SAD) – TFAS; Staff Notification & Assembly Drill (SNA); Staff Notification & Assembly Drill (SNA) – TFAS; Dispensing Throughput Drill (DTD); Anthrax Tabletop Exercise (TTX); Pandemic Influenza Tabletop Exercise (TTX); Administrative Preparedness Tabletop Exercise (TTX); Incident Management COOP Tabletop Exercise (TTX); Laboratory COOP Tabletop Exercise (TTX); Annual PHEP exercise (vulnerable populations) access and functional needs partners (PAR); Joint exercise with emergency management and HCC functional exercise (FE) (PAR); Pandemic Influenza: Critical Workforce Group FE (CWG); Pandemic COVID-19 Incident Response: Vaccination for Critical Workforce Groups and Populations Disproportionately Impacted (VAC); Anthrax Distribution (DST) Full Scale Exercise (FSE); Anthrax: Dispensing (DSP) Full Scale Exercise (FSE); Pandemic Influenza (PAN) Full Scale Exercise (FSE); Pandemic COVID-19 Incident Response (RSP); PHEP-funded LRN-B samples testing (LAB1); PHEP-funded LRN-C samples testing using additional methods (LAB2.b); PHEP-funded LRN-C labs SPaSE (LAB2.c); PHEP 24/7 bidirectional emergency contact drill (LAB3)

#### **Facility Setup Drill (FSD)**

Element	Data Type	Answer Choices
FSD1.a	Multiselect	Congregate sites; DVC; EOC; POD; RDS/LDS; RSS; Other, specify
FSD1.b	Text	Open ended
FSD1.c	Select one	Full; Partial; None
FSD1.d	Number	0 to infinity
FSD1.e	Date/Time	DD/MM/YYYY; 12:00 am
FSD1.f	Date/Time	DD/MM/YYYY; 12:00 am
FSD1.g	Auto calculation	0 to infinity

#### **Site Activation Drill (SAD)**

Element	Data Type	Answer Choices
SAD1.a	Multiselect	Congregate/shelter; DVC; EOC; POD; RDS/LDS; RSS; Other, specify
SAD1.b	Select one	Full; Partial; None
SAD1.c	Select one	Physical; Virtual; Hybrid
SAD1.d	Number	0 to infinity
SAD1.e	Date/Time	DD/MM/YYYY; 12:00 am
SAD1.f	Date/Time	DD/MM/YYYY; 12:00 am
SAD1.g	Number	0 to infinity
SAD1.h	Auto calculation	0 to infinity

# Staff Notification and Assembly Drill (SNA)

Element	Data Type	Answer Choices
SNA1.a	Date/Time	DD/MM/YYYY; 12:00 am
SNA1.b	Date/Time	DD/MM/YYYY; 12:00 am

Element	Data Type	Answer Choices
SNA1.c	Select one	Full; Partial; None
SNA1.d	Multiselect	Finance/Administration Section Chief; Incident Commander; Liaison Officer; Logistics Section Chief; Operations Section Chief; Planning Section Chief; Public Information Officer; Safety Officer
SNA1.e	Number	0 to infinity
SNA1.f	Select one	Call down only, no assembly; Physical; Virtual; Hybrid
SNA1.g	Date/Time	DD/MM/YYYY; 12:00 am
SNA1.h	Number	0 to infinity
SNA1.i	Number	0 to infinity
SNA1.j	Date/Time	DD/MM/YYYY; 12:00 am
SNA1.k	Date/Time	DD/MM/YYYY; 12:00 am

### Dispensing Throughput Drill (DTD)

Element	Data Type	Answer Choices
DTD1.a	Select one	Full; Partial; None
DTD1.b	Number	0 to infinity
DTD1.c	Text	Open ended
DTD1.d	Select one	POD; DVC
DTD1.e	Number	0 to infinity
DTD1.f	Select one	Closed; Open
DTD1.g	Select one	Drive-through; Walk-up
DTD1.h	Multiselect	Medical traditional dispensing; Nonmedical rapid dispensing
DTD1.i	Select one	Oral; Vaccine; Other, specify
DTD1.j	Number	0 to infinity

# Tabletop Exercise (TTX) – Anthrax TTX, Pandemic Influenza TTX, Administrative Preparedness TTX, Incident Management COOP TTX, Laboratory COOP TTX

Element	Data Type	Answer Choices
TTX1.a	Select one	Text
TTX1.b	Multiselect	Capacity to transport to dispensing sites in 12 hours; Cold-chain storage capacity; Cold-chain storage temperature monitoring; Crisis and emergency risk communications; Hospital data sharing; Inventory management; Number and location of PODs; POD staffing sufficiency in numbers & training; Primary/backup warehouse storage capacity; Public health responder prophylaxis; RDS/LDS; RSS site; Scalability of warehouse plans; Security forces designated for POD-specific plan; Trucks and drivers for sustainable 24-hour operation; Warehouse and transport security (adaptability/ scalability); Other, specify
TTX1.c	Multiselect	Antimicrobials; Antivirals; Collaboration with clinical labs; Communications of personal protection; Contact tracing; Crisis emergency risk communication; Critical workforce training; Critical workforce vaccination; Detection of novel Influenza A; Epidemiologic investigations; Epidemiology information sharing; Hospital data sharing; Immunization Information Systems (IIS); Isolation; Laboratory specimen transport; Laboratory surge; Movement restrictions; Pandemic vaccine; PPE; Quarantine; School closures; SME roles and responsibility; Social distancing; Tracking for regulatory requirements; Ventilators; Other, specify
TTX1.d	Select one	Acceleration; Deceleration; Initiation; Investigation; Preparation; Recognition
TTX1.e	Multiselect	Administrative systems; Budget management; Contracts (cycle time to secure); Financial reporting; Grants allocation; Hiring surge (staffing or reassignment considerations); Procurement time; Receiving emergency funds (e.g., SHO or governor's emergency declaration or order); Regulations; Other, specify
TTX1.f	Multiselect	Alternate/virtual worksites; Essential Services - EOC; Essential Services - LRN-B; Essential Services - LRN-C; Human capital management; Scalable workforce (expansion/reduction); Other, specify

#### Pandemic Influenza: Critical Workforce Group FE (CWG)

Element	Data Type	Answer Choices
Cwg1.a	Select one	Pandemic Influenza; Seasonal Influenza; Novel coronavirus; Other, specify
Cwg1.b	Select one	Vaccinated; Stimulated; Hybrid
Cwg1.c	Multiselect	Homeland and national security; Healthcare and community support services; Other critical infrastructure; General Populations
Cwg1.ci	Multiselect	Deployed & mission essential personnel; Essential military support & sustainment personnel; Intelligence services; National Guard personnel; Other domestic national security personnel; Other active duty military & essential support Public health personnel
Cwg1.cii	Multiselect	Community support & emergency management; Health care providers in long-term care facilities; Inpatient health care providers; Mortuary services personnel; Other health care personnel; Outpatient & home health providers; Pharmacists & pharmacy technicians; Public health personnel

Element	Data Type	Answer Choices
Cwg1.ciii	Multiselect	Banking & finance, chemical, food & agriculture, pharmaceutical, postal & shipping, & transportation sector personnel (critical infrastructure with greater redundancy); Communications/information technology (IT), electricity, nuclear, oil & gas, water sector personnel, & financial clearing & settlement personnel; Critical government personnel - operational & regulatory functions; Emergency services & public safety sector personnel (EMS, law enforcement, & fire services); Manufacturers of pandemic vaccine & antivirals; Other critical government personnel
Cwg1.civ	Multiselect	Adults >65 years old; Adults 19-64 years old with high risk condition; Children 3-18 years old with high risk condition; Children 3-18 years old without high risk; Healthy adults 19-64 years old; Household contacts of infants <6 months old; Infants & toddlers 6-35 months old; Pregnant women
Cwg1.d	Multiselect	Biological SME; Chemical SME; Environmental hazards SME (Environmental science); Epidemiologist; Immunization coordinator SME; Inventory management lead; Laboratorian; MCM coordinator; Medical SME; Mental Health SME; Natural disaster SME; Radiological SME; RSS coordinator; Security lead; Transportation strategy lead; Warehouse logistics and operations lead; None in place; Other, specify
Cwg1.e	Select one	Exercise/incident event participant; Planning partner; Planning partner and event participant
Cwg1.f	Select one	Directly from public health agency responsible for exercise; Internal notification from liaison within affiliated workforce group
Cwg1.g	Multiselect	Amateur radio/Ham radio; Cellular phone; Email; ESAR-VHP; Fax; HAN; Landline dependent telephone; None; Satellite phone; Text; Two-way VHF/UHF 700/800/900 MHz communications
Cwg1.h	Multiselect	Automated/Rapid notification system; Hybrid (Automated + manual); Manual
Cwg2.a	Text	Open ended
Cwg2.b	Date/Time	DD/MM/YYYY; 12:00 am
Cwg2.c	Date/Time	DD/MM/YYYY; 12:00 am
Cwg2.d	Text	Open ended
Cwg2.e	Multiselect	Vaccine shipment; vaccine transport (if it was not possible to ship vaccines directly to the facility/clinic site); Vaccine storage and handling (upon arrival at facility/clinic); Clinic preparation and supplies; Vaccine storage and handling (at facility/clinic); Vaccine preparation; Vaccine administration; vaccine documentation; Post-clinic actions; Post-clinic documentation; No stops incurred
Cwg3.a	Number	0 to infinity
Cwg3.b	Number	0 to infinity
Cwg3.c	Number	0 to infinity
Cwg3.d	Number	0 to infinity

Element	Data Type	Answer Choices
Cwg3.e	Number	0 to infinity
Cwg3.f	Number	0 to infinity
Cwg3.g	Multiselect	Delayed batched entry via flat file transfer; Delayed entry (after POD/DVC closed) of individual doses; Direct connection between IIS and electronic medical record system; Manual entry; Real time entry of individual doses
Cwg3.h	Multiselect	Communication with other healthcare providers; Reviewed IIS; Reviewed paper records; Reviewed patient's personal documentation
Cwg3.i	Multiselect	Controlled entrance to DVC (access only granted to CWG); Reviewed IIS; Reviewed paper records (documentation provided from CWG liaison; Reviewed patient's personal credentials

#### Pandemic COVID-19 FE: Vaccination for Critical Workforce Groups and Disproportionately Impacted Populations (VAC)

Element	Data Type	Answer Choices
VAC1	Multiselect	GENERAL POPULATION; Adults >65 years old; Adults 19-64 years old with high risk condition; Children 3-18 years old with high risk condition; Children 3-18 years old without high risk condition; Congregate care settings; Healthy adults 19-64 years old; Household contacts of infants <6 months old; Infants and toddlers 6-35 months old; Pregnant women;
		HEALTHCARE AND COMMUNITY SUPPORT SERVICE; Community support and emergency management; Health care providers in long-term care facilities; Inpatient health care providers; Mortuary services personnel; Outpatient and home health providers; Pharmacists and pharmacy technicians;
		HOMELAND AND NATIONAL SECURITY; Deployed and mission critical/essential personnel; Essential military support and sustainment personnel; Intelligence services personnel; National Guard personnel; Public health personnel (essential public health department staff, USPHS);
		OTHER CRITICAL INFRASTRUCTURE; Banking/finance/financial clearing and settlement personnel; Communications/information technology (IT) personnel; Chemical/hazardous materials personnel; Critical government personnel (operational & regulatory functions); Critical manufacturing/sector personnel (critical infrastructure with greater redundancy); Electricity, nuclear, oil, gas, water sector personnel; Emergency services and public safety sector personnel (EMS, law enforcement, & fire services); Food and agriculture personnel; Manufacturers of pandemic vaccine and antivirals; Pharmaceutical personnel; Postal and shipping personnel; Transportation personnel; Other, specify
VAC2.a	Select one	Lead role; Support role; No role
VAC2.b	Select one	Lead role; Support role; No role
VAC2.c	Select one	Lead role; Support role; No role
VAC2.d	Select one	Lead role; Support role; No role

Element	Data Type	Answer Choices
VAC3.a	Select one	Lead role; Support role; No role
VAC3.b	Select one	Lead role; Support role; No role
VAC3.c	Select one	Lead role; Support role; No role
VAC3.d	Select one	Lead role; Support role; No role
VAC3.e	Select one	Lead role; Support role; No role
VAC4.a	Select one	Lead role; Support role; No role
VAC4.b	Select one	Lead role; Support role; No role
VAC4.c	Select one	Lead role; Support role; No role
VAC4.d	Select one	Lead role; Support role; No role
VAC4.e	Select one	Lead role; Support role; No role
VAC4.f	Select one	Lead role; Support role; No role
VAC4.g	Select one	Lead role; Support role; No role
VAC4.h	Select one	Lead role; Support role; No role
VAC4.i	Select one	Lead role; Support role; No role
VAC4.j	Select one	Lead role; Support role; No role
VAC4.k	Select one	Lead role; Support role; No role
VAC4.I	Multiselect	Capability 1: Community Preparedness; Capability 2: Community Recovery; Capability 3: Emergency Operations Coordination; Capability 4: Emergency Public Information and Warning; Capability 5: Fatality Management; Capability 6: Information Sharing; Capability 7: Mass Care; Capability 8: Medical Countermeasure Dispensing and Administration; Capability 9: Medical Materiel Management and Distribution; Capability 10: Medical Surge; Capability 11: Nonpharmaceutical Interventions; Capability 12: Public Health Laboratory Testing; Capability 13: Public Health Surveillance and Epidemiological Investigation; Capability 14: Responder Safety and Health; Capability 15: Volunteer Management
VAC4.m	Select one	Lead role; Support role; No role
VAC5.a	Select one	Lead role; Support role; No role
VAC5.b	Select one	Lead role; Support role; No role

Element	Data Type	Answer Choices
VAC5.c	Select one	Lead role; Support role; No role
VAC5.d	Select one	Lead role; Support role; No role
VAC5.e	Multiselect	Community health centers; Colleges/Universities; Correctional facilities; Emergency management agencies; Federally qualified health centers (FQHCs); Immunization coalitions; Health care coalitions; Health systems and hospitals; Homeless shelters; Local health departments; Long-term care facilities (LTCFs); Mobile vaccination settings; Occupational health settings; Pharmacies (commercial partners); Private physician offices; Rural health clinics (RHCs); Other, specify
VAC6.a	Select one	Performed without challenges; Performed adequately (with some challenges); Performed with major challenges; Unable to Perform; Not Applicable
VAC6.b	Select one	Performed without challenges; Performed adequately (with some challenges); Performed with major challenges; Unable to Perform; Not Applicable
VAC6.c	Select one	Performed without challenges; Performed adequately (with some challenges); Performed with major challenges; Unable to Perform; Not Applicable
VAC6.d	Select one	Performed without challenges; Performed adequately (with some challenges); Performed with major challenges; Unable to Perform; Not Applicable
VAC6.e	Select one	Performed without challenges; Performed adequately (with some challenges); Performed with major challenges; Unable to Perform; Not Applicable
VAC6.f	Select one	Performed without challenges; Performed adequately (with some challenges); Performed with major challenges; Unable to Perform; Not Applicable
VAC6.g	Select one	Performed without challenges; Performed adequately (with some challenges); Performed with major challenges; Unable to Perform; Not Applicable
VAC6.h	Select one	Performed without challenges; Performed adequately (with some challenges); Performed with major challenges; Unable to Perform; Not Applicable
VAC6.i	Select one	Performed without challenges; Performed adequately (with some challenges); Performed with major challenges; Unable to Perform; Not Applicable
VAC6.j	Select one	Performed without challenges; Performed adequately (with some challenges); Performed with major challenges; Unable to Perform; Not Applicable
VAC6.k	Select one	Performed without challenges; Performed adequately (with some challenges); Performed with major challenges; Unable to Perform; Not Applicable
VAC6.I	Text	Open ended

Element	Data Type	Answer Choices
VAC6.m	Text	Open ended
VAC6.n	Text	Open ended

#### **Anthrax Distribution Full-scale Exercise (FSE) (DST)**

Element	Data Type	Answer Choices
DST1.a	Date/Time	DD/MM/YYYY; 12:00 am
DST1.b	Date/Time	DD/MM/YYYY; 12:00 am
DST1.bi	Time	12:00 am
DST1.c	Select one	No; Yes
DST1.ci	Multiselect	DEA registrant; Distribution lead; Logistics lead; RSS lead; Security coordinator
DST1.cii	Multiselect	DEA registrant; Distribution lead; Logistics lead; RSS lead; Security coordinator
DST1.d	Number	0 to infinity
DST1.e	Number	0 to infinity
DST1.ei	Text	Open ended
DST1.f	Select one	No; Yes
DST1.fi	Text	Open ended
DST1.g	Select one	No; Yes
DST1.gi	Text	Open ended
DST1.h	Multiselect	Crossing governmental sovereignty (such as tribal, if applicable); Crossing jurisdictional (possibly defined by state, e.g., interstate/county lines); MCM arriving at RSS; MCM transported from RDS/LDS to POD; MCM transported from RSS to RDS/LDS/POD; None
DST1.i	Date/Time	DD/MM/YYYY; 12:00 am
DST1.ii	Date/Time	DD/MM/YYYY; 12:00 am
DST1.iii	Number	0 to infinity
DST1.j	Date/Time	DD/MM/YYYY; 12:00 am

Element	Data Type	Answer Choices
DST1.k	Date/Time	DD/MM/YYYY; 12:00 am
DST1.ki	Date/Time	DD/MM/YYYY; 12:00 am
DST1.l	Date/Time	DD/MM/YYYY; 12:00 am
DST1.m	Date/Time	DD/MM/YYYY; 12:00 am
DST1.mi	Number	0 to infinity

#### **Anthrax: Dispensing FSE (DSP)**

Element	Data Type	Answer Choices
DSP1.a	Select one	No; Yes
DSP1.b	Select one	No; Yes
DSP1.c	Multiselect	Biological SME; Chemical SME; Environmental Hazards SME (Environmental science); Epidemiologist; Immunization coordinator SME; Inventory management lead; Laboratorian; MCM Coordinator; Medical SME; Mental Health SME; Natural disaster SME; Radiological SME; RSS coordinator; Security lead; Transportation strategy lead; Warehouse logistics and operations lead; None; Other, specify
DSP2.a	Text	Open ended
DSP2.b	Text	No; Yes
DSP2.bi	Number	0 to infinity
DSP2.c	Text	Open ended
DSP2.d	Select one	No; Yes
DSP2.di	Number	0 to infinity

#### Pandemic Influenza: FSE (PAN)

Element	Data Type	Answer Choices
PAN1.a	Multiselect	AAR; Call log used during the exercise or response; Communication materials used during exercise or response; Corrective actions resulting from the exercise or response; Drill summary sheet; Environmental issues addressed during the exercise or response; HAN or equivalent communication used during the exercise or response; Incident action plan (IAP) used during the exercise or response; Incident Command System (ICS) form used during the exercise or response; JIC documents and support used during the exercise or response (e.g., PIO materials, media); Laboratory protocols used during the exercise or response; Mental/behavioral health addressed during the exercise or response; Messages used during the exercise or response; Mortality considerations addressed during the exercise or response (e.g., ME/C, EDRS, human storage); Mutual aid provided during exercise or response (e.g., MCM to health care facilities); NPI protocols or toolkits used during the exercise or response; Pandemic or COOP protocols used during the exercise or response; Partner participation during the exercise or response (e.g., evidence documents partner coordination or communications); Situation report(s) that support exercise or response objectives; Surge support used during the exercise or response (e.g., for additional health care services, resources, staffing); Surveillance or epidemiological investigations documents from the exercise or response; Volunteer or response (e.g., AFN toolkit, transportation services); Other, specify
PAN1.b	Multiselect	AAR; Call log used during the exercise or response; Communication materials used during exercise or response; Corrective actions resulting from the exercise or response; Drill summary sheet; Environmental issues addressed during the exercise or response; HAN or equivalent communication used during the exercise or response; Incident action plan (IAP) used during the exercise or response; Incident Command System (ICS) form used during the exercise or response; JIC documents and support used during the exercise or response (e.g., PIO materials, media); Laboratory protocols used during the exercise or response; Mental/behavioral health addressed during the exercise or response; Messages used during the exercise or response; Mortality considerations addressed during the exercise or response (e.g., ME/C, EDRS, human storage); Mutual aid provided during exercise or response (e.g., MCM to health care facilities); NPI protocols or toolkits used during the exercise or response; Pandemic or COOP protocols used during the exercise or response; Partner participation during the exercise or response (e.g., evidence documents partner coordination or communications); Situation report(s) that support exercise or response objectives; Surge support used during the exercise or response (e.g., for additional health care services, resources, staffing); Surveillance or epidemiological investigations documents from the exercise or response; Volunteer or responder protocols used during the exercise or response; Whole community/AFN addressed during the exercise or response (e.g., AFN toolkit, transportation services); Other, specify

Element	Data Type	Answer Choices
PAN1.c	Multiselect	AAR; Call log used during the exercise or response; Communication materials used during exercise or response; Corrective actions resulting from the exercise or response; Drill summary sheet; Environmental issues addressed during the exercise or response; HAN or equivalent communication used during the exercise or response; Incident action plan (IAP) used during the exercise or response; Incident Command System (ICS) form used during the exercise or response; JIC documents and support used during the exercise or response (e.g., PIO materials, media); Laboratory protocols used during the exercise or response; Mental/behavioral health addressed during the exercise or response; Messages used during the exercise or response; Mortality considerations addressed during the exercise or response (e.g., ME/C, EDRS, human storage); Mutual aid provided during exercise or response (e.g., MCM to health care facilities); NPI protocols or toolkits used during the exercise or response; Partner participation during the exercise or response (e.g., evidence documents partner coordination or communications); Situation report(s) that support exercise or response objectives; Surge support used during the exercise or response (e.g., for additional health care services, resources, staffing); Surveillance or epidemiological investigations documents from the exercise or response; Volunteer or response (e.g., AFN toolkit, transportation services); Other, specify
PAN1.di	Multiselect	AAR; Call log used during the exercise or response; Communication materials used during exercise or response; Corrective actions resulting from the exercise or response; Drill summary sheet; Environmental issues addressed during the exercise or response; HAN or equivalent communication used during the exercise or response; Incident action plan (IAP) used during the exercise or response; Incident Command System (ICS) form used during the exercise or response; JIC documents and support used during the exercise or response (e.g., PIO materials, media); Laboratory protocols used during the exercise or response; Mental/behavioral health addressed during the exercise or response; Messages used during the exercise or response; Mortality considerations addressed during the exercise or response (e.g., ME/C, EDRS, human storage); Mutual aid provided during exercise or response (e.g., MCM to health care facilities); NPI protocols or toolkits used during the exercise or response; Pandemic or COOP protocols used during the exercise or response; Partner participation during the exercise or response (e.g., evidence documents partner coordination or communications); Situation report(s) that support exercise or response objectives; Surge support used during the exercise or response (e.g., for additional health care services, resources, staffing); Surveillance or epidemiological investigations documents from the exercise or response; Volunteer or response (e.g., AFN toolkit, transportation services); Other, specify
PAN1.dii	Multiselect	AAR; Call log used during the exercise or response; Communication materials used during exercise or response; Corrective actions resulting from the exercise or response; Drill summary sheet; Environmental issues addressed during the exercise or response; HAN or equivalent communication used during the exercise or response; Incident action plan (IAP) used during the exercise or response; Incident Command System (ICS) form used during the exercise or response; JIC documents and support used during the exercise or response (e.g., PIO materials, media); Laboratory protocols used during the exercise or response; Mental/behavioral health addressed during the exercise or response; Messages used during the exercise or response; Mortality considerations addressed during the exercise or response (e.g., ME/C, EDRS, human storage); Mutual aid provided during exercise or response (e.g., MCM to health care facilities); NPI protocols or toolkits used during the exercise or response; Pandemic or COOP protocols used during the exercise or response; Partner participation during the exercise or response (e.g., evidence documents partner coordination or communications); Situation report(s) that support exercise or response objectives; Surge support used during the exercise or response (e.g., for additional health care services, resources, staffing); Surveillance or epidemiological investigations documents from the exercise or response; Volunteer or response (e.g., AFN toolkit, transportation services); Other, specify

Element	Data Type	Answer Choices
PAN1.e	Multiselect	AAR; Call log used during the exercise or response; Communication materials used during exercise or response; Corrective actions resulting from the exercise or response; Drill summary sheet; Environmental issues addressed during the exercise or response; HAN or equivalent communication used during the exercise or response; Incident action plan (IAP) used during the exercise or response; Incident Command System (ICS) form used during the exercise or response; JIC documents and support used during the exercise or response (e.g., PIO materials, media); Laboratory protocols used during the exercise or response; Mental/behavioral health addressed during the exercise or response; Messages used during the exercise or response; Mortality considerations addressed during the exercise or response (e.g., ME/C, EDRS, human storage); Mutual aid provided during exercise or response (e.g., MCM to health care facilities); NPI protocols or toolkits used during the exercise or response; Pandemic or COOP protocols used during the exercise or response; Partner participation during the exercise or response (e.g., evidence documents partner coordination or communications); Situation report(s) that support exercise or response objectives; Surge support used during the exercise or response (e.g., for additional health care services, resources, staffing); Surveillance or epidemiological investigations documents from the exercise or response; Volunteer or response (e.g., AFN toolkit, transportation services); Other, specify
PAN1.fi	Multiselect	AAR; Call log used during the exercise or response; Communication materials used during exercise or response; Corrective actions resulting from the exercise or response; Drill summary sheet; Environmental issues addressed during the exercise or response; HAN or equivalent communication used during the exercise or response; Incident action plan (IAP) used during the exercise or response; Incident Command System (ICS) form used during the exercise or response; JIC documents and support used during the exercise or response (e.g., PIO materials, media); Laboratory protocols used during the exercise or response; Mental/behavioral health addressed during the exercise or response; Messages used during the exercise or response; Mortality considerations addressed during the exercise or response (e.g., ME/C, EDRS, human storage); Mutual aid provided during exercise or response (e.g., MCM to health care facilities); NPI protocols or toolkits used during the exercise or response; Pandemic or COOP protocols used during the exercise or response; Partner participation during the exercise or response (e.g., evidence documents partner coordination or communications); Situation report(s) that support exercise or response objectives; Surge support used during the exercise or response (e.g., for additional health care services, resources, staffing); Surveillance or epidemiological investigations documents from the exercise or response; Volunteer or responder protocols used during the exercise or response; Whole community/AFN addressed during the exercise or response (e.g., AFN toolkit, transportation services); Other, specify
PAN1.fii	Multiselect	AAR; Call log used during the exercise or response; Communication materials used during exercise or response; Corrective actions resulting from the exercise or response; Drill summary sheet; Environmental issues addressed during the exercise or response; HAN or equivalent communication used during the exercise or response; Incident action plan (IAP) used during the exercise or response; Incident Command System (ICS) form used during the exercise or response; JIC documents and support used during the exercise or response (e.g., PIO materials, media); Laboratory protocols used during the exercise or response; Mental/behavioral health addressed during the exercise or response; Messages used during the exercise or response; Mortality considerations addressed during the exercise or response (e.g., ME/C, EDRS, human storage); Mutual aid provided during exercise or response (e.g., MCM to health care facilities); NPI protocols or toolkits used during the exercise or response; Pandemic or COOP protocols used during the exercise or response; Pandemic or COOP protocols used during the exercise or response; Pandemic or COOP protocols used during the exercise or response; Surge support used during the exercise or response (e.g., for additional health care services, resources, staffing); Surveillance or epidemiological investigations documents from the exercise or response; Volunteer or response (e.g., AFN toolkit, transportation services); Other, specify

#### **PHEP-funded RSP Community Resilience**

Element	Data Type	Answer Choices
RSP1.a	Multiselect	Performed without challenges; Performed adequately (with some challenges); Performed with major challenges; Unable to perform; Not applicable
RSP1.b	Multiselect	Performed without challenges; Performed adequately (with some challenges); Performed with major challenges; Unable to perform; Not applicable
RSP1.c	Multiselect	Performed without challenges; Performed adequately (with some challenges); Performed with major challenges; Unable to perform; Not applicable
RSP1.d	Multiselect	Performed without challenges; Performed adequately (with some challenges); Performed with major challenges; Unable to perform; Not applicable
RSP1.e	Text	Open ended
RSP1.f	Text	Open ended
RSP1.g	Text	Open ended
RSP2.a	Multiselect	Performed without challenges; Performed adequately (with some challenges); Performed with major challenges; Unable to perform; Not applicable
RSP2.b	Multiselect	Performed without challenges; Performed adequately (with some challenges); Performed with major challenges; Unable to perform; Not applicable
RSP2.c	Multiselect	Performed without challenges; Performed adequately (with some challenges); Performed with major challenges; Unable to perform; Not applicable
RSP2.d	Multiselect	Performed without challenges; Performed adequately (with some challenges); Performed with major challenges; Unable to perform; Not applicable
RSP2.e	Multiselect	Performed without challenges; Performed adequately (with some challenges); Performed with major challenges; Unable to perform; Not applicable
RSP2.f	Text	Open ended
RSP2.g	Text	Open ended
RSP2.h	Text	Open ended
RSP3.a	Multiselect	Performed without challenges; Performed adequately (with some challenges); Performed with major challenges; Unable to perform; Not applicable

Element	Data Type	Answer Choices
RSP3.b	Multiselect	Performed without challenges; Performed adequately (with some challenges); Performed with major challenges; Unable to perform; Not applicable
RSP3.c	Multiselect	Performed without challenges; Performed adequately (with some challenges); Performed with major challenges; Unable to perform; Not applicable
RSP3.d	Multiselect	Performed without challenges; Performed adequately (with some challenges); Performed with major challenges; Unable to perform; Not applicable
RSP3.e	Text	Open ended
RSP3.f	Text	Open ended
RSP3.g	Text	Open ended
RSP4.a	Multiselect	Performed without challenges; Performed adequately (with some challenges); Performed with major challenges; Unable to perform; Not applicable
RSP4.b	Multiselect	Performed without challenges; Performed adequately (with some challenges); Performed with major challenges; Unable to perform; Not applicable
RSP4.c	Multiselect	Performed without challenges; Performed adequately (with some challenges); Performed with major challenges; Unable to perform; Not applicable
RSP4.d	Multiselect	Performed without challenges; Performed adequately (with some challenges); Performed with major challenges; Unable to perform; Not applicable
RSP4.e	Multiselect	Performed without challenges; Performed adequately (with some challenges); Performed with major challenges; Unable to perform; Not applicable
RSP4.f	Multiselect	Performed without challenges; Performed adequately (with some challenges); Performed with major challenges; Unable to perform; Not applicable
RSP4.g	Multiselect	Performed without challenges; Performed adequately (with some challenges); Performed with major challenges; Unable to perform; Not applicable
RSP4.h	Multiselect	Performed without challenges; Performed adequately (with some challenges); Performed with major challenges; Unable to perform; Not applicable
RSP4.i	Multiselect	Performed without challenges; Performed adequately (with some challenges); Performed with major challenges; Unable to perform; Not applicable
RSP4.j	Multiselect	Performed without challenges; Performed adequately (with some challenges); Performed with major challenges; Unable to perform; Not applicable

Element	Data Type	Answer Choices
RSP4.k	Multiselect	Performed without challenges; Performed adequately (with some challenges); Performed with major challenges; Unable to perform; Not applicable
RSP4.l	Multiselect	Performed without challenges; Performed adequately (with some challenges); Performed with major challenges; Unable to perform; Not applicable
RSP4.m	Multiselect	Performed without challenges; Performed adequately (with some challenges); Performed with major challenges; Unable to perform; Not applicable
RSP4.n	Multiselect	Performed without challenges; Performed adequately (with some challenges); Performed with major challenges; Unable to perform; Not applicable
RSP4.o	Text	Open ended
RSP4.p	Text	Open ended
RSP4.q	Text	Open ended
RSP5.a	Multiselect	Performed without challenges; Performed adequately (with some challenges); Performed with major challenges; Unable to perform; Not applicable
RSP5.b	Multiselect	Performed without challenges; Performed adequately (with some challenges); Performed with major challenges; Unable to perform; Not applicable
RSP5.c	Multiselect	Performed without challenges; Performed adequately (with some challenges); Performed with major challenges; Unable to perform; Not applicable
RSP5.d	Multiselect	Performed without challenges; Performed adequately (with some challenges); Performed with major challenges; Unable to perform; Not applicable
RSP5.e	Multiselect	Performed without challenges; Performed adequately (with some challenges); Performed with major challenges; Unable to perform; Not applicable
RSP5.f	Multiselect	Performed without challenges; Performed adequately (with some challenges); Performed with major challenges; Unable to perform; Not applicable
RSP5.g	Multiselect	Performed without challenges; Performed adequately (with some challenges); Performed with major challenges; Unable to perform; Not applicable
RSP5.h	Multiselect	Performed without challenges; Performed adequately (with some challenges); Performed with major challenges; Unable to perform; Not applicable
RSP5.i	Multiselect	Performed without challenges; Performed adequately (with some challenges); Performed with major challenges; Unable to perform; Not applicable

Element	Data Type	Answer Choices
RSP5.j	Multiselect	Performed without challenges; Performed adequately (with some challenges); Performed with major challenges; Unable to perform; Not applicable
RSP5.k	Multiselect	Performed without challenges; Performed adequately (with some challenges); Performed with major challenges; Unable to perform; Not applicable
RSP5.I	Multiselect	Performed without challenges; Performed adequately (with some challenges); Performed with major challenges; Unable to perform; Not applicable
RSP5.m	Multiselect	Performed without challenges; Performed adequately (with some challenges); Performed with major challenges; Unable to perform; Not applicable
RSP5.n	Text	Open ended
RSP5.o	Text	Open ended
RSP5.p	Text	Open ended
RSP6.a	Multiselect	Performed without challenges; Performed adequately (with some challenges); Performed with major challenges; Unable to perform; Not applicable
RSP6.b	Multiselect	Performed without challenges; Performed adequately (with some challenges); Performed with major challenges; Unable to perform; Not applicable
RSP6.c	Multiselect	Performed without challenges; Performed adequately (with some challenges); Performed with major challenges; Unable to perform; Not applicable
RSP6.d	Multiselect	Performed without challenges; Performed adequately (with some challenges); Performed with major challenges; Unable to perform; Not applicable
RSP6.e	Multiselect	Performed without challenges; Performed adequately (with some challenges); Performed with major challenges; Unable to perform; Not applicable
RSP6.f	Multiselect	Performed without challenges; Performed adequately (with some challenges); Performed with major challenges; Unable to perform; Not applicable
RSP6.g	Text	Open ended
RSP6.h	Text	Open ended
RSP6.i	Text	Open ended

#### PHEP-funded LRN-B samples testing (LAB1)

Element	Data Type	Answer Choices
LAB1.a	Number	0 to infinity
LAB1.b	Number	0 to infinity
LAB1.bi	Number	0 to infinity
LAB1.c	Number	0 to infinity
LAB1.d	Number	0 to infinity
LAB1.e	Number	0 to infinity
LAB1.f	Number	0 to infinity
LAB1.fi	Select one	No; Yes
LAB1.fii	Text	Open ended
LAB1.g	Multiselect	Communication; Equipment; Funding; Participation; Policies/procedures; Resource limitations; Staffing; Time constraints; Training; None; Other, please specify
LAB1.gi	Text	Open ended
LAB.gii	Text	Open ended

#### PHEP-funded LRN-C samples testing using additional methods (LAB2.b)

Element	Data Type	Answer Choices
LAB2.bi	Number	0 to infinity
LAB2.bii	Number	0 to infinity
LAB2.biii	Number	0 to infinity
LAB2.biv	Number	0 to infinity
LAB2.bv	Number	0 to infinity
LAB2.bvi	Number	0 to infinity

Element	Data Type	Answer Choices
LAB2.bvii	Multiselect	Communication; Equipment; Funding; Participation; Policies/procedures; Resource limitations; Staffing; Time constraints; Training; None; Other, please specify
LAB2.bviii	Text	Open ended
LAB2.bix	Text	Open ended

#### PHEP-funded LRN-C samples testing using core methods (LAB2.a)

Element	Data Type	Answer Choices
LAB2.ai	Number	0 to infinity
LAB2.aii	Number	0 to infinity
LAB2.aiii	Number	0 to infinity
LAB2.aiv	Number	0 to infinity
LAB2.av	Number	0 to infinity
LAB2.avi	Number	0 to infinity
LAB2.avii	Multiselect	Communication; Equipment; Funding; Participation; Policies/procedures; Resource limitations; Staffing Time constraints; Training; None; Other, specify
LAB2.aviii	Text	Open ended
LAB2.aix	Text	Open ended

#### PHEP-funded LRN-C Specimen Packaging and Shipping Exercise (SPaSE / LAB2.c)

Element	Data Type	Answer Choices
LAB2.ci	Text	Open ended
LAB2.cii	Select one	City
LAB2.ciii	Select one	State
LAB2.civ	Text	Open ended
LAB2.cv	Select one	City

Element	Data Type	Answer Choices
LAB2cvi	Select one	State
LAB2.cvii	Text	Open ended
LAB2.cviii	Text	Open ended
LAB2.cix	Text	Open ended
LAB2.cx	Text	Open ended
LAB2.cxi	Text	Open ended
LAB2.cxii	Text	Open ended
LAB2.cxiii	Text	Open ended
LAB2.cxiv	Text	Open Ended
LAB2.cxv	Text	Open ended
LAB2.cxvi	Multiselect	Communication; Equipment; Funding; Participation; Policies/procedures; Resource limitations; Staffing Time constraints; Training; Other, specify
LAB2.cxvii	Text	Open ended
LAB2.cxviii	Text	Open ended

