

### **Purpose of Document:**

The purpose of this guidance document is to assist long-term care facilities (LTCFs) with enrolling in the CDC's National Healthcare Safety Network's (NHSN's) LTCF COVID-19 MODULE. LTCFs eligible to report data to the new Module include skilled nursing facilities/nursing homes, long-term care for the developmentally disabled, and assisted living facilities.

Important Notes: If the facility is already enrolled in the National Healthcare Safety Network (NHSN), please do NOT re-enroll.

- If enrolled and need to change your NHSN Facility Administrator, submit the change here: https://www.cdc.gov/nhsn/facadmin/index.html
- If your facility previously enrolled, but you are unable to access NHSN, please submit an e-mail to <a href="mailto:nhsn@cdc.gov">nhsn@cdc.gov</a> for assistance

#### Items Needed for Enrollment in the LTCF COVID-19 Module:

- Internet Connection (use a recommended up-to date browser)
  - Recommended: Microsoft Edge (latest version), Chrome (latest version)
  - Other browsers or older versions of the recommended browsers may work, however certain features may be incompatible.
  - o Please review the system requirements for your specific browser (for example, Microsoft Edge: <a href="https://docs.microsoft.com/en-us/DeployEdge/configure-microsoft-edge">https://docs.microsoft.com/en-us/DeployEdge/configure-microsoft-edge</a>).
- NHSN Facility or Group Administrator Identified This designated person will be the point of contact for receiving information from NHSN and other functions in the application.
- CCN CMS Certification Number or CDC Registration ID (contact <a href="https://www.nhsn.edu.ncm.nhsn.edu.n
  - o CCN Look up Tool <a href="https://qcor.cms.gov/main.jsp">https://qcor.cms.gov/main.jsp</a>

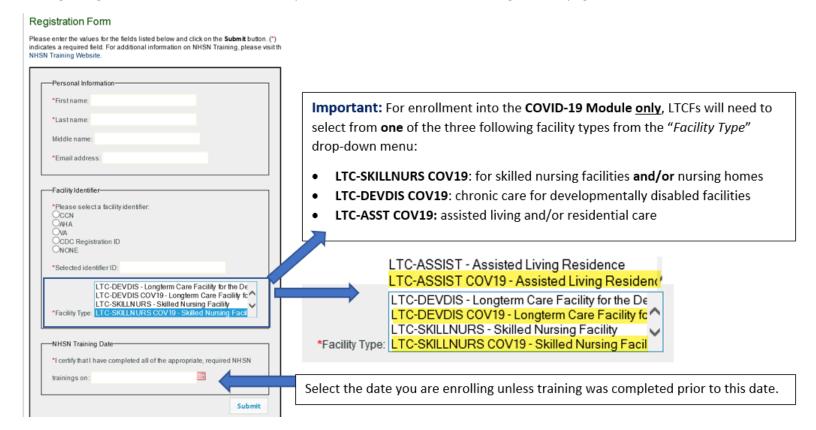
#### How to Enroll in NHSN LTCF COVID-19 Module:

- 1. Prepare your computer to interact with NHSN
  - This is an important process to ensure that you receive all emails from NHSN and SAMS, which is required during enrollment.
  - To ensure the best experience with NHSN, use a recommended, up-to-date browser.
  - In your browser, add cdc.gov and verisign.com to your list of trusted websites and permit pop-ups for these sites.
  - Check spam-blocker settings to allow emails from <a href="https://www.nhsh.nu/nhs





- 2A. **Register your facility with NHSN.** The first step to enrolling is to read and agree to the <u>NHSN Rules of Behavior</u>. Click this link to access the NHSN Rules of Behavior, and begin your enrollment process- <a href="https://nhsn.cdc.gov/RegistrationForm/index">https://nhsn.cdc.gov/RegistrationForm/index</a>
  - After agreeing to the NHSN Rules of Behavior, you will be directed to the NHSN Registration page.







#### On NHSN Registration Page:

- Enter all information with a red asterisk, including your name, correct e-mail address, CMS Certification Number (if applicable), and Facility Type.
- Be sure to enter your email address correctly, as all subsequent emails will come to this email address.
- If you are a certified CMS facility and do not know your CCN use this link to find it: <a href="https://qcor.cms.gov/main.jsp">https://qcor.cms.gov/main.jsp</a>
  - ✓ Select "Tool>basic search"
  - ✓ Enter your facility name
  - √ The Participation date is the CCN Effective Date needed for enrollment
- If unable to locate the facility CCN or if it cannot be validated in NHSN, you may request a temporary enrollment number also known as the CDC Registration ID by contacting NHSN@CDC.GOV. The temporary enrollment number is only valid for 30 days.
- Type either the CCN or CDC Registration ID number into the "Selected Identifier ID"
- Select the facility type that best applies to your facility. See above screen shots
  - ✓ Be sure to select the correct Facility Type, as highlighted in the above screenshot. For example, a nursing home enrolling to the LTCF COVID-19 Module will select, LTC-SKILLNURS COV19-Skilled Nursing Facility
- Select Submit once all required information is entered.

#### 2B. Register with Secure Access Management Services (SAMS) with SAMS-NO-REPLY

- After NHSN receives your completed registration (as outlined in 2A), you will receive **2** e-mails: "Welcome to NHSN" from (NHSN@cdc.gov) **and** Invitation to Register with SAMS from (SAMS-NO-REPLY@cdc.gov).
  - o Please allow **2 calendar days** to receive your email from SAMS.





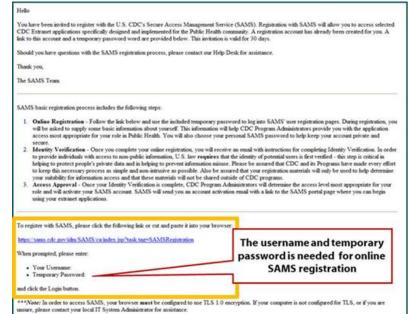
• Open the *Invitation to Register with SAMS* e-mail and clink the link to SAMS where you will be guided to their *Log In Screen* 

#### If you need assistance with SAMS

You can reach the SAMS Help Desk between the hours of 8:00 AM and 8:00 PM ET Monday through Friday (excepting U.S. Federal holidays) at the following:

Local: 404-498-6065; Toll Free: 877-681-2901

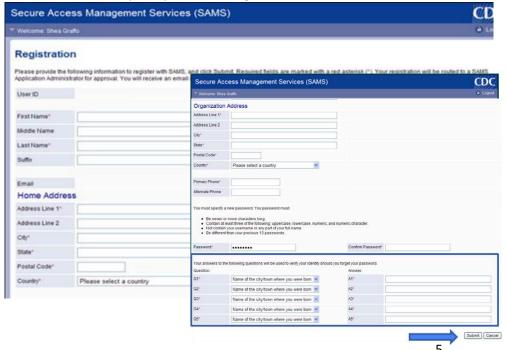
Email: samshelp@cdc.gov

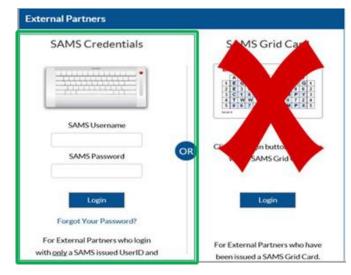






- After clicking on the link to SAMS in the Invitation to Register, you will be guided to the SAMS Credentials Log In screen.
  - o Enter the username (email address) and temporary password provided in the email and click the Login button.
  - After clicking "Login" the SAMS Rules of Behavior screen displays.
  - Read the SAMS Rules of Behavior and click the Accept button.
- After accepting the SAMS Rules of Behavior, you will be taken to the SAMS registration page.
  - o Enter the information in the fields displayed.
  - Fields marked with an asterisk are required and then CLICK SUBMIT to complete your SAMS registration.





#### **Important Notes for SAMS Registration**

- Enter your personal home address in the required data fields.
- You will be required to change your password.
   (Write down the new password because you will need this password again)
- You will be required to select security questions.
   (Make sure you remember your answers)





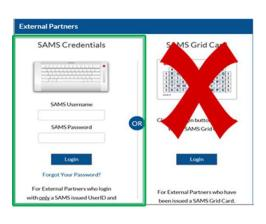
#### 3. Complete NHSN LTC Enrollment -

- Now that you've completed SAMS registration, it's time to complete LTC enrollment.
- First, access the SAMS log-in page by clicking on this link <a href="https://sams.cdc.gov">https://sams.cdc.gov</a>
- Enter your username and password to login
- On the SAMS homepage, under "My Applications" click on the "NHSN LTC Enrollment" link to go to the NHSN Enrollment page.

# NHSN Long Term Care Reporting NHSN LTC Reporting NHSN LTC Enrollment

- Next, select Enroll a Facility
- You will see this pop-up, select "OK"







#### To Complete NHSN Facility Enrollment:

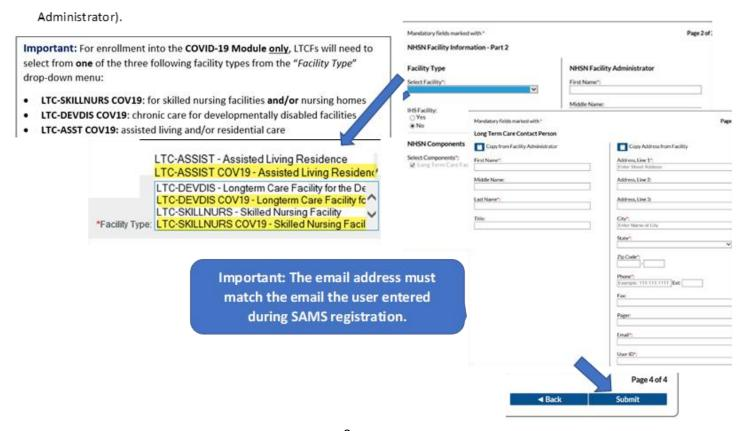
- On page 1, enter all information with a red asterisk, including facility information and CMS Certification Number (if applicable),
- If you are a certified CMS facility and do not know your CCN use this link to find it: https://gcor.cms.gov/main.jsp
  - ✓ Select "Tool>basic search"
  - ✓ Enter your facility name
  - √ The Participation date is the CCN Effective Date needed for enrollment
- If unable to locate the facility CCN or if it cannot be validated in NHSN, you may request a temporary enrollment number also known as the CDC Registration ID by contacting <a href="https://www.nHSN@CDC.GOV">NHSN@CDC.GOV</a>.
   The temporary enrollment number is only valid for 30 days.
- Type either the CCN or CDC Registration ID number into the "Selected Identifier ID"
- Click CONTINUE be directed to Page 2

Mandatory fields marked with	Page 101 2
NHSN Facility Information	
Facility Name *:	
Enter Name of Organization	For each identifier listed below, enter the
Address, Line 1*:	number/code, or check Not Applicable. If your facility does NOT have that identifier.
Enter Street Address	AHA ID*:
Address, Line 2:	✓ Not Applicable
	CMS Certification Number (CCN)*:
	□ Not Applicable
Address, Line 3:	CCN Effective Date*:
	CONTENE DUC.
City*:	
Enter Name of City	VA Station Code*:
	✓ Not Applicable
State*:	Object Mentifican
<u> </u>	Object Identifier:
County*:	
County:	ı
Zip Code*:	
Main Telephone Number*:	
Example: 111-111-1111	
Example: 111 111	
	Continue





- 2. On Page 2, select the facility type that best applies to your facility.
  - Be sure to select the correct Facility Type, as highlighted in the below screenshot. For example, a nursing home enrolling to the LTCF COVID-19 Module will select, LTC-SKILLNURS COV19-Skilled Nursing Facility
  - If you are not an Indian Health Service (IHS) Facility select "No"
  - Enter the NHSN Facility Administrator designated to report COVID-19 data (could be the person enrolling the facility)
  - Enter information for the NHSN Facility Contact person, which CAN be the same person enrolling the facility (NHSN Facility Administrator).





National Center for Emerging and Zoonotic Infectious Diseases



**4. Accept Agreement to Participate and Consent.** After successfully completing enrollment, the NHSN Facility Administrator and Component Primary Contact (if different) will receive an NHSN email with further instructions on how to electronically accept the *NHSN Agreement to Participate and Consent* 

#### Congratulations! The Facility has been Enrolled.


However your facility is not yet activated.

The enrollment for facility 'JE\_COVID-19 LTC LV1\_3' with tracking number 20300 has been completed. The facility admin and component primary contacts will receive an email with further instructions.

You may now exit the application.

Or click here to enroll another facility.

 After receiving the email from NHSN, users will need to log in to <a href="https://sams.cdc.gov">https://sams.cdc.gov</a> and follow the instructions to complete the NHSN Agreement to Participate and Consent



NHSN Ora ID

Important Note: If a temporary ID was used to complete NHSN enrollment, the facility must remember to enter the facility CCN into NHSN once full enrollment is complete. For CMS certified LTCFs with reporting mandates, a correct CCN is required for data to be submitted to CMS. Guidance for making edits to facility information, including updating/changing the CCN, can be found here-https://www.cdc.gov/nhsn/pdfs/ltc/ccn-guidance-508.pdf

9

