SECTION I - INSTRUCTIONS FOR CLASSIFYING THE UNDERLYING CAUSE OF DEATH, 2017

A. INTRODUCTION

This manual provides instructions to mortality medical coders and nosologists for coding the underlying cause of death from death certificates filed in the states. These mortality coding instructions are used by both the State vital statistics programs and the National Center for Health Statistics (NCHS), which is the Federal agency responsible for the compilation of U.S. statistics on causes of death. NCHS is part of the Centers for Disease Control and Prevention.

In coding causes of death, NCHS adheres to the World Health Organization Nomenclature Regulations specified in the most recent revision of the International Statistical Classification of Diseases and Related Health Problems (ICD). NCHS also uses the ICD international rules for selecting the underlying cause of death for primary mortality tabulation in accordance with the international rules.

Beginning with deaths occurring in 1999, the Tenth Revision of the ICD (ICD-10) is being used for coding and classifying causes of death. This revision of the Classification is published by the World Health Organization (WHO) and consists of three volumes. Volume 1 contains a list of three-character categories, the tabular list of inclusions and the four-character subcategories. The supplementary Z code appears in Volume 1 but is not used for classifying mortality data. Optional fifth characters are provided for certain categories and an optional independent four-character coding system is provided to classify histological varieties of neoplasms, prefixed by the letter M (for morphology) and followed by a fifth character indicating behavior. These optional codes are not used in NCHS. Volume 2 includes the international rules and notes for use in classifying and tabulating underlying cause-of-death data. Volume 3 is an alphabetical index containing a comprehensive list of terms for use in coding. Copies of these volumes may be purchased in hardcopy or on diskettes from the following address:

WHO Publications Center 49 Sheridan Avenue Albany, New York 12210 Tel. 518-436-9686

NCHS has prepared an updated version of Volume 1 and Volume 3 to be used for both underlying and multiple cause-of-death coding. The major purpose of the updated version is to provide a single published source of code assignments including terms not indexed in Volume 3 of ICD-10. NCHS has included all non-indexed terms encountered in the coding of deaths during 1979-1994, under the Ninth Revision of the International Classification of Diseases (ICD-9). Due to copyright considerations, the updated Volumes 1 and 3 may not be reproduced for distribution outside of NCHS and State vital statistics agencies. With the availability of the updated Volumes 1 and 3, NCHS will discontinue publishing the Part 2e manual, Non-indexed Terms, Standard Abbreviations, and State Geographic Codes as Used in Mortality Data Classification that was first published in 1983. The list of geographic codes (Appendix C), the list of abbreviations used in medical terminology (Appendix D), and the synonymous sites list (Appendix E) are included in this publication.

ICD-10 provides for the classification of certain diagnostic statements according to two different axes - etiology or underlying disease process and manifestation or complication. Thus, there are two codes for those diagnostic statements subject to dual classification. The etiology or underlying disease process codes are marked with a dagger (†), and the manifestation or complication codes are marked with an asterisk (*) following the codes in ICD-10. NCHS does not use the asterisk codes in mortality coding. For

example, cytomegaloviral pneumonia has a code marked with a dagger (B25.0†) and a different code, marked with an asterisk (J17.1*). In this example, only the dagger code (B25.0) would be used.

Major Revisions from Previous Manuals

- 1. Corrections have been made to clarify instructions, spelling and format throughout the manual. These changes are not specifically noted.
- 2. Throughout the manual, plural forms of a number of diseases have been changed to singular to reflect preferred usage among medical professionals.
- 3. Section III, Part K, added new Intent of Certifier instruction to code Cavitation lung as nontuberculous when due to certain conditions; remainder of section renumbered.
- 4. Section III, Part N, Sex and Age limitations, updated instruction for inconsistency between sex and cause to reflect more consistently what's documented in the Part 11.
- 5. Section IV, Classification of certain ICD categories, X85-Y09 Assault, added new instruction and example to code as accidental when certifier specifies accident elsewhere on the record.

Other manuals available from NCHS which contain information related to coding causes of death are: Part 2b, NCHS Instructions for Classifying Multiple Causes of Death, 2017

Part 2c, ICD-10 ACME Decision Tables for Classifying Underlying Causes of Death, 2017

Part 2k, Instructions for the Automated Classification of the Initiating and Multiple Causes of Fetal Death, 2017

Part 2s, SuperMICAR Data Entry Instruction, 2011

B. MEDICAL CERTIFICATION

The U. S. Standard Certificate of Death provides spaces for the certifying physician, coroner, or medical examiner to record pertinent information concerning the diseases, morbid conditions, and injuries which either resulted in or contributed to death as well as the circumstances of the accident or violence which produced any such injuries. The medical certification portion of the death certificate is designed to obtain the opinion of the certifier as to the relationship and relative significance of the causes which he reports. A cause of death is the morbid condition or disease process, abnormality, injury, or poisoning leading directly or indirectly to death. The underlying cause of death is the disease or injury which initiated the train of morbid events leading directly or indirectly to death or the circumstances of the accident or violence which produced the fatal injury. A death often results from the combined effect of two or more conditions. These conditions may be completely unrelated, arising independently of each other or they may be causally related to each other, that is, one cause may lead to another which in turn leads to a third cause, etc.

The order in which the certifier is requested to arrange the causes of death upon the certification form facilitates the selection of the underlying cause when two or more causes are reported. He is requested to report in Part I on line (a) the immediate cause of death and the antecedent conditions on lines (b), (c) and (d) which gave rise to the cause reported on line (a), the <u>underlying cause</u> being <u>stated</u> lowest in the sequence of events. However, no entry is necessary on I(b), I(c) or I(d) if the immediate cause of death stated on I(a) describes completely the sequence of events.

Any other significant condition which unfavorably influenced the course of the morbid process and thus contributed to the fatal outcome but was not related to the immediate cause of death is entered in Part II.

Excerpt from U.S. STANDARD CERTIFICATE OF DEATH (REV 11/2003)

					U.S. S	TANDAR	D CERTIFICA	ATE O	F DEATH					
LO	CAL FILE NO. 1. DECEDENT'S LEGA	AL NAME (Inc	lude AKA's I	if any) (First,	, Middle, I	Last)		2. 5	SEX	3. SOCIAL SECU	RITY NUMBER			
								\bot						
	 AGE-Last Birthday (Years) 	4b. UNDER	R 1 YEAR	4c. UNDE	R 1 DAY	5. DA	TE OF BIRTH (M	lo/Day/Yr	6. BIRTH	PLACE (City and S	tate or Foreign	Country)		
		Months	Days	Hours	Minutes	,								
	7a. RESIDENCE-STA	ΤĖ	•	7b. COUN	VTY			7c. CI	TY OR TOV	VN				
	7d. STREET AND NUI	ADED.			17.	APT. NO.	7f. ZIP COD							
											g. INSIDE CIT			
	8. EVER IN US ARME Yes No	D FORCES?	1	ALSTATUS d □ Marrie				10. St	JRVIVING S	SPOUSE'S NAME (If wife, give nar	ne prior to fi	rst marriag	e)
			□ Divorce	d 🗆 Never				Ļ_						
.: B	11. FATHER'S NAME	(First, Middle,	Last)					12.	MOTHER'S	NAME PRIOR TO	FIRST MARRIA	AGE (First, N	Middle, Las	t)
9 .:	13a. INFORMANT'S N	AME	13h Bi	ELATIONSH	IID TO DE	ECEDENT		130	MAILING	ADDRESS (Street a	and Number Ct	hy State Zin	Code	
Veril	ISA. IN CINERAL SI	PONIE.	130. 10	LLATIONSI	IIF TO DE	LOLDLINI		130	. WALLING!	ADDITESS (Sieet a	and Number, Cit	ly, State, Elp	Code	
ted/				14. PL/	ACE OF D	DEATH (Ch	eck only one: se	e instruc	tions)					
Be Completed/Verified FUNERAL DIRECTOR:	IF DEATH OCCURR					IF DEAT	TH OCCURRED	SOMEV	VHERE OT	HER THAN A HOSP				
SE	□ Inpatient □ Emerge 15. FACILITY NAME (I						ce facility 🗆 Nurs R TOWN , STATE			care facility De	cedent's home		Specify): OUNTY OF	F DEATH
To B.	,													
_	18. METHOD OF DISP				19.	PLACE O	F DISPOSITION	(Name o	of cemetery,	crematory, other pl	ace)			
	□ Donation □ Entr □ Other (Specify):	ombment 🗆 R	emoval from	State										
	20. LOCATION-CITY,	TOWN, AND	STATE		21. N	AME AND	COMPLETE ADD	RESS (OF FUNERA	AL FACILITY				
	22. SIGNATURE OF F	UNERAL SER	VICE LICEN	NSEE OR O	THER AG	SENT						23. LICEN	SE NUMBE	ER (Of Licensee)
⊢	ITEMS 24-28 MU	ST BE CO	MPI FTF	D BY PE	RSON	24	. DATE PRONO	UNCED	DEAD (Mo/	Day/Yr)		2	5. TIME PI	RONOUNCED DE
	WHO PRONOUN									,,				
	26. SIGNATURE OF P	ERSON PROP	NOUNCING	DEATH (On	ly when a	applicable)		27. LI	CENSE NU	MBER		28. DAT	E SIGNED	(Mo/Day/Yr)
	 ACTUAL OR PRES (Mo/Day/Yr) (Spel 		OF DEATH			30. ACTU	AL OR PRESUM	ED TIME	E OF DEATH	1	31. WAS ME CORON	EDICAL EXA ER CONTAC		
			CALIS	SE OF DE	ATH (See inst	ructions and	levan	nnles)					Approximate
	32. PART I. Enter th	e chain of eve	nts-disease	s, injuries, o	r compliè	ations-that	directly caused t	he deat	n. DO NOT	enter terminal even ily one cause on a l	ts such as card	lac		Interval: Onset to death
	lines if necessary		iorodiai iioriii	IDDON' WILLIOO	. orionning	g are esoros	g. 50 NOT 755		E. Eller of	ny one coulce on a n	inc. Pad dddib	or leaf		
	IMMEDIATE CAUSE													
	disease or condition resulting in death)	> a.			Due t	to (or as a c	onsequence of):							
	Sequentially list cond	itions, b												
	If any, leading to the listed on line a. Enter				Due t	to (or as a o	onsequence of):							
	UNDERLYING CAUS (disease or injury that	E c			Due	to (or as a o	consequence of):							
	initiated the events re in death) LAST													
	PART II. Enter other si	onificant condi	Hone contrib	utten to don	th but not	t roculting in	the underlying o	auro ah	on in DART		I 22 IMAG /	N AUTOPS	V DEBEOS	MED?
	PART II. Litter other of	qrimoant conu	IDOTE CONTINU	outing to dea	un but not	t resulting ii	i the triberlying o	ause yn	ell III PAIXI			□ Yes	□ No	
														AVAILABLE TO ATH? Yes N
5: 0°	35. DID TOBACCO U TO DEATH?	ISE CONTRIB								37. MANNER OF			02 0, 02	
(B)	TO DEATH:		1	□ Not pregn	ant within	past year				□ Natural □	Homicide			
pleto ERT	□ Yes□ Proba	bly	1	□ Pregnant a	at time of	death				□ Accident □	Pending Invest	tigation		
Com	□ No □ Unkno	own		□ Not pregn	ant, but p	regnant wit	hin 42 days of de	ath				-		
To Be Completed By: MEDICAL CERTIFIER				□ Not pregn:	ant, but p	regnant 43	days to 1 year be	fore dea	ath	□ Suicide □	Coula not be d	etermined		
ř				□ Unknown										
	38. DATE OF INJURY		ME OF INJU					lent's ho	me; constru	iction site; restauran	nt; wooded area)		IRY AT WORK?
	(Mo/Day/Yr) (Spell M	vionth)											0,	Yes 🗆 No
	42. LOCATION OF IN.	JURY: State:				City	or Town:							
	Street & Number:	Olule.				ony (Apartment	No:	700	Code:		
1	43. DESCRIBE HOW I	NJURY OCCU	JRRED:						/warunetil	199			TION INJU	JRY, SPECIFY:

C. DEFINITIONS

The terms defined in this section are used throughout the manual.

two or more conditions on successive lines in Part I, A reported sequence

each condition being an acceptable cause of the one

on the line immediately above it.

Accident in medical care a misadventure or poisoning occurring during surgery

or other medical care.

contains address codes and subaddress codes that Causation table (Table D)

> indicate an acceptable causal relationship (reported sequence). Table D is in Part 2c Instruction Manual.

Combination code a third code which is the result of the merging of two

or more codes.

when the selected underlying cause links Conflict in linkage

con-currently "with" or in "due to" position with two

or more conditions.

any cause of death that is neither the direct, Contributory cause

intervening, originating antecedent nor underlying is a

contributory cause of death.

Direct cause of death also known as terminal cause of death, is the

> condition entered on line I(a) in Part I. If the certifier has entered more than one condition on line I(a), these terms apply to the first one. In the selection rules themselves, the direct cause is often referred to

as the condition first entered on the certificate.

a condition which is documented as one of the **most** Direct sequel

frequent manifestations, consequences, or

complications of another condition.

"Due to" position when there are entries on more than one line in Part I

> with only one entity on the lowest used line in Part I, the single entity on the lowest used line is considered to be in a "due to" position of all entries entered above it. When there are entries on more than one line in Part I, each entity on the lower of two lines is considered to be in a "due to" position of each entity

on the next higher line.

Entity a diagnostic term or condition entered on the

certificate of death that constitutes a codable entry.

Error in medical care a misadventure or poisoning occurring during surgery

or other medical care.

Further linkage another step in the linkage process which must be

made to conform with the Classification after one or

more linkages have been made.

Intervening cause any causes between the originating antecedent cause

and the direct cause of death are called intervening

causes.

Late maternal death the death of a woman from direct or indirect obstetric

causes more than 42 days but less than one year

after termination of pregnancy.

Maternal death the death of any woman while pregnant or within 42

days (less than 43 days) of termination of pregnancy,

irrespective of the duration and the site of the pregnancy, from any cause related to or aggravated by the pregnancy or its management but not from

accidental or incidental causes.

Modification table (Table E) contains address codes and subaddress codes that

are used with Selection Rule 3 and Modification Rules A, C, and D. Table E is in Part 2c Instruction Manual.

Multiple one-term entity a diagnostic entity consisting of two or more words

together on a line for which the Classification does not provide a single code for the entire entity but

does provide a single code for each of the components of the diagnostic entity.

One-term entity a diagnostic entity that is classifiable to a single

ICD-10 code. It can be one word or more than one

word.

Originating antecedent cause this term designates the condition entered on the

lowest used line in Part I, or, if the certificate has not been filled out correctly, the condition that the

certifier should have reported there. The originating antecedent cause is, from a medical point of view, the starting point of the train of events that eventually

caused the death.

Preference code a code which has priority over other code(s) which

may also qualify as a combination code.

Perinatal period the period which commences at 22 completed weeks

(154 days) of gestation (the time when birth weight is normally 500 g), and ends seven (7) completed days

after birth.

Properly positioned condition(s) placed in an appropriate order to form a

sequence of events.

Selected underlying cause of death a condition which is chosen either temporarily

or finally by the application of an international

selection rule.

Sequence two or more conditions entered on successive lines of

Part I, each condition being an acceptable cause of

the one entered on the line above it.

Trivial condition a condition which will not of itself cause death. The

trivial conditions are listed in Part 2c Instruction

Manual in Table H.

TUC NCHS abbreviation for tentative underlying cause.

This is the same as the originating antecedent cause.

Underlying cause of death the disease or injury which initiated the train of

morbid events leading directly to death or the circumstances of the accident or violence which

produced the fatal injury.

D. CREATED CODES

To facilitate automated data processing, the following ICD-10 codes have been amended for use in coding and processing the multiple cause data. Special five-character subcategories are for use in coding and processing the multiple cause data; however, they will not appear in official tabulations. When a created code is selected as the underlying cause it must be converted to its official ICD-10 code using Appendix B.

A169 Respiratory tuberculosis, unspecified

Excludes: Any term indexed to A169 not qualified as respiratory or

pulmonary (A1690)

*A1690 Tuberculosis NOS

Includes: Any term indexed to A169 not qualified as respiratory

or pulmonary

E039 Hypothyroidism, unspecified

Excludes: Any term indexed to E039 qualified as advanced, grave, severe,

or with a similar qualifier (E0390)

*E0390 Advanced hypothyroidism

Grave hypothyroidism

Severe hypothyroidism

Includes: Any term indexed to E039 qualified as advanced, grave, severe, or with a similar qualifier

G122 Motor neuron disease

Excludes: Any term indexed to G122 qualified as advanced, grave, severe, or with a similar qualifier (G1220)

*G1220 Advanced motor neuron disease

Grave motor neuron disease Severe motor neuron disease

Includes: Any term indexed to G122 qualified as advanced, grave, severe, or with a similar qualifier

G20 Parkinson disease

Excludes: Any term indexed to G20 qualified as advanced, grave, severe, or with a similar qualifier (G2000)

*G2000 Advanced Parkinson disease

Grave Parkinson disease Severe Parkinson disease

Includes: Any term indexed to G20 qualified as advanced,

grave, severe, or with a similar qualifier

I219 Acute myocardial infarction, unspecified

Excludes: Embolism of any site classified to I219

*I2190 Embolism cardiac, heart, myocardium or a synonymous site

Includes: Embolism of any site classified to I219

I420 Dilated cardiomyopathy

Excludes: Any term indexed to I420 qualified as familial, idiopathic, or

primary (I4200)

*I4200 Familial dilated cardiomyopathy

Idiopathic dilated cardiomyopathy Primary dilated cardiomyopathy

Includes: Any term indexed to I420 qualified as familial,

idiopathic, or primary

I421 Obstructive hypertrophic cardiomyopathy

Excludes: Any term indexed to I421 qualified as familial, idiopathic, or

primary (I4210)

*I4210 Familial obstructive hypertrophic cardiomyopathy

Idiopathic obstructive hypertrophic cardiomyopathy Primary obstructive hypertrophic cardiomyopathy

Includes: Any term indexed to I421 qualified as familial,

idiopathic, or primary

I422 Other hypertrophic cardiomyopathy

Excludes: Any term indexed to I422 qualified as familial, idiopathic, or

primary (I4220)

*I4220 Familial other hypertrophic cardiomyopathy

Idiopathic other hypertrophic cardiomyopathy Primary other hypertrophic cardiomyopathy

Includes: Any term indexed to I422 qualified as familial,

idiopathic, or primary

I425 Other restrictive cardiomyopathy

Excludes: Any term indexed to I425 qualified as familial, idiopathic, or

primary (I4250)

*I4250 Familial other restrictive cardiomyopathy

Idiopathic other restrictive cardiomyopathy Primary other restrictive cardiomyopathy

Includes: Any term indexed to I425 qualified as familial,

idiopathic, or primary

I428 Other cardiomyopathies

Excludes: Any term indexed to I428 qualified as familial, idiopathic, or

primary (I4280)

*I4280 Familial other cardiomyopathies

Idiopathic other cardiomyopathies Primary other cardiomyopathies

Includes: Any term indexed to I428 qualified as familial,

idiopathic, or primary

I429 Cardiomyopathy, unspecified

Excludes: Any term indexed to I429 qualified as familial, idiopathic, or

primary (I4290)

*I4290 Familial cardiomyopathy

Idiopathic cardiomyopathy Primary cardiomyopathy

Includes: Any term indexed to I429 qualified as familial,

idiopathic, or primary

I500 Congestive heart failure

Excludes: Any term indexed to I500 qualified as advanced, grave, severe, or

with a similar qualifier (I5000)

*I5000 Advanced congestive heart failure

Grave congestive heart failure Severe congestive heart failure

Includes: Any term indexed to I500 qualified as advanced,

grave, severe, or with a similar qualifier

I514 Myocarditis, unspecified

Excludes: Any item indexed to I514 qualified as arteriosclerotic (I5140)

Includes: Any term indexed to I514 qualified as arteriosclerotic I515 Myocardial degeneration **Excludes:** Any term indexed to I515 qualified as arteriosclerotic (I5150) *I5150 Arteriosclerotic myocardial degeneration **Includes:** Any term indexed to I515 qualified as arteriosclerotic I600 Subarachnoid hemorrhage from carotid siphon and bifurcation **Excludes:** Ruptured carotid aneurysm (into brain) (I6000) *16000 Ruptured carotid aneurysm (into brain) **I606** Subarachnoid hemorrhage from other intracranial arteries **Excludes:** Ruptured aneurysm (congenital) circle of Willis (I6060) *I6060 Ruptured aneurysm (congenital) circle of Willis I607 Subarachnoid hemorrhage from intracranial artery, unspecified **Excludes:** Ruptured berry aneurysm (congenital) brain (I6070) Ruptured miliary aneurysm (I6070) *I6070 Ruptured berry aneurysm (congenital) brain Ruptured miliary aneurysm **I608** Other subarachnoid hemorrhage **Excludes:** Ruptured aneurysm brain meninges (I6080) Ruptured arteriovenous aneurysm (congenital) brain (I6080) Ruptured (congenital) arteriovenous aneurysm cavernous sinus I6080) *I6080 Ruptured aneurysm brain meninges Ruptured arteriovenous aneurysm (congenital) brain Ruptured (congenital) arteriovenous aneurysm cavernous sinus I609 Subarachnoid hemorrhage, unspecified **Excludes:** Ruptured arteriosclerotic cerebral aneurysm (I6090) Ruptured (congenital) cerebral aneurysm NOS (I6090) Ruptured mycotic brain aneurysm (I6090) Ruptured arteriosclerotic cerebral aneurysm *I6090 Ruptured (congenital) cerebral aneurysm NOS Ruptured mycotic brain aneurysm I610 Intracerebral hemorrhage in hemisphere, subcortical **Excludes:** Any term indexed to I610 qualified as bilateral, multiple, or isimilar term (I6100) *I6100 Bilateral, multiple [or iisimilar term] intracerebral hemorrhages in hemisphere, subcortical **Includes:** Any term indexed to I610 qualified as bilateral,

multiple, or iiisimilar term

Arteriosclerotic myocarditis

*I5140

I611 Intracerebral hemorrhage in hemisphere, cortical **Excludes:** Any term indexed to I611 qualified as bilateral, multiple, or ivsimilar term (I6110) Bilateral, multiple [or vsimilar term] intracerebral hemorrhages in *I6110 hemisphere, cortical Includes: Any term indexed to I611 qualified as bilateral, multiple, or visimilar term I612 Intracerebral hemorrhage in hemisphere, unspecified **Excludes:** Any term indexed to I612 qualified as bilateral, multiple, or viisimilar term (I6120) *I6120 Bilateral, multiple [or viiisimilar term] intracerebral hemorrhages, unspecified **Includes:** Any term indexed to I612 qualified as bilateral, multiple, or ixsimilar term I613 Intracerebral hemorrhage in brain stem **Excludes:** Any term indexed to I613 qualified as bilateral, multiple, or *similar term (I6130) *I6130 Bilateral, multiple [or xisimilar term] intracerebral hemorrhages in brain stem Includes: Any term indexed to I613 qualified as bilateral, multiple, or xiisimilar term I614 Intracerebral hemorrhage in cerebellum **Excludes:** Any term indexed to I614 qualified as bilateral, multiple, or xiiisimilar term (I6140) *I6140 Bilateral, multiple [or xivsimilar term] intracerebral hemorrhages in cerebellum **Includes:** Any term indexed to I614 qualified as bilateral, multiple, or xvsimilar term I615 Intracerebral hemorrhage, intraventricular **Excludes:** Any term indexed to I615 qualified as bilateral, multiple, or xvisimilar term (I6150) *I6150 Bilateral, multiple [or xviisimilar term] intracerebral hemorrhages, intraventricular **Includes:** Any term indexed to I615 qualified as bilateral, multiple, or xviiisimilar term I618 Other intracerebral hemorrhage **Excludes:** Any term indexed to I618 qualified as bilateral, multiple, or xixsimilar term (I6180) *I6180 Bilateral, multiple [or xxsimilar term] other intracerebral hemorrhages

Includes: Any term indexed to I618 qualified as bilateral,

multiple, or xxisimilar term

I619 Intracerebral hemorrhage, unspecified Excludes: Any term indexed to I619 qualified as bilateral, multiple, or xxiisimilar term (I6190) Bilateral, multiple [or xxiiisimilar term] intracerebral hemorrhages, *I6190 unspecified **Includes:** Any term indexed to I619 qualified bilateral, multiple, or xxivsimilar term I630 Cerebral infarction due to thrombosis of precerebral arteries **Excludes:** Any term indexed to I630 qualified as bilateral, multiple, or xxvsimilar term (I6300) *I6300 Cerebral infarction due to bilateral, multiple [or xxvisimilar term] thrombi of precerebral arteries **Includes:** Any term indexed to I630 qualified as bilateral, multiple, or xxviisimilar term I631 Cerebral infarction due to embolism of precerebral arteries **Excludes:** Any term indexed to I631 qualified as bilateral, multiple, or xxviiisimilar term (I6310) *I6310 Cerebral infarction due to bilateral, multiple [or xxixsimilar term] emboli of precerebral arteries **Includes:** Any term indexed to I631 qualified as bilateral, multiple, or xxxsimilar term I632 Cerebral infarction due to unspecified occlusion or stenosis of precerebral arteries **Excludes:** Any term indexed to I632 qualified as bilateral, multiple, or xxxisimilar term (I6320) Cerebral infarction due to bilateral, multiple [or xxxiisimilar term] *I6320 unspecified occlusions or stenosis of precerebral arteries **Includes:** Any term indexed to I632 qualified as bilateral, multiple, or xxxiiisimilar term I633 Cerebral infarction due to thrombosis of cerebral arteries **Excludes:** Any term indexed to I633 qualified as bilateral, multiple, or xxxivsimilar term (I6330) Cerebral infarction due to bilateral, multiple [or xxxvsimilar term] *I6330 thrombi of cerebral arteries **Includes:** Any term indexed to I633 qualified as bilateral, multiple, or xxxvisimilar term I634 Cerebral infarction due to embolism of cerebral arteries **Excludes:** Any term indexed to I634 qualified as bilateral, multiple, or xxxviisimilar term (I6340) Cerebral infarction due to bilateral, multiple [or xxxviiisimilar term] *16340 emboli of cerebral arteries

Includes: Any term indexed to I634 qualified as bilateral, multiple, or xxxixsimilar term I635 Cerebral infarction due to unspecified occlusion or stenosis of cerebral arteries **Excludes:** Any term indexed to I635 qualified as bilateral, multiple, or xlsimilar term (I6350) Cerebral infarction due to bilateral, multiple [or xlisimilar term] *I6350 unspecified occlusions or stenosis of cerebral arteries **Includes:** Any term indexed to I635 qualified as bilateral, multiple, or xliisimilar term I636 Cerebral infarction due to cerebral venous thrombosis, nonpyogenic **Excludes:** Any term indexed to I636 qualified as bilateral, multiple, or xliiisimilar term (I6360) *I6360 Cerebral infarction due to bilateral, multiple [or xlivsimilar term] cerebral venous thrombi, nonpyogenic **Includes:** Any term indexed to I636 qualified as bilateral, multiple, or xlvsimilar term I638 Other cerebral infarction **Excludes:** Any term indexed to I638 qualified as bilateral, multiple, or xlvisimilar term (I6380) Bilateral, multiple [or xlviisimilar term] other cerebral infarctions *I6380 Includes: Any term indexed to I638 qualified bilateral, multiple, or xlviiisimilar term I639 Cerebral infarction, unspecified **Excludes:** Any term indexed to I639 qualified as bilateral, multiple, or xlixsimilar term (I6390) *I6390 Bilateral, multiple [or |similar term] cerebral infarctions, unspecified **Includes:** Any term indexed to I639 qualified as bilateral, multiple, or lisimilar term

Stroke, not specified as hemorrhage or infarction **Excludes:** Any term indexed to I64 qualified as bilateral, multiple, or ^{lii}similar term (I6400)

*I6400

Bilateral, multiple [or liiisimilar term] strokes, not specified as hemorrhage or infarction

Includes: Any term indexed to I64 qualified as bilateral, multiple, or livsimilar term

Sequelae of intracerebral hemorrhage **Excludes:** Any term indexed to I691 qualified as bilateral, multiple, or

Visimilar term (I6910)

Sequela of bilateral, multiple [or |visimilar term] intracerebral hemorrhages **Includes:** Any term indexed to I691 qualified as bilateral, multiple, or lviisimilar term I693 Seguelae of cerebral infarction **Excludes:** Any term indexed to I693 qualified as bilateral, multiple, or lviiisimilar term (I6930) Seguela of bilateral, multiple [or lixsimilar term] cerebral *16930 infarctions **Includes:** Any term indexed to I693 qualified as bilateral, multiple, or ^{lx}similar term **I694** Sequelae of stroke, not specified as hemorrhage or infarction **Excludes:** Any term indexed to I694 qualified as bilateral, multiple, or lxisimilar term (I6940) *I6940 Sequela of bilateral, multiple [or |xii|similar term] strokes, not specified as hemorrhage or infarction **Includes:** Any term indexed to I694 qualified as bilateral, multiple, or |xiii|similar term J101 Influenza with other respiratory manifestations, influenza virus identified **Excludes:** Influenza, flu, grippe (viral), influenza virus identified (without specified manifestations) (J1010) Influenza, flu, grippe (viral), influenza virus identified (without *J1010 specified manifestations) J111 Influenza with other respiratory manifestations, virus not identified **Excludes:** Influenza, flu, grippe (viral), influenza virus not identified (without specified manifestations) (J1110) *J1110 Influenza, flu, grippe (viral), influenza virus not identified (without specified manifestations) J849 Interstitial pulmonary disease, unspecified **Excludes:** Interstitial pneumonia, not elsewhere classified (J8490) *38490 Interstitial pneumonia, not elsewhere classified J984 Other disorders of lung **Excludes:** Lung disease (acute) (chronic) NOS (J9840) *J9840 Lung disease (acute) (chronic) NOS K319 Disease of stomach and duodenum, unspecified **Excludes:** Disease, stomach NOS (K3190) Lesion, stomach NOS (K3190) Disease, stomach NOS *K3190 Lesion, stomach NOS

*I6910

K550 Acute vascular disorders of intestine **Excludes:** Any term indexed to K550 qualified as embolic (K5500) Acute embolic vascular disorders of intestine *K5500 **Includes:** Any term indexed to K550 qualified as embolic K631 Perforation of intestine (nontraumatic) **Excludes:** Intestinal penetration, unspecified part (K6310) Intestinal perforation, unspecified part (K6310) Intestinal rupture, unspecified part (K6310) *K6310 Intestinal penetration, unspecified part Intestinal perforation, unspecified part Intestinal rupture, unspecified part K720 Acute and subacute hepatic failure **Excludes:** Acute hepatic failure (K7200) *K7200 Acute hepatic failure K721 Chronic hepatic failure **Excludes:** Chronic hepatic failure (K7210) *K7210 Chronic hepatic failure K729 Hepatic failure, unspecified **Excludes:** Hepatic failure (K7290) *K7290 Hepatic failure M199 Arthrosis, unspecified **Excludes:** Any term indexed to M199 qualified as advanced, grave, severe, or with a similar qualifier (M1990) *M1990 Advanced arthrosis Grave arthrosis Severe arthrosis **Includes:** Any term indexed to M199 qualified as advanced, grave, severe, or with a similar qualifier Q278 Other specified congenital malformations of peripheral vascular system **Excludes:** Congenital aneurysm (peripheral) (Q2780) Congenital aneurysm (peripheral) *O2780 Q282 Arteriovenous malformation of cerebral vessels **Excludes:** Congenital arteriovenous cerebral aneurysm (nonruptured) (Q2820)*Q2820 Congenital arteriovenous cerebral aneurysm (nonruptured) Other malformations of cerebral vessels Q283 **Excludes:** Congenital cerebral aneurysm (nonruptured) (Q2830) Congenital cerebral aneurysm (nonruptured) *Q2830 **R58** Hemorrhage, not elsewhere classified

Excludes: Hemorrhage of unspecified site (R5800) *R5800 Hemorrhage of unspecified site

Other ill-defined and unspecified causes of mortality R99

Excludes: Cause unknown (R97) *R97 Cause unknown

SECTION II - PROCEDURES FOR SELECTION OF THE UNDERLYING CAUSE OF DEATH FOR MORTALITY TABULATION

The following are the international rules for selecting the underlying cause of death for mortality tabulation. Some examples have been omitted and additional examples and explanations presented. When only one cause of death is reported, this cause is used for tabulation.

When more than one cause of death is recorded, the first step in selecting the underlying cause is to determine the originating antecedent cause by application of the General Principle or of Selection Rules 1, 2 and 3.

In some circumstances, the ICD allows the originating cause to be superseded by one more suitable for expressing the underlying cause in tabulation. For example, there are some categories for combinations of conditions, or there may be overriding epidemiological reasons for giving precedence to other conditions on the certificate.

The next step, therefore, is to determine whether one or more of the Modification Rules A to F, which deal with the above situations, apply. The resultant code number for tabulation is that of the underlying cause.

Where the originating antecedent cause is an injury or other effect of an external cause classified to Chapter XIX, the circumstances that gave rise to that condition should be selected as the underlying cause for tabulation and coded to V01-Y89.

Rules for selection of the originating antecedent cause

Sequence

The term "sequence" refers to two or more conditions entered on successive lines of Part I, each condition being an acceptable cause of the one entered on the line above it.

- I (a) Bleeding of esophageal varices
 - (b) Portal hypertension
 - (c) Liver cirrhosis
 - (d) Hepatitis B

If there is more than one cause of death on a line of the certificate, it is possible to have more than one reported sequence. In the following example, four sequences are reported:

- [(a) Coma
 - (b) Myocardial infarction and cerebrovascular accident
 - (c) Atherosclerosis hypertension

The sequences are:

coma due to myocardial infarction due to atherosclerosis coma due to cerebrovascular accident due to atherosclerosis coma due to myocardial infarction due to hypertension coma due to cerebrovascular accident due to hypertension

General Principle

The General Principle states that when more than one condition is entered on the certificate, the condition entered alone on the lowest used line of Part I should be selected only if it could have given rise to all the conditions entered above it.

Selection Rules:

- Rule 1. If the General Principle does not apply and there is a reported sequence terminating in the condition first entered on the certificate, select the originating cause of this sequence. If there is more than one sequence terminating in the condition mentioned first, select the originating cause of the first-mentioned sequence.
- <u>Rule 2.</u> If there is no reported sequence terminating in the condition first entered on the certificate, select this first-mentioned condition.
- Rule 3. If the condition selected by the General Principle or by Rule I or Rule 2 is obviously a direct consequence of another reported condition, whether in Part I or Part II, select this primary condition.

Some considerations on selection rules:

In a properly completed certificate, the originating antecedent cause will have been entered alone on the lowest used line of Part I and the conditions, if any, that arose as a consequence of this initial cause will have been entered above it, one condition to a line in ascending causal order.

- I (a) Uremia
 - (b) Hydronephrosis
 - (c) Retention of urine
 - (d) Hypertrophy of prostate
- I (a) Bronchopneumonia
 - (b) Chronic bronchitis
- II Chronic myocarditis

In a properly completed certificate the General Principle will apply. However, even if the certificate has not been properly completed, the General Principle may still apply provided that the condition entered alone on the lowest used line of Part I could have given rise to all the conditions above it, even though the conditions entered above it have not been entered in the correct causal order.

(a) Generalized metastases(b) Bronchopneumonia(c) Lung cancer5 weeks3 days11 months

The General Principle does not apply when more than one condition has been entered on the lowest used line of Part I, or if the single condition entered could not have given rise to all the conditions entered above it. Guidance on the acceptability of different sequences is given at the end of the rules, but it should be borne in mind that the medical certifier's statement reflects an informed opinion about the conditions leading to death and about their interrelationships, and should not be disregarded lightly. Where the General Principle cannot be applied, clarification of the certificate should be sought from the certifier whenever possible, since the selection rules are somewhat arbitrary and may not always lead to a satisfactory selection of the underlying cause. Where further clarification cannot be obtained, however, the selection rules must be applied. Rule I is applicable only if there is a reported sequence, terminating in the condition first entered on the certificate. If such a sequence is not found, Rule 2 applies and the first-entered condition is selected.

The condition selected by the above rules may, however, be an obvious consequence of another condition that was not reported in a correct causal relationship with it; e.g., in Part II or on the same line in Part I. If so, Rule 3 applies and the originating primary condition is selected. It applies, however, only

when there is no doubt about the causal relationship between the two conditions; it is not sufficient that a causal relationship between them would have been accepted if the certifier had reported it. Examples of the General Principle and Selection Rules

General Principle

When more than one condition is entered on the certificate, select the condition entered alone on the lowest used line of Part I only if it could have given rise to all the conditions entered above it.

<u>Interpretations and Examples</u>

The General Principle is the rule under which the certifier's report is accepted using the following criteria in the order stated:

A. One condition is entered on the lowest used line and all the conditions entered above it must be entered in a "reported sequence" and there must be only one condition per line.

			Codes for Record
Ι	(a) Cerebral hemorrhage	1 mo	I619
	(b) Nephritis	6 mos	N059
	(c) Cirrhosis of liver	2 yrs	K746

<u>Select</u> cirrhosis of liver. This is a reported sequence. Each condition on the successive lines in Part I is an acceptable cause of the one entered on the line above it. The sequence is cerebral hemorrhage due to nephritis due to cirrhosis of liver.

B. Or it must be probable that the condition reported alone on the lowest used line could have given rise to all the conditions entered above it.

I	(a) Apoplexy with pneumonia	8 days	Codes for Record I64 J189
	(b) (c) Diabetes	3 yrs	F149
ΙΙ	Myocarditis	3 7.3	I514

<u>Select</u> diabetes. Diabetes can give rise to both conditions reported on I(a). Apoplexy is due to diabetes and pneumonia is due to diabetes.

			Codes for Record
Ι	(a) Congestive heart failure	1 yr	I500
	(b) Cerebral hemorrhage	2 days	I619
	(c) Chronic alcoholism	•	F102
ΙΙ	Large bowel obstruction		K566

<u>Select</u> chronic alcoholism. It is not necessary for the conditions on (a) and (b) to be causally related since the condition entered alone on (c) can give rise to both conditions. Congestive heart failure is due to chronic alcoholism and cerebral hemorrhage is due to chronic alcoholism.

Rule 1. Reported sequence terminating in the condition first entered on the certificate

If the General Principle does not apply and there is a reported sequence terminating in the condition first entered on the certificate, select the originating cause of this sequence. If there is more than one sequence terminating in the condition mentioned first, select the originating cause of the first-mentioned sequence.

Interpretations and Examples

		<u>Codes for Record</u>
Ι	(a) Pulmonary embolism	I269
	(b) Arteriosclerotic heart disease	I251
	(c) Influenza	J1110

<u>Select</u> arteriosclerotic heart disease (ASHD). The General Principle is not applicable because influenza cannot cause ASHD. The reported sequence terminating in the condition first entered on the certificate is pulmonary embolism due to arteriosclerotic heart disease.

	Codes for Record
(a) Bronchopneumonia	J180
(b) Cerebral infarction and	
hypertensive heart disease	I639 I119
	(b) Cerebral infarction and

<u>Select</u> cerebral infarction. The General Principle is not applicable since there are two conditions on the lowest used line in Part I. There are two reported sequences terminating in the condition first entered on the certificate; bronchopneumonia due to cerebral infarction, and bronchopneumonia due to hypertensive heart disease. The originating cause of the first-mentioned sequence is selected.

		Codes for Record
Ι	(a) Cerebral hemorrhage & hypostatic	I619 J182
	(b) pneumonia	
	(c) Prostate hypertrophy, diabetes	N40, E149

<u>Select</u> diabetes. The General Principle is not applicable since there are two conditions on the lowest used line. Cerebral hemorrhage is not due to prostate hypertrophy; therefore, diabetes is selected by Rule 1.

Rule 2. No reported sequence terminating in the condition first entered on the certificate

If there is no reported sequence terminating in the condition first entered on the certificate, select this first-mentioned condition.

Interpretations and Examples

		Codes for Record
Ι	(a) Pernicious anemia and	
	gangrene of foot	D510 R02
	(b) Atherosclerosis	1709

<u>Select</u> pernicious anemia. Neither the General Principle nor Rule 1 is applicable. Pernicious anemia due to atherosclerosis is not an acceptable sequence. There is a reported sequence, gangrene of foot due to atherosclerosis, but does not terminate in the condition first entered on the certificate.

		Codes for Record
Ι	(a) Rheumatic and atherosclerotic	
	heart disease	I099 I251

<u>Select</u> rheumatic heart disease. There is no reported sequence; both conditions are on the same line.

		Codes for Record
Ι	(a) Coronary occlusion	I219
	(b) Cerebrovascular disease	I679
	(c) HCVD, chronic bronchitis	I119 J42

<u>Select</u> coronary occlusion. Neither the General Principle nor Rule 1 is applicable. Since cerebrovascular disease is an unacceptable cause of coronary occlusion, or any other ischemic heart disease, there is no reported sequence terminating in the condition first entered on the certificate.

Rule 3. Direct sequel

If the condition selected by the General Principle or by Rule I or Rule 2 is obviously a direct consequence of another reported condition, whether in Part I or Part II, select this primary condition.

Abbreviations

The following abbreviations are used to identify different types of direct sequel code relationships:

DS: (Direct sequel) When the tentative underlying cause is considered a direct sequel of another condition on the certificate in Part I (must be on same or lower line as tentative underlying cause) or Part II, and the code for the other condition is preferred over the code for the tentative underlying cause.

DSC: (Direct sequel combination) When the tentative underlying cause is considered a direct sequel of another condition on the certificate in Part I (must be on same or lower line as tentative underlying cause) or Part II, and the codes for the tentative underlying cause and the other condition combine into a third code.

Assumed direct consequences of another condition

Kaposi sarcoma, Burkitt tumor and any other malignant neoplasm of lymphoid, hematopoietic, and related tissue, classifiable to C46.- or C81-C96, should be considered to be a direct consequence of HIV disease, where this is reported. No such assumption should be made for other types of malignant neoplasm.

Any infectious disease classifiable to A000-A310, A318-A427, A429-A599, A601-A70, A748-B001, B003-B004, B007, B009-B069, B080, B082-B085, B09-B199, B250-B279, B330-B349, B370-B49, B580-B64, B99 or J12-J18 should be considered to be a direct consequence of reported HIV disease. Enterocolitis due to *Clostridium difficile* should be assumed to be an obvious consequence of antibiotic therapy

Heart failure (I50.-) and unspecified heart disease (I519) should be considered an obvious consequence of other heart conditions.

Oesophageal varices (I85.-) should be considered an obvious consequence of liver diseases classifiable to B18.-, K70.-, K73.-, K74.-, and K76

Pulmonary edema (J81) should be considered an obvious consequence of heart disease (including pulmonary heart disease); of conditions affecting the lung parenchyma, such as lung infections, aspiration and inhalation, respiratory distress syndrome, high altitude, and circulating toxins; of conditions causing fluid overload, such as renal failure and hypoalbuminemia; and of congenital anomalies affecting the pulmonary circulation, such as congenital stenosis of pulmonary veins. Lobar pneumonia, unspecified (J18.1) should be considered an obvious consequence of dependence syndrome due to use of alcohol (F10.2). Pneumonia in J12-J18 should be considered an obvious consequence of conditions that impair the immune system. Pneumonia in J150-J156, J158-J159, J168, J180 and J182-J189 should be assumed to be an obvious consequence of wasting diseases (such as malignant neoplasm and malnutrition) and diseases causing paralysis (such as cerebral hemorrhage or thrombosis), as well as serious respiratory conditions, communicable diseases, and serious injuries. Pneumonia in J150-J156, J158-J159, J168, J180, J182-J189, J690, and J698 should be considered an obvious consequence of conditions that affect the process of swallowing. Pneumonia in J18.- (except lobar pneumonia) reported with immobility or reduced mobility should be coded to J18.2. Other common secondary conditions (such as pulmonary embolism, decubitus ulcer, and cystitis) should be considered an obvious consequence of wasting diseases (such as malignant neoplasm and malnutrition) and diseases causing paralysis (such as cerebral hemorrhage or thrombosis) as well as communicable diseases, and serious injuries. However, such secondary conditions should not be considered an obvious consequence of respiratory conditions.

Acidosis (E87.2); Other specified metabolic disorders (E88.8); Other mononeuropathies (G58.-); Polyneuropathy, unspecified (G62.9); Other disorders of peripheral nervous system (G64); amyotrophy not otherwise specified in Other primary disorders of muscles (G71.8), Disorder of autonomic nervous system, unspecified (G90.9), and Neuralgia and neuritis, unspecified (M79.2); Iridocyclitis (H20.9); Cataract, unspecified (H26.9); Chorioretinal inflammation, unspecified (H30.9); Retinal vascular occlusions (H34); Background retinopathy and retinal vascular changes (H35.0); Other proliferative retinopathy (H35.2); Retinal haemorrhage (H35.6); Retinal disorder, unspecified (H35.9); Peripheral vascular disease, unspecified (I73.9); Atherosclerosis of arteries of extremities (I70.2); Arthritis, unspecified (M13.9); Nephrotic syndrome (N03- N05); Chronic kidney disease (N18.-); Unspecified kidney failure (N19); Unspecified contracted kidney (N26); renal disease in Disorder of kidney and ureter, unspecified (N28.9) and Persistent proteinuria, unspecified (N39.1); Gangrene, not elsewhere classified

(R02); Coma, unspecified (R40.2); and Other specified abnormal findings of blood chemistry (R79.8) for acetonemia, azotemia, and related conditions should be considered an obvious consequence of Diabetes mellitus (E10-E14).

Embolism (any site) or any disease described or qualified as "embolic" may be assumed to be a direct consequence of venous thrombosis, phlebitis or thrombophlebitis, valvular heart disease, childbirth or any operation. However, there must be a clear route from the place where the thrombus formed and the place of the embolism. Thus, venous thrombosis or thrombophlebitis may cause pulmonary embolism. Thrombi that form in the left side of the heart (for example on mitral or aortic valves), or are due to atrial fibrillations, may cause embolism to the arteries of the body circulation. Similarly, thrombi that form around the right side heart valves (tricuspid and pulmonary valves) may give rise to embolism in the pulmonary arteries. Also, thrombi that form in the left side of the heart could pass to the right side if a cardiac septal defect is present.

Arterial embolism in the systemic circulation should be considered an obvious consequence of artrial fibrillation. When pulmonary embolism is reported due to atrial fibrillation, the sequence should be accepted. However, pulmonary embolism should not be considered an obvious consequence of atrial fibrillation.

Unspecified dementia (F03) and Alzheimer disease (G30.-) should be considered an obvious consequence of Down syndrome (Q90 .-).

Dementia without a mention of specified cause, should be considered a consequence of conditions that typically involve irreversible brain damage. However, when a specified cause is given, only a condition that may lead to irreversible brain damage should be accepted as cause of the dementia, even if irreversible brain damage is not a typical feature of the condition.

Any disease described as secondary should be assumed to be a direct consequence of the most probable primary cause entered on the certificate.

Secondary or unspecified anemia, malnutrition, marasmus or cachexia may be assumed to be a consequence of any malignant neoplasm, paralytic disease, or disease which limits the ability to care for oneself, including dementia and degenerative diseases of the nervous system.

Any pyelonephritis may be assumed to be a consequence of urinary obstruction from conditions such as hyperplasia of prostate or ureteral stenosis.

Nephritic syndrome may be assumed to be a consequence of any streptococcal infection (scarlet fever, streptococcal sore throat, etc).

Acute renal failure should be assumed as an obvious consequence of a urinary tract infection, provided that there is no indication that the renal failure was present before the urinary tract infection. Dehydration should be considered an obvious consequence of any intestinal infectious disease. Primary atelectasis of newborn (P28.0) should be considered an obvious consequence of congenital kidney conditions (Q60, Q61.0-Q61.1, Q61.3-Q61.9, Q62.1, Q62.3, Q62.4), premature rupture of membranes (P01.1), and oligohydramnios (P01.2).

Fetus and newborn affected by premature rupture of membranes or oligohydramnios (P01.1-P01.2) should be assumed to be a direct consequence of congenital kidney conditions (Q60, Q61.0-Q61.1, Q61.3-Q61.9, Q62.1, Q62.3, Q62.4).

An operation on a given organ should be considered a direct consequence of any surgical condition (such as malignant tumor or injury) of the same organ reported anywhere on the certificate.

Hemorrhage should be considered an obvious consequence of anticoagulant poisoning or overdose. However, hemorrhage should not be considered an obvious consequence of anticoagulant therapy without mention of poisoning or overdose. Gastric hemorrhage should be considered an obvious consequence of steroid, aspirin, and non-steroidal anti-inflammatory drugs (NSAIDs).

Mental Retardation should be considered an obvious consequence of perinatal conditions in P00-P04 (Fetus and newborn affected by maternal factors and by complications of pregnancy, labor and delivery), P05 (Slow fetal growth and fetal malnutrition), P07 (Disorders related to short gestation and low birth weight, not elsewhere classified), P10 (Intracranial laceration and hemorrhage due to birth injury), P11.0 (Cerebral edema due to birth injury), P11.1 (Other specified brain damage due to birth injury), P11.2 (Unspecified brain damage due to birth injury), P11.9 (Birth injury to central nervous system,

unspecified), P15.9 (Birth injury, unspecified), P20 (Intrauterine hypoxia), P21 (Birth asphyxia), P35 (Congenital viral disease), P37 (Other congenital infectious and parasitic diseases), P52 (Intracranial nontraumatic hemorrhage of fetus and newborn), P57 (Kernicterus), P90 (Convulsions of newborn) and P91 (Other disturbances of cerebral status of newborn).

Interpretations and examples

Rule 3 is applicable when the condition selected by the General Principle, Rule 1, or Rule 2 is obviously the result of another condition reported on the same line, on a lower line in Part I, or in Part II. It applies only when there is no doubt about the causal relationship between the two conditions; it is not sufficient that a causal relationship between them would have been accepted if the certifier had reported it. If the selected cause is considered a direct sequel of two or more conditions on the record, the priority order for re-selection is from left to right, (1) on the same line, (2) on a lower line in Part I, and (3) in Part II. Conditions reported above the selected cause are not considered in the application of Rule 3. For assistance in determining whether a selected condition is a direct sequel of another, refer to Part 2c, ICD-10 ACME Decision Tables for Classifying Underlying Causes of Death, 2017. The symbol "DS" identifies Direct Sequel, and the symbol "DSC" identifies Direct Sequel Combination.

		Codes for Record
Ι	(a) Bronchopneumonia	J180
	(b) Congestive heart failure and	I500 I050
	(c) mitral stenosis	

<u>Select</u> mitral stenosis. Congestive heart failure, selected by Rule 1, is considered a direct seguel of mitral stenosis.

		Codes for Record
Ι	(a) Cardiac arrest	I469
	(b) Gastric hemorrhage	K922
	(c)	
II	Gastric ulcer	K259

<u>Select</u> gastric ulcer, chronic or unspecified with hemorrhage (K254). The hemorrhage is considered a direct sequel (DSC) of the gastric ulcer and combines gastric ulcer with gastric hemorrhage.

Complications of surgery

Certain conditions that are common postoperative complications can be considered as direct sequels to an operation unless the surgery is stated to have occurred 28 days or more before death. Use Rule 3 for the complications listed below:

Acute renal failure

Aspiration

Atelectasis

Bacteremia

Cardiac arrest (any I469)

Disseminated intravascular coagulopathy (DIC)

Embolism (any site)

Gas gangrene

Hemolysis, hemolytic infection

Hemorrhage NOS

Infarction (any site)

Infection NOS

Occlusion (any site)

Phlebitis (any site)

Phlebothrombosis (any site)

Pneumonia (J120-J168, J180-J189, J690, J698)

Pneumothorax

Pulmonary insufficiency

Renal failure (acute) NOS

Septicemia (any A400-A419)

Shock (R570-R579)

Thrombophlebitis (any site)

Thrombosis (any site)

Consider **Peritonitis or Intestinal obstruction (K560-K567)** to be a direct sequel of abdominal or pelvic surgery unless surgery is stated to have occurred 28 days or more before death.

Consider **Hemorrhage of a site or Fistula of site(s)** to be a direct sequel of surgery of same site or region unless surgery is stated to have occurred 28 days or more before death.

Consider **Adhesions** to be a direct sequel of **surgery regardless of date of surgery**.

Codes for Record

I (a) Mesenteric thrombosis

K918

(b)

(c)

II Colectomy for cancer of sigmoid

Y836 C187

<u>Code to</u> cancer of sigmoid (C187). Thrombosis is a common post-operative complication and the surgery is not stated to have occurred 28 days or more before death.

Codes for Record

I (a) Coronary thrombosis

I219

(b)

(c)

II Removal of gallbladder (gallstones)

2 months ago

K802

<u>Code to</u> coronary thrombosis (I219). The operation is stated to have occurred more than 28 days before death.

Codes for Record

I (a) Renal failure

N19

(b)

(c) Adhesions
II Surgery - for diverticulitis

K918 Y839 K579

<u>Code to</u> diverticulitis K579, the condition necessitating surgery.

Modification of the selected cause

The selected cause of death is not necessarily the most useful and informative condition for tabulation. For example, if senility or some generalized disease such as hypertension or atherosclerosis has been selected, this is less useful than if a manifestation or result of aging or disease had been chosen. It may sometimes be necessary to modify the selection to conform with the requirements of the Classification, either for a single code for two or more causes jointly reported or for preference for a particular cause when reported with certain other conditions.

The modification rules that follow are intended to improve the usefulness and precision of mortality data and should be applied after selection of the originating antecedent cause. The interrelated processes of selection and modification have been separated for clarity.

Some of the modification rules require further application of the selection rules, which will not be difficult for experienced coders, but it is important to go through the process of selection, modification and, if necessary, re-selection.

After application of the modification rules (A-F), selection Rule 3 should be reapplied.

The modification rules

Rule A. Senility and other ill-defined conditions

Rule B. Trivial conditions

Rule C. Linkage Rule D. Specificity

Rule E. Early and late stages of disease

Rule F. Seguela

Rule A. Senility and other ill-defined conditions

Where the selected cause is ill-defined and a condition classified elsewhere is reported on the certificate, reselect the cause of death as if the ill-defined condition had not been reported, except to take account of that condition if it modifies the coding.

The following conditions are regarded as ill-defined:

I461 (Sudden cardiac death, so described)

I469 (Cardiac arrest, unspecified)

1959 (Hypotension, unspecified)

199 (Other and unspecified disorders of circulatory system)

J960 (Acute respiratory failure)

J969 (Respiratory failure, unspecified)

P285 (Respiratory failure, newborn)

R00-R94 or R96-R99 (Symptoms, signs and abnormal clinical and laboratory findings, not elsewhere classified). Note that R95 (Sudden infant death) is not regarded as ill-defined.

Abbreviations

The following abbreviations are used when coding senility and other ill-defined conditions:

IDDC: (Ill-defined due to combination) When the tentative underlying cause is an ill-defined condition in the due to position to another condition, and the codes for the tentative underlying cause and the other condition combine into a third code.

SENMC: (Senility *with mention of* combination) When the tentative underlying cause is senility (R54), and is reported *with mention of* another condition on the certificate, and the codes for the tentative underlying cause and the other condition combine into a third code.

SENDC: (Senility due to combination) When the tentative underlying cause is senility (R54) and is reported in a due to position to another condition, and the codes for the tentative underlying cause and the other condition combine into a third code.

Interpretation and Examples

		Codes for Record
Ι	(a) Senility and hypostatic pneumonia	R54 J182
	(b) Rheumatoid arthritis	M069

<u>Code to</u> rheumatoid arthritis (M069). Senility, selected by Rule 2, is ignored and the General Principle applied.

		<u>Codes for Record</u>
Ι	(a) Anemia	D649
	(b) Splenomegaly	R161

<u>Code to</u> splenomegalic anemia (D648). Splenomegaly, selected by the General Principle, is ignored by Rule A. Anemia, reselected by the General Principle, is modified by the ill-defined cause. The Modification Table E entry R161 is identified as IDDC "maybe" with anemia D649. The reporting on this certificate satisfies the maybe reason defined in Table F, Reasons for Ambivalent Relationships in Modification Table, and the modification is made.

т	(a) Myocardial degeneration and	Codes for Record
1	(a) Myocardial degeneration and	I515 J439
	(b) emphysema	
	(c) Senility	R54
	(C) Serility	NJT

<u>Code to</u> myocardial degeneration (I515). Senility, selected by the General Principle, is ignored and Rule 2 applied.

		Codes for Record
Ι	(a) Cough and hematemesis	R05 K920

<u>Code to</u> hematemesis (K920). Cough, selected by Rule 2, is ignored.

Codes for Record J189 R02 I639

I (a) Terminal pneumonia(b) Spreading gangrene and

(c) cerebrovascular infarction

<u>Code to</u> cerebrovascular infarction (I639). Gangrene, selected by Rule 1, is ignored and the General Principle is applied.

Rule B. Trivial conditions

(A) Where the selected cause is a trivial condition unlikely to cause death (see Table H in the 2c ACME Decision Tables) and a more serious condition (any condition except an ill-defined or another trivial condition) is reported, reselect the underlying cause as if the trivial condition had not been reported.

Codes for Record

I (a) Dental caries K029
II Diabetes E149

<u>Code to</u> diabetes (E149). Dental caries, selected by the General Principle, is ignored.

Codes for Record

I (a) Ingrowing toenail and acute renal failure

L600 N179

<u>Code to</u> acute renal failure (N179). Ingrowing toenail, selected by Rule 2, is ignored.

(B) If the death was the result of an adverse reaction to treatment of the trivial condition, select the adverse reaction.

Codes for Record

I (a) Intraoperative hemorrhage

T810 Y600

(b) Tonsillectomy

(c) Hypertrophy of tonsils

J351

<u>Code to</u> hemorrhage during surgical operation (Y600). Code to the adverse reaction to treatment of the hypertrophy of tonsils, selected by General Principle.

		<u>Codes for Record</u>
I	(a) Acute renal failure	N179
	(b) Aspirin taken for	Y451
	(c) Migraines	G439

<u>Code to</u> acute renal failure (N179), the adverse reaction to the drug taken for treatment of a trivial condition. The external cause code for the drug is not used as the underlying cause since the adverse reaction is not classifiable to Chapter XIX.

(C) When a trivial condition is reported as causing any other condition, the trivial condition is not discarded (i.e. Rule B is not applicable).

		Codes for Record
Ι	(a) Septicemia	A419
	(b) Impetigo	L010

<u>Code to</u> impetigo (L010). The trivial condition selected by the General Principle is not discarded since it is reported as the cause of another condition.

		Codes for Record
Ι	(a) Respiratory insufficiency	R068
	(b) Upper respiratory infection	Ј069

<u>Code to</u> upper respiratory infection (J069). The trivial condition selected by the General Principle is not discarded since it is reported as the cause of another condition.

Rule C. Linkage

Where the selected cause is linked by a provision in the Classification or in the notes for use in underlying cause mortality coding with one or more of the other conditions on the certificate, code the combination.

Where the linkage provision is only for the combination of one condition specified as due to another, code the combination only when the correct causal relationship is stated or can be inferred from application of the selection rules.

Where a conflict in linkages occurs, link with the condition that would have been selected if the cause initially selected had not been reported. Make any further linkage that is applicable.

Interpretations and Examples

Linkage is the assignment of a preference or combination code for two or more jointly reported causes of death in accordance with a provision in the ICD. The provision may be for linking one condition *with mention of* the other, or for linking one condition when reported as "due to" the other.

Guideline notes and instruction for applying the mandatory international linkages are listed in category order, Volume 2, Second Edition, pages 53-70. They have been repeated in this manual along with other

preferences and instructions pertinent to coding practices in the United States. In addition, the codes for specific linkages are contained in Part 2c, Modification Table (Table E). These decision tables present the linkages as described below for use in classifying the underlying cause of death.

Application of the linkage rule, as with the use of all other international rules for determining the underlying cause of death, must be carried out in a sequential step-by-step process to comply with the intention of ICD and to achieve standardization of data. This is particularly essential in the linkage rule. It is the most complex step in determining the underlying cause of death and is used more than any other modification rule.

The following abbreviations identify the linkages in Part 2c, Modification Table (Table E):

LMP: (Linkage *with mention of* preference) is used when another condition is preferred over the selected underlying cause regardless of the placement of either of the two conditions on the record.

LMC: (Linkage *with mention of* combination) is used when the selected underlying cause and another condition link to become a combination code regardless of the placement of either of the two conditions on the record.

LDP: (Linkage "due to" preference) is used when another condition stated as "due to" the selected underlying cause is preferred.

LDC: (Linkage "due to" combination) is used when the selected underlying cause is merged with another condition stated as "due to" the selected underlying cause into a combination code.

Placement of Condition for "due to" Linkages

Placement of the conditions on the record is of paramount importance in determining when "due to" linkages (LDP, LDC) may be made. For this purpose, the following criteria are to be applied. If the General Principle is applied, every condition on every line above it is considered to have a "due to" relationship with the selected underlying cause. If Rule 1 is applied, only the conditions on the next higher line are in "due to" relationship with the selected underlying cause.

Situation 1: One linkage on the record

This is the most straightforward kind of linkage wherein the selected underlying cause links with only one other condition on the record through any one of the four types of linkages.

		<u>Codes for Record</u>
Ι	(a) Coronary thrombosis	I219
	(b) Old myocardial degeneration	I515
	(c) Arteriosclerotic heart disease	I251
ΙΙ	Hypertension, arteriosclerosis	I10 I709

<u>Code to</u> coronary thrombosis (I219). Arteriosclerotic heart disease, selected by the General Principle, links (LMP) with coronary thrombosis.

		Codes for Record
Ι	(a) Emphysema	J439
	(b)	
	(c) Bronchitis	J 4 0
II	Cerebral arteriosclerosis	I672

<u>Code to</u> other specified chronic obstructive pulmonary disease (J448). Bronchitis, selected by the General Principle, links (LMC) with emphysema into a combination code of J448.

I (a) Bronchopneumonia J180
(b) Heart disease I519
(c) Hypertension and arteriosclerosis I10 I709

<u>Code to</u> hypertensive heart disease without (congestive) heart failure (I119). Hypertension, selected by Rule 1, links (LDC) in "due to" position with heart disease into a combination code.

		Codes for Record
Ι	(a) Thrombotic mesenteric infarction	K550
	(b) Arteriosclerosis	I709

<u>Code to</u> acute vascular disorder of intestine (K550). Arteriosclerosis, selected by the General Principle, links (LDP) in "due to" position with mesenteric infarction.

Situation 2: Two or more concurrent linkages (conflict in linkage)

When the selected underlying cause links with more than one condition on the record, a conflict in linkage exists. When there is a conflict, linkage is with the condition that would have been selected if the selected cause had not been reported. Therefore, prefer a linkage in Part I over one in Part II. If the conflict is in Part I, reapply the selection rules as though the selected cause had not been reported. If the reselected cause is one of the linkage conditions, make this linkage. If the reselected cause is not one of the linkage conditions, again apply the selection rules as though the initially selected and reselected causes had not been reported. Continue this process until a reselected cause is one of the conditions to which the initially selected underlying cause links. Then link the initially selected underlying cause to that condition.

		Codes for Record
Ι	(a) Stroke	I64
	(b) Hypertension	I10
II	CAD	I251

<u>Code to</u> stroke (I64). Hypertension selected by General Principle links (LMP) with stroke and also links (LMP) with coronary artery disease. Even though hypertension links with two conditions, a linkage in Part I is preferred over one in Part II.

- I (a) CVA
 - (b) Aortic aneurysm
 - (c) Arteriosclerosis

Codes for Record	Linkage Record
I (a) I64	I64
(b) I719	I719
(c) I709	

Code to Aortic aneurysm (I719).

Arteriosclerosis, selected by the General Principle, links (LDP) in "due to" position with aortic aneurysm and also links (LMP) with mention of CVA.

The linkage record is constructed and the selection rules applied. Aortic aneurysm would have been selected by the General Principle and is, therefore, the condition that is preferred.

- I (a) Cardiac arrest and pneumonia
 - (b) Cerebrovascular accident, ischemic heart disease
 - (c) Arteriosclerosis

II Hypertension and contracted kidney

<u>Codes for Record</u> <u>Linkage Re</u>	
I (a) I469 J189	I469 J189
(b) I64 I259	I64 I259
(c) I709	
II I10 N26	I10 N26

Code to cerebrovascular accident (I64).

Arteriosclerosis, selected by the General Principle, links (LMP) with cerebrovascular accident; (LMP) with ischemic heart disease; and (LMP) with hypertension.

The linkage record is constructed, consisting of all conditions except the selected underlying cause and the selection rules are reapplied to the linkage record. Cerebrovascular accident would have been selected by Rule 1 and is thus identified as the condition to be linked with the initially selected cause.

- I (a) Pneumonia
 - (b) Congestive heart failure, chronic myocarditis
 - (c) Hypertension and arteriosclerosis

Codes for Record	<u>Linkage Record</u>	
I (a) J189	J189	
(b) I500 I514	I500 I514	
(c) I10 I709	I709	

<u>Code to</u> hypertensive heart disease with (congestive) heart failure (I110) Hypertension, selected by Rule 1, links (LDC) in "due to" position with congestive heart failure and also links (LDC) in "due to" position with the term chronic myocarditis.

Construct the linkage record with all conditions except the selected underlying cause of death and apply the selection rules to this record.

Reselect arteriosclerosis. Since this is not one of the linkage conditions, the selection rules are reapplied. Select congestive heart failure (I500). Congestive heart failure is identified as the condition to be linked with the initially selected underlying cause into the combination code I110.

Situation 3: Further linkage

After initial linkage is made, the preferred condition or combination category may further link with another condition on the record to create a sequence of linkages.

		Codes for Record
Ι	(a) Pneumonia, hypertension	J189 I10
	(b) Arteriosclerosis & renal sclerosis	I709 N26
	(c) Cancer of lung	C349

<u>Code to</u> hypertensive renal disease (I129). Arteriosclerosis, selected by Rule 1, links (LMP) with hypertension. Hypertension further links (LMC) with renal sclerosis into a combination code of I129.

		Codes for Record
Ι	(a) Ventricular aneurysm	I253
	(b) Hypertensive heart disease	I119
	(c) Chronic renal failure	N189

<u>Code to</u> aneurysm of heart (I253). Chronic renal failure, selected by the General Principle, links (LMC) with hypertensive heart disease into a combination code of I131, hypertensive heart and renal disease with renal failure. This combination (I131) further links (LMP) with ventricular aneurysm (I253).

- I (a) Heart and renal failure
 - (b) Renal atrophy
 - (c) Arteriosclerosis and hypertension

Codes for Record		<u>Linkage Record</u>
Ι	(a) I509 N19	I509 N19
	(b) N26	N26

<u>Code to</u> hypertensive heart and renal disease with both (congestive) heart failure and renal failure (I132). Arteriosclerosis, selected by Rule 1, links (LMP) with hypertension, (LMP) with heart failure, and (LDC) in "due to" position with renal atrophy. This is a conflict in linkage; therefore, construct the linkage record consisting of all conditions except the selected underlying cause and apply the selection rules to this linkage record.

Since hypertension would have been selected by the General Principle, it is thus identified as the condition to be linked. Make this linkage (---I709---LMP I10). Conditions classifiable to I10 further link (LMC) with renal atrophy and (LDC) in "due to" position with heart failure, and (LMC) with renal failure. This conflict in linkage requires that a second linkage record be constructed.

Linkage Record

- I (a) I509, N19
 - (b) N26
 - (c)

Apply the selection rules to the new linkage record. Renal atrophy would have been selected by the General Principle and is identified as the term to be linked with hypertension into the combination code of I129. This further links (LDC) with heart failure into the combination code of I130 and further links (LMC) with the renal failure into the combination code of I132 by continuing to apply the "conflict in linkage rule."

Rule D. Specificity

Where the selected cause describes a condition in general terms and a term that provides more precise information about the site or nature of this condition is reported on the certificate, prefer the more informative term. This rule will often apply when the general term becomes an adjective, qualifying the more precise term.

The following abbreviations identify selected levels of specificity:

SMP: (Specificity *with mention of* preference) When the tentative underlying cause describes a condition in general terms, and a condition which provides more precise information about the site or nature of this condition is reported anywhere on the certificate, and the code for the more precise condition is preferred over the code for the tentative underlying cause.

SMC: (Specificity *with mention of* combination) When the tentative underlying cause describes a condition in general terms, and a condition which provides more precise information about the site or nature of this condition is reported anywhere on the certificate, and the codes for the tentative underlying cause and the other condition combine into a third code.

SDC: (Specificity due to combination) When the tentative underlying cause is reported in the due to position to another condition, and can be regarded as an adjective modifying this condition, and the codes for the tentative underlying cause and the other conditions combine into a third code.

Codes for Record

I (a) Cerebral thrombosis I633 (b) CVA I64

<u>Code to</u> cerebral thrombosis (I633). Cerebrovascular accident selected by the General Principle, is considered a general term and cerebral thrombosis is preferred as the more informative term.

Codes for Record

I (a) Meningitis G039 (b) Tuberculosis A1690

<u>Code to</u> tuberculous meningitis (A170). The conditions are stated in the correct causal relationship.

Code for Record

113

I (a) Pneumonia

(b) Pneumococcus

<u>Code to</u> pneumococcal pneumonia (J13). Since an infection is reported due to a specific organism, use the organism on (b) to modify the infection on (a).

Refer to Section III, J, 6 for further instructions regarding organisms and infections.

Conflict in Specificity

When there are two or more conditions on the certificate to which the specificity rule applies, reapply the selection rules as though the general term had not been reported. If the reselected condition is not one of the more specified conditions to which

Rule D applies, again apply the selection rules as though the general term and the reselected condition had not been reported. Continue this reselection process until the reselected condition is one of the more specified terms that would take preference over the general term. After the more specified condition has been identified, any applicable linkage (Rule C) may be made.

Codes for Record

I (a) Pulmonary fibrosis J841

(b) Chronic lung disease and J9840 J439

(c) emphysema

<u>Code to</u> emphysema (J439). Chronic lung disease is selected by Rule 1. Both emphysema and pulmonary fibrosis are more specified lung diseases. Emphysema would have been selected if chronic lung disease

had not been mentioned and is, therefore, identified as the condition that would take preference.

		Codes for Record
Ι	(a) Urinary tract obstruction	N139
	(b) Kidney stones	N200
	(c) Renal disease	N289

<u>Code to</u> calculus of kidney (N200). Renal disease (N289) is selected by the General Principle. Both urinary tract obstruction and kidney stones are specified renal diseases. Kidney stones (N200) would have been selected if renal disease had not been reported and is, therefore, the preferred condition.

Rule E. Early and late stages of disease

Where the selected cause is an early stage of a disease and a more advanced stage of the same disease is reported on the certificate, code to the more advanced stage. This rule does not apply to a "chronic" form reported as due to an "acute" form unless the classification gives special instructions to that effect.

		Codes for Record
Ι	(a) Tertiary syphilis	A529
	(b) Primary syphilis	A510

<u>Code to</u> tertiary syphilis (A529), a more advanced stage of syphilis.

		Codes for Record
Ι	(a) Eclampsia during pregnancy	O150
	(b) Pre-eclampsia	O149

<u>Code to</u> eclampsia in pregnancy (O150), a more advanced stage of pre-eclampsia.

		Codes for Record
Ι	(a) Chronic myocarditis	I514
	(b) Acute myocarditis	I409

<u>Code to</u> acute myocarditis (I409). Acute myocarditis is selected by the General Principle. No "special instruction" is given to prefer chronic myocarditis over acute myocarditis.

		Codes for Record
Ι	(a) Chronic nephritis	N039

N009

<u>Code to</u> chronic nephritis, unspecified (N039). Chronic nephritis is preferred when it is reported as secondary to acute nephritis. The General Principle and linkage are applicable.

Rule F. Sequela

Where the selected cause is an early form of a condition for which the Classification provides a separate "Sequela of ..." category, and there is evidence that death occurred from residual effects of this condition rather than from those of its active phase, code to the appropriate "Sequela of ..." category.

"Sequela of ..." categories are as follows:

categories are	s do ronovio.
B90	Sequela of tuberculosis
B91	Sequela of acute poliomyelitis
B92	Sequela of leprosy
B94	Sequela of other and unspecified infectious and parasitic
	diseases
E64	Sequela of malnutrition and other nutritional deficiencies
E68	Sequela of hyperalimentation
G09	Sequela of inflammatory diseases of central nervous system
I69	Sequela of cerebrovascular disease
O97	Death from sequela of obstetric causes
Y85-Y89	Sequela of external causes

NOTE: When conditions in categories A000-A310, A318-A427, A429-A599, A601-A70, A748-B001, B003-B004, B007, B009-B069, B080, B082-B085, B09-B199, B25-B279, B330-B349, B370-B49, B58-B64, B99 are mentioned on the record with HIV (B20-B24, R75), do not consider the infectious or parasitic condition as a sequela.

Interpretations and Examples

These sequela categories are to be used for underlying cause mortality coding to indicate that death resulted from late (residual) effects of a given disease or injury rather than during the active phase. Rule F applies in such circumstances.

B90.- Sequela of tuberculosis

Use these subcategories for the classification of tuberculosis (conditions in A162-A199) if:

(a) A statement of a late effect or sequela of the tuberculosis is reported.

Codes for Record

I (a) Calcification lung J984 (b) Sequela of pulmonary tuberculosis B909

<u>Code to</u> sequela of pulmonary tuberculosis (B909) since "sequela of" is stated.

(b) The tuberculosis is stated to be ancient, arrested, by history, cured, healed, history, history of, inactive, old, quiescent, or remote, whether or not the residual (late) effect is specified, unless there is evidence of active tuberculosis.

Code for Record

I (a) Arrested pulmonary tuberculosis

B909

<u>Code to</u> arrested pulmonary tuberculosis (B909), since there is no evidence of active tuberculosis.

(c) When there is evidence of active and inactive (arrested, by history, cured, healed, history, history of, old, quiescent) tuberculosis of different sites, consider as active or inactive tuberculosis as stated.

Codes for Record

I (a) Acute miliary tuberculosis A190

(b) of bone 6 mos

II Old pulmonary tuberculosis B909

<u>Code to</u> active acute miliary tuberculosis of bone (A190) as selected by the General Principle. Evidence of inactive tuberculosis of a different site does not change the status of the active tuberculosis.

(d) When there is evidence of active and inactive (arrested, by history, cured, healed, history, history of, old, quiescent) tuberculosis of the same site, consider as active tuberculosis.

I (a) Recurrent pulmonary tuberculosis
(b) Old pulmonary tuberculosis

Codes for Record
A162
A162

(c)

<u>Code to</u> active pulmonary tuberculosis (A162). Evidence of inactive and active tuberculosis of the same site is coded to active tuberculosis of the site.

NOTE: Do not use duration to code sequela of tuberculosis.

		Codes for Record
I	(a) Respiratory failure	J969
	(b) Pneumonia	J189

(c) Pulmonary tuberculosis 2 years A162 <u>Code to pulmonary tuberculosis</u> (A162). Do not use duration of the tuberculosis to code the tuberculosis as seguela. **B91- Sequela of acute poliomyelitis** Use this category for the classification of poliomyelitis (conditions in A800-A809) if: A statement of a late effect or sequela of the poliomyelitis is reported. Code for Record (a) Sequela of acute poliomyelitis B91 Code to sequela of poliomyelitis (B91) as indexed. A chronic condition or a condition with a duration of one year or more that was due to poliomyelitis is reported. Codes for Record G839 (a) Paralysis 1 year (b) Acute poliomyelitis B91 <u>Code to</u> sequela of poliomyelitis (B91), since the paralysis has a duration of 1 year. The poliomyelitis is stated to be by history, history, history of, old, or the interval between onset of the poliomyelitis and death is indicated to be one year or more whether or not the residual (late) effect is specified. Code for Record (a) Old polio B91 Code to old polio (B91). The poliomyelitis is not stated to be acute or active and the interval

(d) The poliomyelitis is not stated to be acute or active and the interval between the onset of the poliomyelitis and death is not reported.

Code for Record

I (a) Poliomyelitis

B91

(b)

(c)

<u>Code to</u> sequela of poliomyelitis (B91) since the poliomyelitis is not stated to be acute or active and there is no duration reported.

Codes for Record

I (a) Poliomyelitis with

B91 G839

(b) paralysis

<u>Code to</u> sequela of poliomyelitis (B91) since the poliomyelitis is not stated to be acute or active and there is no duration reported.

B92 Seguela of leprosy

Use this category for the classification of leprosy (conditions in A30) if:

- (a) A statement of a late effect or sequela of the leprosy is reported.
- (b) A chronic condition or a condition with a duration of one year or more that was due to leprosy is reported.

B94.0Sequela of trachoma

Use this subcategory for the classification of trachoma (conditions in A710-A719) if:

(a) A statement of a late effect or sequela of the trachoma is reported.

Code for Record

I (a) Late effects of trachoma

B940

(b) The trachoma is stated to be healed or inactive, whether or not the residual (late) effect is specified.

Code for Record

I (a) Healed trachoma

B940

Code to sequela of trachoma (B940) since it is stated "healed."

(c) A chronic condition such as blindness, cicatricial entropion or conjunctival scar that was due to the trachoma is reported unless there is evidence of active infection.

Codes for Record

I (a) Conjunctival scar

H112

(b) Trachoma

B940

<u>Code to</u> sequela of trachoma (B940) since it caused the chronic condition, conjunctival scar, and there is no evidence of active infection.

B94.1Sequela of viral encephalitis

Use this subcategory for the classification of viral encephalitis (conditions in A830-A839, A840-A849, A850-A858, A86) if:

(a) A statement of a late effect or sequela of the viral encephalitis is reported.

Code for Record

I (a) Late effects of viral encephalitis

B941

Code to sequela of viral encephalitis (B941) as indexed.

(b) A chronic condition or a condition with a duration of one year or more that was due to the viral encephalitis is reported.

Codes for Record

I (a) Chronic brain syndrome

F069

(b) Viral encephalitis

B941

<u>Code to</u> sequela of viral encephalitis (B941), since a resultant chronic condition is reported.

(c) The viral encephalitis is stated to be ancient, by history, history, history of, old, remote, or the interval between onset of the viral encephalitis and death is indicated to be one year or more whether or not the residual (late) effect is specified.

Code for Record

I (a) St. Louis encephalitis

1 yr

B941

<u>Code to</u> sequela of viral encephalitis (B941), since a duration of 1 year is reported.

Code for Record

I (a) Old viral encephalitis

B941

Code to sequela of viral encephalitis (B941), since it is stated "old."

(d) Brain damage, CNS damage, cerebral fungus, epilepsy, hydrocephalus, mental retardation, paralysis (G810-G839) is reported due to the viral encephalitis.

Codes for Record

I (a) Paralysis

G839

(b) Viral encephalitis

B941

<u>Code to</u> sequela of viral encephalitis (B941) since paralysis is reported due to viral encephalitis.

B94.2Sequela of viral hepatitis

Use this category for the classification of viral hepatitis (conditions in B150-B199) if: A statement of a late effect or sequela of the viral hepatitis is reported.

B94.8 Sequela of other specified infectious and parasitic diseases

B94.9 Sequela of unspecified infectious and parasitic diseases

Use B948 for the classification of specified infectious and parasitic diseases (conditions in A000-A099, A200-A289, A310-A70, A740-A799, A811-A829, A870-B09, B250-B89)

AND

Use B949 for the classification of only the terms "infectious disease NOS" and "parasitic disease NOS" if:

- (a) A condition that is stated to be a late effect or sequela of the infectious or parasitic disease is reported.
- (b) The infectious or parasitic disease is stated to be ancient, arrested, by history, cured, healed, history, history of, inactive, old, quiescent, or remote, whether or not the residual (late) effect is specified, unless there is evidence of activity of the disease.
- (c) A chronic condition or a condition with a duration of one year or more that was due to the infectious or parasitic disease is reported.

I (a) Reye syndrome 1 yr. G937
(b) Chickenpox B948

<u>Code to</u> sequela of other specified infectious and parasitic diseases (B948) since chickenpox caused a condition with a duration of one year or more.

I (a) Chronic brain syndrome F069
(b) Meningococcal encephalitis B948

<u>Code to</u> sequela of other specified infectious and parasitic diseases (B948) since the infectious disease caused a chronic condition.

(d) There is indication that the interval between onset of the infectious or parasitic disease and death was one year or more, whether or not the residual (late) effect is specified.

E640-E649 Sequela of malnutrition and other nutritional deficiencies

Use Sequela Code	For Categories
E640	E40-E46
E641	E500-E509
E642	E54
E643	E550-E559
E648	E51-E53
	E56-E60
	E610-E638
E649	E639

Use these subcategories for the classification of malnutrition and other nutritional deficiencies (conditions in E40-E639) if:

(a) A statement of a late effect or sequela of malnutrition and other nutritional deficiencies is reported.

Codes for Record

I469

I (a) Cardiac arrest

(b) Seguela of malnutrition E640

<u>Code to</u> sequela of protein-energy malnutrition (E640) since I(b) is stated as "sequela of."

(b) A condition with a duration of one year or more is qualified as rachitic or that was due to rickets is reported.

Codes for Record

I (a) Thyroid disorder 3 years E079 (b) Rickets E643

<u>Code to</u> sequela of rickets (E643) since rickets caused a condition with a duration of one year or more.

E68 Sequela of hyperalimentation

Use this category for the classification of hyperalimentation (conditions in E67 and hyperalimentation NOS in R632) if:

- (a) A statement of a late effect or sequela of the hyperalimentation is reported.
- (b) A condition with a duration of one year or more that was due to hyperalimentation is reported.

G09 Sequela of inflammatory diseases of central nervous system

Use this category for the classification of intracranial abscess or pyogenic infection (conditions in G000-G009, G030-G049, G060-G069, G08) if:

- (a) A statement of a late effect or sequela of the condition in G000-G009, G030-G049, G060-G069, G08 is reported.
- (b) A condition with a duration of one year or more that was due to the condition in G000-G009, G030-G049, G060-G069, G08 is reported.
- (c) The condition in G000-G009, G030-G049, G060-G069, G08 is stated to be ancient, by history, history of, old, remote, or the interval between onset of this condition and death is indicated to be one year or more, whether or not the residual (late) effect is specified.

Codes for Record

(a) Compression of brain G935 (b) Old cerebral abscess G09 Code to sequela of cerebral abscess since stated as old.

(d) Brain damage, CNS damage, cerebral fungus, epilepsy, hydrocephalus, mental retardation, paralysis (G810-G839) is reported due to a condition in G000-G009, G030-G049, G060-G069, G08.

Codes for Record

I (a) Hydrocephalus G919 (b) Meningitis G09

<u>Code to</u> sequela of inflammatory diseases of CNS (G09) since meningitis (G039) is reported as causing hydrocephalus.

1690-1698 Sequela of cerebrovascular disease

Use this category for the classification of cerebrovascular disease (conditions in I600-I6400, I670-I671, I674-I679) if:

(a) A statement of late effect or sequela of a cerebrovascular disease is reported.

Code for Record

I (a) Sequela of cerebral infarction I693

<u>Code to</u> sequela of cerebral infarction (I693) since "sequela of" is stated.

(b) A condition with a duration of one year or more was due to one of these cerebrovascular diseases.

Codes for Record

I (a) Hemiplegia 1 year G819 (b) Intracranial hemorrhage I692

<u>Code to</u> sequela of other nontraumatic intracranial hemorrhage (I692) since the residual effect (hemiplegia) has a duration of one year.

(c) The condition in I600-I64, I670-I671, I674-I679 is stated to be ancient, by history, history, history of, old, remote, or the interval between onset of this condition and death is indicated to be one year or more, whether or not the residual (late) effect is specified.

Codes for Record

I (a) Brain damage G939 (b) Remote cerebral thrombosis I693

<u>Code to</u> sequela of cerebral thrombosis (I693) since the cerebral thrombosis is reported as remote.

Code for Record

I (a) Old intracerebral hemorrhage I691

<u>Code to</u> sequela of intracerebral hemorrhage (I691) since the intracerebral hemorrhage is stated as old.

Code for Record

I (a) Cerebrovascular occlusion

6 years

I693

 $\underline{\text{Code to}}$ sequela of cerebrovascular occlusion since the duration is one year or more.

Code for Record

I (a) History of CVA

9 months

I694

Code to sequela of CVA (I694) since history of CVA is reported.

(d) The condition in I600-I64, I670-I671, I674-I679 is reported with paralysis (any) stated to be ancient, by history, history, history of, old, remote, or the interval between onset of this condition and death is indicated to be one year or more whether or not the residual (late) effect is specified.

Codes for Record

I (a) CVA with old hemiplegia

I694 G819

<u>Code to</u> sequela of CVA (I694) since it is reported with hemiplegia stated as old.

0970-0979 Sequela of obstetric cause

Use this category for the classification of a direct obstetric cause (conditions in O00-O927) if:

- (a) A statement of a late effect or sequela of the direct obstetric cause is reported.
- (b) A condition with a duration of one year or more that was due to the direct obstetric cause is reported.
- (c) The direct obstetric cause has a duration of one year or more.

Y85-Y89 Sequela of external causes of morbidity and mortality

Refer to Section IV, Y85-Y89, Seguela of external causes of morbidity and mortality.

Application of Rule 3 following modification

After application of the modification rules, selection Rule 3 should be reapplied. However, Rule 3 should not be applied if the originating cause selected by application of the modification rules is correctly reported as due to another condition, except when this other condition is ill-defined or trivial.

		Codes for Record
Ι	(a) Arteriosclerosis aorta	1700
II	Cerebral embolism, endocarditis	I634 I38

<u>Code to</u> endocarditis (I38). Arteriosclerosis aorta, selected by the General Principle links (LMP) with cerebral embolism. Cerebral embolism is considered a direct sequel (DS) of the endocarditis.

		Codes for Record
Ι	(a) Cerebral embolism	I634
	(b) Arteriosclerosis aorta	1700
II	Endocarditis	I38

<u>Code to</u> cerebral embolism (I634). Arteriosclerosis aorta, selected by the General Principle links (LMP) with cerebral embolism. Although cerebral embolism can be considered a direct consequence of the endocarditis, it is reported due to arteriosclerosis aorta on this certificate. Rule 3 is, therefore, not applied.

SECTION III - EDITING AND INTERPRETING ENTRIES IN THE MEDICAL CERTIFICATION

Selection of the underlying cause is based on selecting a single condition on the lowest used line in Part I since this condition is presumed to indicate the certifier's opinion about the sequence of events leading to the immediate cause of death. However, it is recognized that certifiers do not always report a single condition on the lowest used line, nor do they always enter the related conditions in a proper order of sequence. Therefore, it is necessary to edit the conditions reported during the selection process. For this reason, standardized rules and guides are set forth in this manual.

The international coding guides are provided in this section. Also included are instructions for use in the United States designed to bring assignments resulting from reporting practices particular to the United States into closer alignment with the intent of the International Classification procedures.

The interpretations and instructions in this section are general in nature and are to be used whenever applicable. Those in Section IV apply to specific categories.

A. Guides for the determination of the probability of sequence

1. <u>Assumption of intervening cause</u>. Frequently on the medical certificate, one condition is indicated as due to another, but the first one is not a direct consequence of the second one. For example, hematemesis may be stated as due to cirrhosis of the liver, instead of being reported as the final event of the sequence, liver cirrhosis portal hypertension ruptured esophageal varices hematemesis.

The assumption of an intervening cause in Part I is permissible in accepting a sequence as reported, but it must not be used to modify the coding.

		Codes for Record
Ι	(a) Cerebral hemorrhage	I619
	(b) Chronic nephritis	N039

<u>Code to</u> chronic nephritis (N03.9). It is necessary to assume hypertension as a condition intervening between cerebral hemorrhage and the underlying cause, chronic nephritis.

		Codes for Record
Ι	(a) Mental retardation	F79
	(b) Premature separation	P021
	(c) of placenta	

<u>Code to</u> premature separation of placenta affecting fetus or newborn (P02.1). It is necessary to assume birth trauma, anoxia or hypoxia as a

condition intervening between mental retardation and the underlying cause, premature separation of placenta.

- 2. <u>Interpretation of "highly improbable."</u> The expression "highly improbable" has been used since the Sixth Revision of the ICD to indicate an unacceptable causal relationship. As a guide to the acceptability of sequences in the application of the General Principle and the selection rules, the following relationships should be regarded as "highly improbable":
 - a. an infectious or parasitic disease (A00-B99) reported as "due to" any disease outside this chapter, except that:
 - septicemia (A40-A41, B94.8)
 - erysipelas (A46, B94.8)
 - gas gangrene (A48.0, B94.8)
 - bacteremia (A49.0-A49.9, B94.8)
 - Vincent angina (A69.1, B94.8)
 - mycoses (B35-B49, B94.8)

May be accepted as "due to" any other disease

- any infectious disease may be accepted as "due to" disorders of the immune mechanism such as human immunodeficiency virus [HIV] disease or AIDS
- any infectious disease may be accepted as "due to" immunosuppression by chemicals (chemotherapy) and radiation
- any infectious disease classified to A000-A090, A162-B199 or B250-B64 reported as "due to" a malignant neoplasm will also be an acceptable sequence
- varicella and zoster infections (B01-B02) may be accepted as "due to" diabetes, tuberculosis and lymphoproliferative neoplasms;
- b. a malignant neoplasm reported as "due to" any other disease, except human immunodeficiency virus [HIV] disease;
- c. hemophilia (D66, D67, D68.0-D68.2) reported as "due to" any other disease;
- d. diabetes (E10-E14) reported as "due to" any other disease except:
 - hemochromatosis (E83.1),
 - diseases of pancreas (K85-K86),
 - pancreatic neoplasms (C25.-, D13.6, D13.7, D37.7),
 - malnutrition (E40-E46);

- e. rheumatic fever (I00-I02) or rheumatic heart disease (I05-I09) reported as "due to" any disease other than scarlet fever (A38), streptococcal septicemia (A40.-), streptococcal sore throat (J02.0) and acute tonsillitis (J03.-);
- f. any hypertensive condition reported as "due to" any neoplasm except:
 - endocrine neoplasms,
 - renal neoplasms,
 - carcinoid tumors;
- g. chronic ischemic heart disease (I20, I25) reported as "due to" any neoplasm;
- h. (1) cerebrovascular diseases (I60-I69) reported as "due to" a disease of the digestive system (K00-K92), except Cerebral hemorrhage (I61.-) due to Diseases of liver (K70-K76);
 - (2) cerebral infarction due to thrombosis of precerebral arteries (I63.0) cerebral infarction due to unspecified occlusion of precerebral arteries (I63.2) cerebral infarction due to thrombosis of cerebral arteries (I63.3) cerebral infarction due to unspecified occlusion of cerebral arteries (I63.5) cerebral infarction due to cerebral venous thrombosis, nonpyogenic (I63.6) other cerebral infarction (I63.8) cerebral infarction, unspecified (I63.9) stroke, not specified as hemorrhage or infarction (I64) other cerebrovascular disease (I67) sequela of stroke, not specified as hemorrhage or infarction (I69.4) sequela of other and unspecified cerebrovascular diseases (I69.8)

reported as "due to" endocarditis (I05-I08, I09.1, I33-I38);

- (3) occlusion and stenosis of precerebral arteries, not resulting in cerebral infarction (I65), *except* embolism occlusion and stenosis of cerebral arteries, not resulting in cerebral infarction (I66) *except* embolism sequela of cerebral infarction (I69.3), *except* embolism reported as "due to" endocarditis (I05-I08, I09.1, I33-I38);
- i. any condition described as arteriosclerotic [atherosclerotic] reported as "due to" any neoplasm;
- j. influenza (J09-J11) reported as "due to" any other disease;
- k. a congenital anomaly (Q00-Q99) reported as "due to" any other disease of the individual, except for:
 - a congenital anomaly reported as "due to" a chromosome abnormality or a congenital malformation syndrome

- pulmonary hypoplasia reported as "due to" a congenital anomaly
- I. a condition of stated date of onset "X" reported as "due to" a condition of stated date of onset "Y," when "X" predates "Y";
- m. any accident (V01-X59) reported as "due to" any other cause outside this chapter except:
 - (1) any accident (V01-X59) reported as due to epilepsy (G40-G41)
 - (2) a fall (W00-W19) due to a disorder of bone density (M80-M85)
 - (3) a fall (W00-W19) due to a (pathological) fracture caused by a disorder of bone density
 - (4) asphyxia reported as due to aspiration of mucus, blood (W80) or vomitus (W78) as a result of disease conditions
 - (5) aspiration of food (liquid or solid) of any kind (W79) reported as due to a disease which affects the ability to swallow
- n. suicide (X60-X84) reported as "due to" any other cause. The preceding list does not cover all "highly improbable" sequences, but in other cases the General Principle should be followed unless otherwise indicated.

Acute or terminal circulatory diseases reported as "due to" malignant neoplasm, diabetes or asthma should be accepted as possible sequences in Part I of the certificate. The following conditions are regarded as acute or terminal circulatory diseases:

I21-I22	Acute myocardial infarction
I24	Other acute ischemic heart diseases
I26	Pulmonary embolism
I30	Acute pericarditis
I33	Acute and subacute endocarditis
I40	Acute myocarditis
I44	Atrioventricular and left bundle-branch block
I45	Other conduction disorders
I46	Cardiac arrest
I47	Paroxysmal tachycardia
I48	Atrial fibrillation and flutter
I49	Other cardiac arrhythmias
I50	Heart failure
I51.8	Other ill-defined heart diseases
I60-I68	Cerebrovascular diseases except I67.0-I67.5 and I67.9

B. Diagnostic entities

- 1. <u>One-term entity</u>: A one-term entity is a diagnostic entity that is classifiable to a single ICD-10 code.
 - a. A diagnostic term that contains one of the following adjectival modifiers indicates the condition modified has undergone certain changes and is considered to be a one-term entity.

adenomatous	embolic	hypoxemic	necrotic
anoxic	erosive	hypoxic	obstructed
congestive	gangrenous	inflammatory	obstructive
cystic	hemorrhagic	ischemic	ruptured

(Apply this instruction to these adjectival modifiers **only**)

For code assignment, apply the following criteria in the order stated.

(1) If the modifier and lead term are indexed together, code as indexed.

Code for Record N058

I (a) Embolic nephritis

<u>Code to</u> embolic nephritis (N058). The adjectival modifier "embolic" is indexed under Nephritis.

(2) If the modifier is not indexed under the lead term, but "specified" is, use the code for specified (usually .8)

Code for Record

N308

I (a) Obstructive cystitis

<u>Code to</u> cystitis, specified NEC (N308). The adjectival modifier "obstructive" is not indexed under Cystitis, but "specified NEC" is indexed.

(3) If neither the modifier nor "specified" is indexed under the lead term, refer to Volume 1 under the NOS code for the lead term and look for a specified fourth character category.

Code for Record

I (a) Hemorrhagic cardiomyopathy

I428

<u>Code to</u> the category for other cardiomyopathies (I428). "Hemorrhagic" is not indexed under cardiomyopathy, neither is cardiomyopathy, specified, NEC indexed. The Classification does provide a code, I428, for "Other cardiomyopathies" in Volume 1.

(4) If neither (1), (2) nor (3) apply, code the lead term without the modifier.

Code for Record

I (a) Adenomatous bronchiectasis

J47

<u>Code to</u> bronchiectasis NOS (J47). "Adenomatous" is not an index term qualifying bronchiectasis. Code bronchiectasis only, since there is no provision in the Classification for coding "other bronchiectasis."

b. Alzheimer dementia: Consider the following terms as one term entities and code as indicated:

When reported as: Code

Endstage Alzheimer, senile dementia
Senile dementia, Alzheimer
G301

Senile dementia, Alzheimer type Senile dementia of the Alzheimer

When reported as: Code

Alzheimer, dementia Alzheimer; dementia

Alzheimer disease (dementia)

Dementia Alzheimer Dementia, Alzheimer

Dementia – Alzheimer

Dementia, Alzheimer type

Dementia of Alzheimer G309

Dementia – Alzheimer type

Dementia; Alzheimer type

Dementia, probable Alzheimer

(disease)

Dementia syndrome, Alzheimer type

Endstage dementia (Alzheimer)

2. <u>Multiple one-term entity</u>: A multiple one-term entity is a diagnostic entity consisting of two or more contiguous words on a line for which the Classification does not provide a single code for the entire entity but does provide a single code for each of the components of the diagnostic entity. Consider as a multiple one-term entity if each of the components can be considered as separate one-term entities, i.e., they can stand alone as separate diagnoses.

Codes for Record

I (a) Hypertensive arteriosclerosis

I10 I709

<u>Code to</u> hypertension (I10). The complete term is not indexed as a one-term entity. Code "hypertensive" and "arteriosclerosis" as separate one-term entities.

EXCEPTION: When any condition classifiable to I20-I25 (except I250) or I60-I69 is qualified as "hypertensive," code to I20-I25 or I60-I69 **only**.

Code for Record

I (a) Hypertensive myocardial ischemia

I259

<u>Code to</u> myocardial ischemia (I259). Disregard "hypertensive" since it is modifying an ischemic heart condition.

C. Adjective reported at the end of a diagnostic entity

Code an adjective reported at the end of a diagnostic entity as if it preceded the entity. This applies whether reported in Part I or Part II.

I (a) Arteriosclerosis, hypertensive

Codes for Record

I10 I709

<u>Code to</u> hypertension (I10). The complete term is not indexed as a one-term entity. "Hypertensive" is an adjectival modifier; code as if it preceded the arteriosclerosis.

D. Adjectival modifier reported with multiple conditions

1. If an adjectival modifier is reported with more than one condition, modify only the first condition.

Codes for Record

I (a) Arteriosclerotic nephritis and cardiomyopathy I129 I429

<u>Code to</u> arteriosclerotic nephritis (I129). The modifier is applied only to the first condition.

2. If an adjectival modifier is reported with one condition and more than one site is reported, modify all sites.

Codes for Record

I (a) Arteriosclerotic cardiovascular and cerebrovascular disease

I250 I672

<u>Code to</u> arteriosclerotic cardiovascular disease (I250). The modifier is applied to both conditions, but in this case the selected cause is not modified by the other condition on the record.

3. When an adjectival modifier precedes two different diseases that are reported with a connecting term, modify only the first disease.

Codes for Record

I (a) Arteriosclerotic cardiovascular disease and cerebrovascular disease

1250 1679

<u>Code to</u> arteriosclerotic cardiovascular disease (I250). The modifier is applied only to the first condition.

E. Parenthetical entries

1. When one medical entity is reported followed by another complete medical entity enclosed in parenthesis, disregard the parenthesis and code as separate terms.

		Codes for Record
Ι	(a) Heart dropsy	I500
	(b) Renal failure (CVRD)	N19 I139
	(c)	

<u>Code to</u> hypertensive heart and renal disease (I132). Consider line (b) as two separate terms, both of which are complete medical entities.

2. When the adjectival form of words or qualifiers are reported in parenthesis, use these adjectives to modify the term preceding it.

		Codes for Record
Ι	(a) Collapse of heart	I509
	(b) Heart disease (rheumatic)	1099

Code to rheumatic heart disease (I099). Use "rheumatic" as a modifier.

3. If the term in parenthesis is not a complete term and is not a modifier, consider as part of the preceding term.

Code for Record

I (a) Metastatic carcinoma (ovarian)

C56

Code to primary ovarian carcinoma (C56).

F. Plural form of disease

Do not use the plural form of a disease or the plural form of a site to indicate multiple.

Codes for Record

I (a) Cardiac arrest

I469

(b) Congenital defects

Q899

Code to congenital defect (Q899); do not code as multiple (Q897).

G. Implied disease

When an adjective or noun form of a site is entered as a separate diagnosis, i.e., it is not part of an entry immediately preceding or following it, assume the word "disease" after the site and code accordingly.

Code for Record

I (a) Myocardial

I515

(b)

(c)

Code to myocardial disease (I515).

Codes for Record

I (a) Coronary

I251

(b) Hypertension

I10

(c)

<u>Code to</u> coronary disease (I251). Line I(a) is coded as coronary disease since coronary hypertension is not indexed.

I (a) Renal

I129

(b) Hypertension

<u>Code to</u> renal hypertension (I129). Consider the site, renal, to be a part of the condition that immediately follows it on line b, since Hypertension, renal is indexed.

H. Non-traumatic conditions

Consider conditions that are usually but not always traumatic in origin to be qualified as non-traumatic when reported due to or on the same line with a disease.

I (a) Fat embolism I749 (b) Pathological fracture M844

<u>Code</u> line I(a) as non-traumatic since reported due to a disease.

I. Relating and modifying

Certain conditions are classified in the ICD-10 according to the site affected, e.g.

enlargement obstruction atrophy calcification failure perforation calculus fibrosis rupture congestion stenosis gangrene degeneration hypertrophy stones dilatation insufficiency stricture

embolism necrosis (This list is not all inclusive)

Occasionally, these conditions are reported without specification of site. Relate conditions such as these for which the Classification does not provide an NOS code and conditions which are usually reported of a site. Generally, it may be assumed that such a condition was of the same site as another condition if the Classification provides for coding the condition of unspecified site to the site of the other condition. These coding principles apply whether or not there are other conditions reported on other lines in Part I. Use the following generalizations as a guide in assuming a site:

1. General instructions for implied site of a disease

- a. Conditions of unspecified site reported on the <u>same</u> line
 - (1) When conditions are reported on the same line with or without a connecting term that implies a due to relationship, assume the condition of unspecified site was of the same site as the condition of a specified site.

	Codes for Record
(a) Aspiration pneumonia	J690
(b) Cerebrovascular accident due to	I64
(c) thrombosis	I633
	(b) Cerebrovascular accident due to

<u>Code to</u> cerebral thrombosis (I633). Since thrombosis (of unspecified site) is reported on the same line with a condition of a specified site, relate to the specified site.

(2) When conditions of different sites are reported on the same line with the condition of unspecified site, assume the condition of unspecified site was of the same site as the condition immediately preceding it.

I (a) ASHD, infarction, CVA I251 I219 I64 (b)

<u>Code to</u> heart infarction (I219). Since infarction (of unspecified site) is reported on same line with two conditions of specified sites, relate to the specified site immediately preceding the condition. ASHD links (LMP) with heart infarction.

- b. Conditions of unspecified site reported on a separate line
 - (1) If there is only one condition of a specified site reported on the line above or below it, code to this site.

		Codes for Record
Ι	(a) Cholecystitis	K819
	(b) Calculus	K802

<u>Code to</u> calculus of gallbladder with other cholecystitis (K801). Calculus of an unspecified site is reported on line (b). The condition on the line above is of a stated site (gallbladder). Therefore, consider line (b) as calculus of gallbladder (K802). This code links (LMC) with cholecystitis.

(2) If there are conditions of different specified sites on the lines above and below it **and** the Classification provides for coding the condition of unspecified site to only one of these sites, code to that site.

		Codes for Record
Ι	(a) Intestinal fistula	K632
	(b) Obstruction	K566
	(c) Adhesions of peritoneum	K660

<u>Code to</u> intestinal adhesions with obstruction (K565). Since the Classification does not provide a code for obstruction of the peritoneum, relate to the site reported on the line above (intestinal). Adhesions of peritoneum links (LMC) with intestinal obstruction.

(3) If there are conditions of different specified sites on the lines above and below **and** the Classification provides for coding the condition of unspecified site to both of these sites, code the condition unspecified as to site.

 Codes for Record

 I (a) CVA
 I64

 (b) Thrombosis
 I829

 (c) ASHD
 I251

<u>Code to ASHD (I251)</u>. Since the thrombosis is classified to both sites (reported above and below), do not relate.

(4) Do not relate conditions which are not reported in the first position on a line to the line above. It is acceptable to relate conditions not reported as the first condition on a line to the line below.

		Codes for Record
Ι	(a) Kidney failure	N19
	(b) Vascular insufficiency with thrombosis	I99 I219
	(c) ASHD	I251

<u>Code to</u> cardiac thrombosis (I219). Relate thrombosis to line below. ASHD links (LMP) with heart thrombosis.

2. Relating specific categories

 a. When ulcer, site unspecified or peptic ulcer NOS is reported causing, due to, or on the same line with gastrointestinal hemorrhage, code peptic ulcer NOS (K279).

		Codes for Record
Ι	(a) Gastrointestinal hemorrhage	K922
	(b) Peptic ulcer	K279

<u>Code to</u> peptic ulcer with hemorrhage (K274). Do not relate peptic ulcer to gastrointestinal. Peptic ulcer links (LMC) with gastrointestinal hemorrhage.

 When ulcer NOS (L984) is reported causing, due to, or on the same line with diseases classifiable to K20-K22, K30-K31, and K65, code peptic ulcer NOS (K279).

		Codes for Record
Ι	(a) Peritonitis	K659
	(b) Ulcer	K279

Code to peptic ulcer (K279).

c. When hernia (K40-K46) is reported with disease(s) of unspecified site(s), relate the disease of unspecified site to the intestine.

Codes for Record K469 K566

I (a) Hernia with obstruction

<u>Code to</u> hernia with obstruction (K460). Relate obstruction to intestine. Hernia links (LMC) with intestinal obstruction.

d. When calculus NOS or stones NOS is reported with pyelonephritis, code to N209 (urinary calculus).

Codes for Record

I (a) Calculus with pyelonephritis

N209 N12

Code to urinary calculus (N209).

- e. When arthritis (any type) is reported with
 - Contracture code contracture of the site
 - Deformity code deformity acquired of the site

If no site is reported or if site is not indexed, code contracture or deformity, joint.

		Codes for Record
Ι	(a) Phlebitis	1809
	(b) Deformities	M219
	(c) Osteoarthritis lower limbs	M199

<u>Code to</u> osteoarthritis lower limbs (M199).

- f. When embolism, infarction, occlusion, thrombosis NOS is reported
 - from a specified site code the condition of the site reported

• of a site from a specified site code the condition to both sites reported

I (a) Congestive heart failure I500
(b) Embolism from heart I2190
(c) Arteriosclerosis I709

Code to cardiac embolism (I219). Relate embolism to site reported.

g. Relate a condition of unspecified site to the complete term of a multiple site entity. If it is not indexed together, relate the condition to the site of the complete indexed term.

Codes for Record

I (a) Cardiorespiratory arrest with

I469 I509

(b) insufficiency

<u>Code to</u> heart failure (I509). Since cardiorespiratory arrest is indexed to a heart condition, relate insufficiency to heart.

h. When vasculitis NOS is reported, apply the general instructions for relating and modifying.

Codes for Record

I (a) Renal failure N19
(b) Vasculitis I778

 $\underline{\text{Code}}$ Vasculitis, kidney (I778). Relate vasculitis to the site reported on line I (a).

- 3. Exceptions to relating and modifying instructions:
 - a. Do not relate the following conditions:

Arteriosclerosis
Congenital anomaly NOS
Hypertension
Infection NOS (refer to Section III, Part K, #6)
Neoplasms
Paralysis
Vascular disease NOS

Codes for Record

I (a) Cardiac arrest I469 (b) Congenital anomaly Q899

Code to congenital anomaly NOS (Q899). Do not relate to cardiac.

b. Do not relate hemorrhage when causing a condition of a specified site. Relate hemorrhage to site of disease reported on **same** line or line **below** only.

Codes for Record

I (a) Respiratory failure J969 (b) Hemorrhage R5800

Code to hemorrhage NOS (R58). Do not relate to respiratory.

c. Do not relate conditions classified to R00-R99 except:

Gangrene and necrosis R02 Hemorrhage R5800 Stricture and stenosis R688

Codes for Record

I (a) Pneumonia with gangrene

J189 J850

<u>Code to</u> gangrene of lung (J850). Relate gangrene to pulmonary, the site of the disease reported on the same line, since gangrene is one of the exceptions. Pneumonia is a direct sequel (DS) of pulmonary gangrene.

d. Do not relate a disease condition that, by the name of the disease, implies a disease of a specified site unless it is obviously an erroneous code. If not certain, refer to supervisor.

Codes for Record

I (a) Encephalopathy, cirrhosis

G934 K746

<u>Code to</u> encephalopathy (G934). Do not relate encephalopathy to liver since the name of the disease implies a disease of a specific site, brain.

J. Coding conditions classified to injuries as disease conditions

- 1. Some conditions (such as injury, hematoma or laceration) of a specified organ are indexed directly to a traumatic category but may not always be traumatic in origin. Consider these types of conditions to be qualified as nontraumatic and code as nontraumatic when reported:
 - due to or on the same line with a disease
 - due to: drug poisoning drug therapy

If there is provision in the Classification for coding the condition that is considered to be qualified as nontraumatic as such, code accordingly. Otherwise, code to the category that has been provided for "Other" diseases of the organ (usually .8).

		Codes for Record
Ι	(a) Laceration heart	I518
	(b) Myocardial infarction	I219
	(C)	

<u>Code to</u> myocardial infarction (I219) selected by General Principle. Since laceration heart is reported due to myocardial infarction, consider the laceration to be nontraumatic.

		Codes for Record
Ι	(a) Subdural hematoma	I620
	(b) CVA	I64
	(c)	

<u>Code to</u> nontraumatic subdural hematoma (I620) since reported due to CVA. Cerebrovascular accident, selected by the General Principle, is considered a general term and nontraumatic subdural hematoma is preferred as the more informative term by application of Rule D (SMP).

		Codes for Record
Ι	(a) Cardiorespiratory failure	R092
	(b) Intracerebral hemorrhage	I619
	(c) Subdural hematoma, cerebral meningioma	I620 D320

<u>Code to</u> cerebral meningioma (D320). Subdural hematoma is considered to be nontraumatic since it is reported on the same line with cerebral meningioma. The nontraumatic subdural hematoma selected by Rule 1 is a direct sequel (Rule 3) to cerebral meningioma.

Some conditions are indexed directly to a traumatic category but the Classification also provides a
nontraumatic category. When these conditions are reported due to or with a disease and an external
cause is reported on the record or the Manner of Death box is checked as Accident, Homicide,
Suicide, Pending Investigation or Could not be determined, consider the condition as
traumatic.

I (a) Subdural hematoma S065
(b) CVA I64
(c)

II W18

Accident Fell while walking

<u>Code to</u> other fall on the same level (W18). Subdural hematoma is considered to be traumatic as indexed since "accident" is reported in the Manner of Death box.

I (a) Cerebral hematoma with S068 I672
(b) cerebral arteriosclerosis (c)

II X599

Accident

<u>Code to</u> accident NOS (X599). Cerebral hematoma is considered traumatic as indexed since "accident" is reported in the Manner of Death box.

3. Some conditions are indexed directly to a traumatic category, but the Classification also provides a nontraumatic category. When these conditions are reported and the Manner of Death box is checked as Natural, consider these conditions as nontraumatic unless the condition is reported due to or on the same line with an injury or external cause. This instruction applies only to conditions with the term "nontraumatic" in the Index.

I (a) Subdural hematoma I620
(b)

II

Natural

<u>Code to</u> nontraumatic subdural hematoma (I620). The subdural hematoma is considered to be nontraumatic since "Natural" is reported in the Manner of Death box and is selected by application of General Principle.

		Codes for Record
I (a) S	ubdural hematoma	I620
(b)		
(c)		
II Fract	ure hip	S720 W19
Natura	Fell in hospital	

<u>Code to</u> nontraumatic subdural hematoma (I620). The subdural hematoma is considered to be nontraumatic since "Natural" is reported in the Manner of Death box and is selected by application of General Principle.

	Codes for Record
I (a) Subdural hematoma	S065
(b) Open wound of head	S019
II Fell in hospital	W19
Natural	

<u>Code to</u> unspecified fall (W19). Even though Natural is reported in the Manner of Death box, the subdural hematoma is reported due to an injury.

K. Intent of certifier

In order to assign the most appropriate code for a given diagnostic entity, it may be necessary to take other recorded information and the order in which the information is reported into account. It is important to interpret this information properly so the meaning intended by the certifier is correctly conveyed. The following instructions help to determine the intent of the certifier. Apply Intent of Certifier instructions to "See also" terms in the Index and to any synonymous sites or terms as well. For the following conditions, use the causation tables to determine if the NOS code from the title or the alternative code listed below the title should be used in determining a sequence. If the alternative code forms an acceptable sequence with the condition reported below it, then that sequence should be accepted.

1. Other and unspecified gastroenteritis and colitis of unspecified origin (A099)

a. Code A090 (Gastroenteritis and colitis of infectious origin)

When reported due to: A000-B99

R75 Y431-Y434 Y632 Y842

Codes for Record

I (a) Enteritis A090 (b) Listeriosis A329

Code I(a) gastroenteritis and colitis of infectious origin, A090, since enteritis is reported due to a condition classified to A329.

EXCEPTION: When the enteritis is reported due to another infectious condition or an organism classified to A49 or B34, refer to Section III,

6. Organisms and Infections.

b. <u>Code</u> K529 (Noninfective gastroenteritis and colitis, unspecified) when reported due to conditions listed in the causation table under address code K529.

I (a) Enteritis K529
(b) Abscess of intestine K630

<u>Code to K630</u>. The code K630 is listed as a subaddress to K529 in the causation table, so this sequence is accepted.

2. Cavitation of lung (A162)

Code J984 (Nontuberculous cavitation of lung):

When reported due to:

A000-A099 A200-B199 B201-B89 B91-F39 F531 F55 F71-F79 F840-F849 F99-G419 G459-G98 H650-H709

H720-H739

H950-J64 J660-L599 L930-L932 M000-N459 N480-N96 N980-O979 O981-P369 P371-R825 R826 R827-R892 R893 R894-R961 R98-R99 S000-Y899

		Codes for Record
Ι	(a) Cavitary lung disease	J984
	(b) COPD	J449
	(c)	

<u>Code</u> I(a) nontuberculous cavitation of lung, J984, since cavitary lung disease is reported due to a condition classified to J449.

	Codes for Record
(a) Respiratory failure	J969
(b) Cardiogenic shock	R570
(c) Cavitation of lung	A162
	(b) Cardiogenic shock

 $\underline{\text{Code}}$ I(c) cavitation of lung, A162, since it is not reported due to any other conditions.

3. Spinal Abscess (A180) Vertebral Abscess (A180)

Code M462 (Nontuberculous spinal abscess):

When reported due to:

A400-A419	H650-H669	M910-M939
A500	H950-H959	M960-M969
A509	J00-J399	N10-N12
A527	J950-J959	N136
A539	K650-K659	N151
B200-B24	K910-K919	N159
B89	L00-L089	N288
B99	M000-M1990	N340-N343
C412	M320-M351	N390

C760	M359	N700-N768
C795	M420-M429	N990-N999
C810-C969	M45-M519	R75
D160-D169	M600	S000-T983
D480	M860-M889	
D550-D589	M894	

I (a) Spinal Abscess M462
(b) Staphylococcal septicemia A412

<u>Code</u> I(b) A412, staphylococcal septicemia. The code A412 is listed as a subaddress to M462 in the causation table; therefore, this sequence is accepted.

4. Charcot Arthropathy (A521)

Code G98 (Arthropathy, neurogenic, neuropathic (Charcot), nonsyphilitic):

When reported due to:

A30	Leprosy
E10-E14	Diabetes mellitus
E538	Subacute combined degeneration (of spinal cord)
F101	Alcohol abuse
F102	Alcoholism
G600	Hypertrophic interstitial neuropathy
G600	Peroneal muscular atrophy
G608	Hereditary sensory neuropathy
G901	Familial dysautonomia
G950	Syringomyelia
Q059	Spina bifida, unspecified
Y453	Indomethacin
Y453	Phenylbutazone
Y427	Corticosteroids

I (a) Charcot arthropathy G98
(b) Diabetes E149

Code to diabetes with other specified complications (E146). Since the E149 is listed as a subaddress under G98 in the Causation Table, use

G98 for the Charcot arthropathy. The diabetes selected by general principle links (LDC) with Charcot arthropathy.

5. General Paresis (A521)

a. <u>Code</u> G839 (Paralysis) when reported due to or on the same line with conditions listed in the causation table under G839.

I (a) General paresis and CVA G839 I64 (b)

(c)

<u>Code to CVA (I64)</u>. Since I64 is listed as a subaddress to G839 in the causation table, use G839 as the code for general paresis. The paresis selected by Rule 2 is a direct sequel (DS) to CVA.

b. <u>Code</u> T144 (Paralysis, traumatic) when reported due to or on the same line with a nature of injury or external cause.

		Codes for Record
Ι	(a) General paresis	T144
	(b) Brain injury	S069
	(c)	
II	Auto accident	V499

<u>Code to</u> auto accident (V499). General paresis due to S069 is coded as traumatic. The codes S00-T98 are invalid for underlying cause so the external cause code is selected.

6. Viral Hepatitis (B161, B169, B171-B179)

Code:

For Viral Hepatitis in Categories	Chronic Viral Hepatitis
B161	B180
B169	B181
B171	B182

B172	B188
B178	B188
B179	B189

When reported as causing liver conditions in:

K721, K7210 K740-K742 K744-K746

Codes for Record

I (a) Cirrhosis of liver K746 (b) Viral hepatitis B B181

<u>Code to</u> chronic viral hepatitis B (B181). Code I(b) as chronic viral hepatitis B, since reported as causing a condition classified to K746.

7. Organisms and Infections NOS (B99)

To code organisms and infections correctly, it is necessary to recognize organisms and infectious conditions. In order to apply the correct instruction, it is also necessary to know how the organisms are classified. There are separate instructions depending on whether the organism is bacterial, viral or other organisms. Listed below are examples of organisms and infectious conditions.

Organisms

Bacterial organisms classified to A49	Viral organisms classified to B34	Organisms classified <u>other</u> than A49 or B34
Escherichia coli	Adenovirus	Aspergillus
Haemophilus influenzae	Coronavirus	Candida
Pneumococcal	Coxsackie	Cytomegalovirus
Staphylococcal	Enterovirus	Fungus
Streptococcal	Parvovirus	Meningococcal

Infectious conditions

Abscess	Infection	Sepsis, Septicemia
Bacteremia	Pneumonia	Septic shock
Empyema	Pyemia	Words ending in "itis"
	, ,	

These lists are <u>NOT</u> all inclusive. Use them as a guide.

In order to arrive at the correct underlying cause, the medical entities must first be coded correctly. The following instructions demonstrate how to assign the codes for the record when dealing with infectious

conditions. Once the codes for the record are assigned, the selection and modification rules are applied to determine the underlying cause.

In order to determine which infection instruction to use, refer to the Index under the named organism or under Infection, named organism.

- a. Bacterial organisms and infections classified to A49 and Viral organisms and infections classified to B34
- (1) When an infectious or inflammatory condition is reported and
 - (a) Is preceded or followed by a condition classified to A49 or B34 or
 - (b) A condition classifiable to A49 or B34 is reported as the only entry or the first entry on the next lower line **or**
 - (c) Is followed by a condition classified to A49 or B34 separated by a connecting term not indicating a due to relationship
 - (i) If a single code is provided for the infectious or inflammatory condition modified by the condition classified to A49 or B34, use this code. Do not assign a separate code for the condition classifiable to A49 or B34. It may be necessary to use "due to" or "in" in the Index to assign the appropriate code.

I (a) E. Coli diarrhea

Code for Record

A044

<u>Code to</u> other intestinal E. coli infections (A044). Code as indexed under Diarrhea, due to, Escherichia coli.

Code for Record

I (a) Pneumonia

J129

(b) Viral infection

<u>Code to</u> viral pneumonia, unspecified (J129). Code as indexed under Pneumonia, viral.

Codes for Record

I (a) Meningitis and sepsis

G000 A413

(b) H. Influenzae

<u>Code to</u> Haemophilus meningitis (G000). Assign the codes for the record following the Index under Meningitis, Haemophilus (influenzae) and Septicemia, Haemophilus influenzae.

Code for Record

I (a) Sepsis with staph

A412

<u>Code to</u> septicemia due to unspecified staphylococcus (A412). Code as indexed under Septicemia, staphylococcus.

Code for Record

I (a) Pneumonia © MRSA

J152

<u>Code to</u> pneumonia due to staphylococcus (J152). Code as indexed under Pneumonia, MRSA (methicillin resistant staphylococcus aureus).

(ii) If (i) does not apply, and the Index provides a code for the infectious or inflammatory condition qualified as "bacterial," "infectious," "infective" or "viral," assign the appropriate code based on the reported type of organism. Do not assign a separate code for the condition classified to A49 or B34.

Code for Record

I (a) Coxsackie virus pneumonia

J128

<u>Code to</u> other viral pneumonia (J128). Since Coxsackie virus is not specifically listed under pneumonia, code as indexed under Pneumonia, viral, specified NEC.

Code for Record

I (a) Peritonitis

K650

(b) Campylobacter

<u>Code to</u> acute peritonitis (K650). Since Campylobacter is not specifically listed under peritonitis, code as indexed under Peritonitis, bacterial.

Code for Record

I (a) Pneumonia with coxsackie virus

1128

<u>Code to</u> other viral pneumonia (J128). Since coxsackie virus is not specifically listed under pneumonia, code as indexed under Pneumonia, viral, specified NEC.

(iii) If (i) and (ii) do not apply, assign the NOS code for the infectious or inflammatory condition. Do not assign a separate code for the condition classified to A49 or B34.

Code for Record

I (a) Klebsiella urinary tract infection

N390

<u>Code to</u> urinary tract infection (N390). The Index does not provide a code for Infection, urinary tract specified as bacterial, infectious,

infective, or Klebsiella; therefore, code as indexed under Infection, urinary tract.

Code for Record

I (a) Pyelonephritis

(b) Staphylococcus

<u>Code to</u> pyelonephritis, unspecified (N12). The Index does not provide a code for pyelonephritis specified as bacterial, infectious, infective, or staphylococcal; therefore, code pyelonephritis NOS.

Code for Record

I (a) Pyelonephritis and pseudomonas

N12

N12

<u>Code to</u> pyelonephritis, unspecified (N12). The index does not provide a code for pyelonephritis specified as bacterial, infectious, infective, or pseudomonas; therefore, code to pyelonephritis NOS.

- b. Organisms and infections classified to categories other than A49 and B34
- (1) When an infectious or inflammatory condition is reported and
 - (a) Is preceded by a condition classifiable to Chapter I other than A49 or B34
 - (i) Refer to the Index under the infectious or inflammatory condition. If a single code is provided for this condition, modified by the condition from Chapter I, use this code. It may be necessary to use "due to" or "in" in the Index to assign the appropriate code.

Code for Record

I (a) Cytomegaloviral pneumonia

B250

<u>Code to</u> cytomegaloviral pneumonitis (B250). Code as indexed under Pneumonia, cytomegaloviral.

(ii) If (i) does not apply, refer to Volume 1, Chapter I to determine if the Classification provides an appropriate fourth character. Indications of appropriate fourth characters for sites would be "of other sites," "other specified organs," or "other organ involvement."

Code for Record

I (a) Candidiasis peritonitis

B378

<u>Code to</u> candidiasis of other sites (B378). Since this term is not indexed together, refer to Volume 1 and select the fourth character .8, candidiasis of other sites.

(iii) If (i) and (ii) does not apply, code as two separate conditions.

I (a) Mononucleosis pharyngitis

Codes for Record B279 J029

<u>Code to</u> infectious mononucleosis, unspecified (B279). To assign the codes for the record, note that this term is not indexed together and Volume 1 does not provide an appropriate fourth character under B27.-; therefore, consider as two separate conditions.

- (b) A condition from Chapter I other than A49 or B34 is reported as the only entry or the first entry on the next lower line
 - (i) Code each condition as indexed where reported.

Codes for Record

I (a) Peritonitis

K659

(b) Candidiasis

B379

<u>Code to</u> candidiasis of other sites (B378). Candidiasis is selected by the General Principle, and is a (SDC) with peritonitis. To assign the codes for the record, note that candidiasis is classified to a condition other than A49 or B34.

- (c) A condition from Chapter I other than A49 or B34 is reported separated by a connecting term not indicating a due to relationship
 - (i) Code each condition as indexed where reported.

Codes for Record

I (a) Pneumonia with candidiasis

J189 B379

<u>Code to</u> candidiasis, unspecified (B379). Pneumonia, selected by Rule 2 is a direct sequel (DS) of the candidiasis. To assign codes for the record, note that candidiasis is classified to a condition other than A49 or B34.

c. Do not use HIV or AIDS to modify an infectious or inflammatory condition. Consider as two separate conditions.

I (a) HIV pneumonia

Codes for Record B24 J189 <u>Code to HIV</u> disease with other infectious and parasitic diseases (B208). HIV, selected by Rule 2, links (LMC) with pneumonia into a combination code of B208.

- d. When an infectious or inflammatory condition is reported and
- (1) Infection NOS is reported as the only entry or the first entry on the next lower line
 - Code the infectious or inflammatory condition where it is entered on the certificate and do not enter a code for infection NOS, but take into account if it modifies the infectious condition.

I (a) Cholecystitis & arthritis

(b) Infection

Codes for Record
K819 M009

(b) Infection

<u>Code to</u> cholecystitis, unspecified (K819). To assign the codes for the record, note that infection is the only condition on (b). Code cholecystitis as indexed. Cholecystitis modified by infection is coded to cholecystitis NOS. Take into account that infection also modifies arthritis and code as indexed under Arthritis, infectious.

		Codes for Record
Ι	(a) Meningitis	G039
	(b) Infection & brain tumor	D432

<u>Code to</u> neoplasm of uncertain or unknown behavior of brain (D432). To assign the codes for the record, note that infection is the first entry on (b). Code meningitis as indexed. Meningitis modified by infection is coded to meningitis NOS.

e. When any condition is reported and a generalized infection such as bacteremia, fungemia, sepsis, septicemia, systemic infection, viremia is reported on a lower line, do not modify the condition by the generalized infection.

		Codes for Record
Ι	(a) Bronchopneumonia	J180
	(b) Septicemia	A419

<u>Code to</u> septicemia, unspecified (A419) by General Principle. To assign the codes for the record, note that septicemia is a generalized infection and doesn't modify the bronchopneumonia.

8. Eaton-Lambert syndrome (C80)

<u>Code</u> G708 (Eaton-Lambert syndrome unassociated with neoplasm)

When reported on a record without a condition from the following categories also reported:

C000-D489

Male, 57 years old	Codes for Record
I (a) Aspiration pneumonia	J690
(b) Eaton-Lambert syndrome	G708

<u>Code</u> Eaton-Lambert syndrome unassociated with neoplasm (G708) since there is no condition from categories C000 - D489 reported anywhere on the record.

Female, 69 years old	Codes for Record
I (a) Eaton-Lambert syndrome	C80
(b) Small cell lung cancer	C349

<u>Code to</u> malignant neoplasm of lung (C349). Code I(a) Eaton-Lambert syndrome (C80) since there is a condition from categories C000-D489 reported on the record.

9. Erythremia (C940)

<u>Code</u> D751 (Secondary erythremia) when reported due to conditions listed in the causation table under address code D751.

		Codes for Record
Ι	(a) Septicemia	A419
	(b) Erythremia	D751
	(c) Polycythemia	D45

<u>Code to</u> D45. The code D45 is listed as a subaddress to D751 in the causation table so this sequence is accepted.

10. Polycythemia (D45)

<u>Code</u> D751 (Secondary polycythemia) when reported due to conditions listed in the causation table under address code D751.

		Codes for Record
Ι	(a) Polycythemia	D751
	(b) Pneumonia	J189

<u>Code to</u> J189. The code J189 is listed as a subaddress to D751 in the causation table so this sequence is accepted.

11. Hemolytic Anemia (D589)

<u>Code</u> D594 (Secondary hemolytic anemia) when reported due to conditions listed in the causation table under address code D594.

	Codes for Record
I (a) Hemolytic anemia	D594
(b) Hairy cell leukemia	C914
(c)	

<u>Code to</u> C914. The code C914 is listed as a subaddress to D594 in the causation table so this sequence is accepted.

12. Sideroblastic Anemia (D643)

a. <u>Code</u> D641 (Secondary sideroblastic anemia due to disease) when reported due to conditions listed in the causation table under address code D641.

	Codes for Record
(a) Pneumonia	J189
(b) Sideroblastic anemia	D641
(c) Alcoholic cirrhosis	K703
	(a) Pneumonia(b) Sideroblastic anemia(c) Alcoholic cirrhosis

<u>Code to K703</u>. The code K703 is listed as a subaddress to D641 in the causation table so this sequence is accepted.

b. <u>Code</u> D642 (Secondary sideroblastic anemia due to drugs or toxins) when reported due to conditions listed in the causation table under address code D642.

		Codes for Record
Ι	(a) CHF	I500
	(b) Sideroblastic anemia	D642
	(c) Chloramphenicol	Y402

<u>Code to</u> D642. The code Y402 is listed as a subaddress to D642 in the causation table so this sequence is accepted. Since the condition being treated is not stated for this drug therapy and the complication is indexed to Chapters I-XVIII, select the complication as the underlying cause.

13. Hemorrhagic Purpura NOS (D693)

<u>Code</u> D690 (Hemorrhagic purpura not due to thrombocytopenia) when reported due to conditions listed in the causation table under address code D690.

		Codes for Record
Ι	(a) CVA	I64
	(b) Hemorrhagic purpura	D690
	(c) Leukemia	C959

<u>Code to</u> C959. The code C959 is listed as a subaddress to D690 in the causation table so this sequence is accepted.

14. Thrombocytopenia (D696)

<u>Code</u> D695 (Secondary thrombocytopenia) when reported due to conditions listed in the causation table under address code D695.

		Codes for Record
Ι	(a) Multiple hemorrhages	R5800
	(b) Thrombocytopenia	D695
	(c) Cancer lung	C349

<u>Code to</u> C349. The code C349 is listed as a subaddress to D695 in the causation table so this sequence is accepted.

15. Hyperparathyroidism (E213)

<u>Code</u> E211 (Secondary hyperparathyroidism) when reported due to conditions listed in the causation table under address code E211.

		Codes for Record
Ι	(a) Hypercalcemia	E835
	(b) Hyperparathyroidism	E211
	(c) Cancer parathyroid gland	C750

<u>Code to</u> C750. The code C750 is listed as a subaddress to E211 in the causation table so this sequence is accepted.

16. Korsakov Disease, Psychosis or Syndrome (F106)

<u>Code</u> F04 (nonalcoholic Korsakov disease) when reported due to conditions listed in the causation table under address code F04.

		Codes for Record
Ι	(a) Korsakoff psychosis	F04
	(b) Wernicke encephalopathy	E512
	(c)	

<u>Code to</u> E512. The code E512 is listed as a subaddress to F04 in the causation table so this sequence is accepted.

17. Psychosis (any F29)

<u>Code</u> F09 (Psychosis, organic NEC) when reported due to or on the same line with conditions listed in the causation table under address code F09.

		Codes for Record
Ι	(a) Pneumonia	J189
	(b) Psychosis - cerebrovascular	F09 I672
	(c) arteriosclerosis	
	(d) Arteriosclerosis	I709

<u>Code to</u> I672. The code I709 is listed as a subaddress to F09 in the causation table so this sequence is accepted. Arteriosclerosis will link (LMP) with cerebrovascular arteriosclerosis in the modification table.

18. Mental Disorder (any F99)

<u>Code</u> F069 (Organic mental disorder)

When reported due to or on the same line with conditions listed in the causation table under address code F069.

		Codes for Record
Ι	(a) Cardiorespiratory arrest	I469
	(b) Heart failure	I509
	(c) Mental disorder	F069
	(d) Multiple sclerosis	G35

<u>Code to</u> G35. The code G35 is listed as a subaddress to F069 in the causation table so this sequence is accepted.

19. Parkinson Disease (G20) Advanced Parkinson Disease (G2000) Grave Parkinson Disease (G2000) Severe Parkinson Disease (G2000)

a. <u>Code</u> G214 (Vascular parkinsonism) when reported due to conditions listed in the causation table under address code G214.

			Codes for Record
1.	I	(a) Parkinsonism	G214
		(b) Arteriosclerosis	1709
		(c)	

<u>Code to</u> G214 (Vascular parkinsonism) when reported due to conditions listed in the causation table under G214.

b. Code G219 (Secondary parkinsonism) when reported due to:

A170-A179	B060	B949	R75	Y20-Y369
A504-A539	B200-B24	F200-F209	S000-T357	Y600-Y849
A810-A819	B261	G000-G039	T66-T876	Y850-Y872
A870-A89	B375	G041-G09	T900-T982	Y881-Y899
B003	B900	G20-G2000	T983	
B010	B902	G218-G219	X50-X599	
B021-B022	B91	G300-G309	X70-X84	

B051		B941	1950-1959	X91-Y09	
1.	I	(a) Parkinsonis (b) Arterioscler (c)			Codes for Record G214 I709
		ode to G214 (Vas ted in the causa	•	,	ed due to conditions
2.	Ι	(a) Parkinson d (b) Tuberculous (c)			G219 A170
		•	, ,	sonism) when repo table under G219.	
3.	Ι	(a) Secondary I (b) (c)	Parkinson dise	ase	G219
	Co	ode to G219 as in	ndexed.		

20. Cerebral Sclerosis (G379)

<u>Code</u> I672 (Cerebrovascular atherosclerosis):

a. When reported due to or on the same line with conditions listed in the causation table under address code I672.

		Codes for Record
Ι	(a) Cerebral sclerosis	I672
	(b) Diabetes	E149

<u>Code to</u> E149. The code E149 is listed as a subaddress to I672 in the causation table so this sequence is accepted.

b. When reported as causing

I600-I679 I690-I698

		Codes for Record
Ι	(a) Cerebral thrombosis	I633
	(b) Cerebral sclerosis	I672

<u>Code to</u> I633. Code (b) as cerebrovascular atherosclerosis since reported as causing a cerebral thrombosis. Cerebrovascular atherosclerosis will link (LMP) with cerebral thrombosis.

21. Myopathy (G729)

Code I429 (Cardiomyopathy) when reported due to:

A150-A1690 A178 A181 A188 B332 B560-B575 B948 D500-D649 D758 E100-E149 E40-E519 E639	E648-E649 E660-E669 E740 E760-E769 E831 E880-E889 I00-I259 I300-I4290 I514-I5150 I700-I709 P200-P220	R54 R75 T360-T66 T97 X45 X65 Y15 Y400-Y599 Y842 Y86-Y872 Y883
LOTI	P200-P220 P916	1003
	R31	

		<u>Codes for Record</u>
Ι	(a) Myopathy	I429
	(b) ASHD	I251
	(c)	

<u>Code to</u> I251. The code I251 is listed as a subaddress to I429 in the causation table so this sequence is accepted.

22. Paralysis (any G81, G82, or G83 excluding senile paralysis)

<u>Code</u> the paralysis for decedent age 28 days and over to G80 (Infantile cerebral palsy) with appropriate fourth character:

When reported due to:

P000- P969

Female, 3 months

I (a) Pneumonia
(b) Paraplegia
(c) Injury spinal cord

Codes for Record
1 wk
J189
G808
Final cord
Since birth
P115

<u>Code to</u> P115. Code the paraplegia to infantile cerebral palsy when reported due to a newborn condition.

23. Varices NOS and Bleeding Varices NOS (1839)

- a. Code I859 (Esophageal varices) or
- b. <u>Code</u> I850 (Bleeding esophageal varices):

When reported due to or on same line with:

Alcoholic disease classified to: F101-F109

Liver diseases classified to: B150-B199, B251, B942, K700-K769

Toxic effect of alcohol classified to: T510-T519, T97

Codes for Record

I (a) Varices I859 (b) Cirrhosis of liver K746

<u>Code to K746</u>. The code K746 is listed as a subaddress to I859 in the causation table; therefore, this sequence is accepted.

24. Pneumoconiosis (J64)

<u>Code</u> J60 (Coalworker pneumoconiosis):

When Occupation is reported as:

Coal miner Coal worker Miner

Occupation: Coal Miner

Codes for Record

I (a) Bronchitis J40 (b) Pneumoconiosis J60

<u>Code to</u> J60. Pneumoconiosis becomes coalworker pneumoconiosis when occupation is reported as coal miner.

25. Alveolar Hemorrhage (diffused) (K088)

<u>Code</u> R048 (Lung hemorrhage)

When reported anywhere on record with:

A000-J989	S017-S023
K20-Q379	S026-S028
Q390-R825	
R826	S033
R827-R892	S035-S098
R893	S100-Y899
R894-R961	
R98-S014	

		Codes for Record
Ι	(a) Respiratory Failure	J969
	(b) Alveolar Hemorrhage	R048

<u>Code to</u> R048. The alveolar hemorrhage is reported on the record with a condition listed in the causation table under address R048; therefore, this sequence is accepted.

26. Diaphragmatic Hernia in K44.-

<u>Code</u> Q790 (Congenital diaphragmatic hernia) when reported as causing hypoplasia or dysplasia of lung NOS (Q336).

	Codes for Record
I (a) Lung dysplasia	Q336
(b) Diaphragmatic hernia	Q790
(c)	

<u>Code to</u> congenital diaphragmatic hernia (Q790). The code Q790 is listed as a subaddress to Q336 in the causation tables; therefore, this sequence is accepted.

27. Laennec Cirrhosis NOS (K703)

Code K746 (Nonalcoholic Laennec cirrhosis):

When reported due to:

A000-B99 C000-D539 D730-D739 E02-E0390 E100-E149 E500-E519 E52 E530-E849 F110-F169 F180-F199 I050-I099 I110-I119 I130-I4250 I427-I519 I81 K500-K519 K630-K639 K710-K718 K730-K760 K761 K763 K768-K851 K853-K859 K861-K909 Q410-Q459 Q900-Q999 R75 T360-T509 T520-T659 T97 X40-X44 X46-X49 Y400-Y572 Y573 Y574-Y599 Y640 Y86 Y870-Y872

> Codes for Record **I469**

(a) Cardiac arrest (b) Laennec cirrhosis

(c) Diabetes

Y880 Y881

> K746 E149

<u>Code to</u> E149. The code E149 is listed as a subaddress to K746 in the causation table; therefore, this sequence is accepted.

28. Biliary Cirrhosis NOS (K745)

<u>Code</u> K744 (Secondary biliary cirrhosis):

When reported due to conditions listed in the causation table under address code K744.

		Codes for Record
Ι	(a) Biliary cirrhosis	K744
	(b) Carcinoma pancreas	C259
	(c)	

<u>Code to</u> C259. The code C259 is listed as a subaddress to K744 in the causation table; therefore, this sequence is accepted.

29. Lupus Erythematosus (L930)

<u>Lupus (L930)</u>

<u>Code</u> M321 (Systemic lupus erythematosus with organ or system involvement):

When reported as causing a disease of the following systems:

Anemia

Circulatory (including cardiovascular, lymph nodes, spleen)

Gastrointestinal

Musculoskeletal

Respiratory

Thrombocytopenia

Urinary

		Codes for Record
Ι	(a) Nephritis	N059
	(b) Lupus erythematosus	M321
	(c)	

<u>Code to M321</u>. Lupus is reported as causing a disease of the urinary system; therefore, it is coded as systemic lupus erythematosus.

30. Gout (M109)

Code M104 (Secondary gout):

When reported due to conditions listed in the causation table under address code M104.

		<u>Codes for Record</u>
Ι	(a) Perforated gastric ulcer	K255
	(b) Gout	M104
	(c) Waldenstrom macroglobulinemia	C880

<u>Code to</u> C880. The code C880 is listed as a subaddress to M104 in the causation table; therefore, this sequence is accepted.

31. Kyphosis (M402)

Code M401 (Secondary kyphosis):

When reported due to conditions listed in the causation table under address code M401.

		Codes for Record
Ι	(a) COPD	J 44 9
	(b) Kyphosis	M401
	(c) Spinal osteoarthritis	M479

<u>Code to M479</u>. The code M479 is listed as a subaddress to M401 in the causation table; therefore, this sequence is accepted.

32. Scoliosis (M419)

<u>Code</u> M415 (Secondary scoliosis):

When reported due to conditions listed in the causation table under address code M415.

		Codes for Record
Ι	(a) Pneumonia	J189
	(b) Scoliosis	M415
	(c) Progressive systemic sclerosis	M340

<u>Code to M340</u>. The code M340 is listed as a subaddress to M415 in the causation table; therefore, this sequence is accepted.

33. Osteonecrosis (M879)

Code M873 (Secondary osteonecrosis):

When reported due to conditions listed in the causation table under address code M873.

I (a) Septicemia A419
(b) Osteonecrosis hip M873
(c) Infective myositis M600

<u>Code to M600</u>. The code M600 is listed as a subaddress to M873 in the causation table; therefore, this sequence is accepted.

34. Cesarean Delivery for Inertia Uterus (0622)

Hypotonic Labor (0622)
Hypotonic Uterus Dysfunction (0622)

Inadequate Uterus Contraction (0622)

Uterine Inertia During Labor (0622)

Code O621 (Secondary uterine inertia):

When reported due to conditions listed in the causation table under address code O621.

I (a) Uterine inertia O621
(b) Diabetes mellitus of pregnancy O249

<u>Code to O249</u>. The code O249 is listed as a subaddress to O621 in the causation table; therefore, this sequence is accepted.

35. Brain Damage, Newborn (P112)

Code P219 (Anoxic brain damage, newborn)

When reported due to:

A000-P029

P040-P082

P132-P158

P200-R825

R826

R827-R892

R893

Male, 9 hours

I (a) Brain damage
P219
(b) Congenital heart disease
Q249

<u>Code to</u> Q249. The code Q249 is listed as a subaddress to P219 in the causation table; therefore, this sequence can be accepted.

36. Intracranial Nontraumatic Hemorrhage of Fetus and Newborn (P52)

<u>Code</u> P10 (Intracranial laceration and hemorrhage due to birth injury) with the appropriate fourth character:

When reported due to conditions listed in the causation table under address code P10:

Male, 9 hours	Codes for Record
I (a) Cerebral hemorrhage	P101
(b) Fractured skull during birth	P130

<u>Code to P130</u>. The code P130 is listed as a subaddress to P101 in the causation table; therefore, this sequence is accepted.

37. Hypoplasia or Dysplasia of Lung NOS (Q336)

<u>Code</u> P280 (Primary atelectasis of newborn):

When reported anywhere on the record with the following codes and not reported due to diaphragmatic hernia in K44.- or in Q790, and there is no indication that the condition was congenital:

A500-A509	P280
B200-B24	P350-P399
P000-P009	
P011-P013	P612
P050-P073	Q600-Q611

P220-P229 Q613-Q649 R75

Codes for Record

I (a) Hypoplasia lung P280

(b)

II Prematurity P073

Code to primary atelectasis of newborn (P280).

Female, 5 hrs. <u>Codes for Record</u>

I (a) Dysplasia of lung 5 hrs Q336

(b) (c)

II Hyaline membrane disease P220

<u>Code to</u> Q336 since the duration and age are the same indicating that the condition was congenital.

38. Fracture (any site) (T142)

Code M844 (Pathological fracture):

a. When reported due to:

A180	D480	M320-M351	M854-M879	Q799
A500-A509	D489	M359	M893-M895	T810-T819
A521 A527-A539	E210-E215	M420-M429	M898-M939	T840-T849
A666	E550-E559	M45-M519	M941-M949	T870-T889
C000-C399	E896-E899	M600	M960	
C430-C794	G120-G129	M843-M851	M966-M969	
C796-C97	M000-M1990		Q770-Q789	
D160-D169				

b. When reported due to or on the same line with:

C40-C41 M83 C795 M88

M80-M81

NOTE: If a fracture qualifies as pathological, code all fractures reported of the same site

pathological as well.

Codes for Record

Ι	(a) Fracture hip	M844
	(b) Osteoarthritis	M199

<u>Code to M199</u>. The code M199 is listed as a subaddress to M844 in the causation table; therefore, this sequence is accepted.

		Codes for Record
Ι	(a) Aspiration pneumonia	J690
	(b) Left hip fracture	M844
II	Hip fracture, anemia, osteoporosis	M844 D649 M819

<u>Code to M809</u>. Hip fracture in Part II is reported on the same line with osteoporosis and is coded as pathological. Since fracture of the same site is reported on (b), it is coded as pathological as well. The sequence is accepted and Rule C is applied.

39. Starvation NOS (T730)

Code E46 (Malnutrition NOS):

When reported due to:

A000-E649	L100-L129	R13	T058 T065-T08 T091-T099 T141 T148-T149 T170-T217 T270-T329 T360-T659 T800-T889 T97 T983 V010-X52 X54-Y05 Y070-Y899
E670-F509	L400-L409	R54	
F530-F539	L510-L539	R600-R609	
F608-F609	L890-L899	R630	
F680-F73	L97	R633-R634	
F920	L984	R75	
F982-F983	M000-M1990	S010-S099	
F989-G98	M300-N459	S110-S199	
I00-J80	N700-N768	S210-S299	
J82-J989	O000-Q079	S310-S399	
K020-K029	Q200-Q824	T019-T021	
K040-K069	Q850-Q999	T029	
K080-K929	R11	T041	

	Codes for Record
(a) Anemia	D649
(b) Starvation	E46
(c) Cancer of esophagus	C159
	(b) Starvation

<u>Code to</u> C159. Code I(b) as malnutrition since reported due to cancer of esophagus.

40. Compartment Syndrome (T796)

<u>Code</u> M622 (Nontraumatic compartment syndrome):

When reported due to conditions listed in the causation table under address code M622.

		Codes for Record
Ι	(a) Compartment syndrome	M622
	(b) Hemorrhagic pancreatitis	K859

<u>Code to K859</u>. Code I (a) M622 since reported due to pancreatitis.

L. Effect of duration on classification

In evaluating the reported sequence of the direct and antecedent causes, the interval between the onset of the disease or condition and time of death must be considered. This would apply in the interpretation of "highly improbable" relationships (Section III, A, 2) and in Modification Rule F (Seguela).

1. <u>Duration on a lower line in Part I shorter than that of one reported above it</u>

If a condition in a "due to" position is reported as having a duration which is **shorter** than that of one above it, the condition on the lower line is not accepted as the cause.

			Codes for Record
Ι	(a) Congestive heart failure	2 days	I500
	(b) Pneumonia	10 days	J189
	(c) Cerebral embolism	3 days	I634

<u>Code to</u> pneumonia (J189), selected by Rule 1. The duration on I(c) prevents the selection of cerebral embolism as the underlying cause of the condition on I(b).

			Codes for Record
I	(a) Congestive heart failure	1-10-99	I500
	(b) Pneumonia	2-08-99	J189
	(c) Cerebral embolism	1-20-99	I634

<u>Code to</u> congestive heart failure (I500), selected by Rule 2. The stated date for the condition reported on I(a) predates those reported on I(b)

and I(c); therefore, neither is accepted as the cause of the condition on I(a).

2. Two conditions with one duration

When two or more conditions are entered on the same line with one duration, the duration is disregarded since there is no way to establish the condition to which the duration relates.

			Codes for Record
Ι	(a) Chronic myocarditis	2 yrs	I514
	(b) Chronic nephritis	2 mos	N039 N19
	(c) with renal failure		

<u>Code to</u> chronic nephritis (N039), selected by Rule 1. The duration for the conditions reported on I(b) is disregarded.

I (a) Myocardial ischemia 2 yrs I259 I219

(b) and myocardial

(c) infarction

<u>Code to</u> I219. The duration is disregarded. Myocardial ischemia (I259), selected by Rule 2, links (LMP) with myocardial infarction (I219).

3. Qualifying conditions as acute or chronic

- a. Usually the interval between onset of a condition and death should not be used to qualify the condition as "acute" or "chronic." However, when assigning codes to certain conditions classified as "Ischemic heart diseases" the Classification provides the following specific guidelines for classifying a condition with a **stated** duration as acute or chronic:
 - acute or with a stated duration of 4 weeks or less
 - chronic or with a stated duration of over 4 weeks

(a) Nephritis 2 years N059

<u>Code to</u> nephritis, unqualified (N059). Do not use duration to qualify as chronic.

Code for Record

I (a) Acute myocardial infarction 3 mos. I258

(b)

(c)

<u>Code to</u> infarction, myocardium, acute, with a stated duration of over 4 weeks, I258.

b. For the purpose of interpreting these instructions:

Consider these terms:	To mean:
brief	4 weeks or less
days	or acute
hours	
immediate	
instant	
minutes	
recent	
short	
sudden	
weeks (few) (several)	
longstanding	over 4 weeks
1 month	or chronic

I	(a) Aneurysm heart	Duration weeks	Code for Record I219
•	(b) (c)		
	(C)		

<u>Code to</u> aneurysm, heart, with a stated duration of 4 weeks or less, I219. "Weeks" is interpreted to mean 4 weeks or less.

When the interval between onset of a condition and death is stated to be "acute" or "chronic," consider the condition to be specified as acute or chronic.

		Duration	Codes for Record
Ι	(a) Heart failure	1 hour	I509
	(b) Bronchitis	acute	J209

<u>Code to</u> "acute" bronchitis (J209) since "acute" is reported in the duration block.

c. Exacerbation

Interpret "exacerbation" as an acute phase of a disease. Code "exacerbation" of a chronic specified disease to the acute and chronic stage of the disease if the Classification provides separate codes for "acute" and "chronic."

Codes for Record

I (a) Exacerbation of chronic obstructive lung disease

J441 J449

<u>Code to</u> the acute and chronic stages of the specified disease since the Classification provides separate codes for the "acute" and "chronic." The underlying cause code is J441, selected by Rule 2.

d. Acute and chronic

Sometimes the terms, acute and chronic, are reported preceding two or more diseases. In these cases, use the term ("acute" or "chronic") with the condition it <u>immediately</u> precedes.

I (a) Chronic renal and liver failure

Codes for Record
N189 K7290

<u>Code to</u> renal failure, chronic and liver failure NOS. The underlying cause is N189, selected by Rule 2.

4. Conflict in durations

When conflicting durations are entered for a condition, give preference to the duration entered in the space for interval between onset and death.

		Duration	Code for Record
Ι	(a) Ischemic ht dis - 2 weeks	years	I259

<u>Use</u> the duration in the block to qualify the ischemic heart disease. Code the underlying cause to I259, selected by the General Principle.

5. Span of dates

Interpret dates entered in the spaces for interval between onset and death that are separated by a slash (/), dash (-), etc., as meaning from the first date to the second date. Disregard such dates if they extend from one line to another and there is a condition reported on both of these lines since the span of dates could apply to either condition.

Record	Date of death 10-6-98	Duration	Codes for
<u>record</u>	I (a) MI	10/1/98 -	I219
	(b) Ischemic heart disease	10/6/98	I259

Disregard duration and code each condition as indexed since the dates extend from I(a) to I(b). Code the underlying cause to I219. Ischemic heart disease (I259), selected by the General Principle, links (LMP) with myocardial infarction (I219).

Record	Date of death 10-6-98	Duration	Codes for
Record	I (a) Aneurysm of heart (b)	10/1/98 - 10/6/98	I219

Since there is only one condition reported, apply the duration to this condition. The underlying cause is aneurysm, heart, acute or with a stated duration of 4 weeks or less, I219.

Record	Date of death 10-6-98	Duration	Codes for
<u>Record</u>	I (a) Ischemic heart disease (b) Arteriosclerosis	10/1/98 - 10/6/98	I249 I709

Apply the duration to I(a). The underlying cause is I249. Arteriosclerosis, I709, selected by General Principle, links (LMP) with ischemic heart disease (I249).

6. <u>Congenital malformations</u>

Conditions classified as congenital malformations, deformations and chromosomal abnormalities (Q00-Q99), even when not specified as congenital on the death certificate, should be coded as such if the interval between onset and death and the age of the decedent indicate the condition existed from birth.

Dogord	Female, 45 years	Duration	Codes for
Record	I (a) Heart failure (b) Stricture of aortic		I509 Q230
	(c) valve	45 years	-

<u>Code to</u> congenital aortic stricture (Q230) because the interval between onset and death and the age of the decedent indicates the condition existed from birth.

7. <u>Congenital conditions</u>

When a sequence is reported involving a condition specified as congenital due to another condition not so specified, both conditions may be considered as having existed from birth provided the sequence is a probable one.

		Codes for Record
Ι	(a) Renal failure since birth	P960
	(b) Hydronephrosis	Q620

<u>Code to</u> congenital hydronephrosis (Q620) since this condition resulted in a condition reported as existing since birth.

Do not use the interval between onset and death to qualify conditions classified to categories Q00-Q99, congenital anomalies, as acquired.

Duration Codes for Record

I (a) Renal failure 3 months N19
(b) Pulmonary stenosis 5 years Q256

<u>Code to</u> Q256, Stenosis, pulmonary. Do not use the duration to qualify the pulmonary stenosis as acquired.

8. <u>Sequela</u>

See Modification Rule F.

9. Subacute

In general, where ICD provides for acute forms of a disease but not for subacute, the subacute forms are classified as for acute. For example, subacute renal failure is coded to acute renal failure (N179).

10. Maternal conditions

Categories O95 (Obstetric death of unspecified cause), O960-O969 (Death from any obstetric cause occurring more than 42 days but less than one year after delivery), and O970-O979 (Death from sequela of obstetric causes) classify obstetric deaths according to the time elapsed between the obstetric event and the death of the woman.

Category O95 is to be used when a woman dies during pregnancy, labor, delivery, or the puerperium and the only information provided is "maternal" or "obstetric" death. If the obstetric cause of death is specified, code to the appropriate category. Category O960-O969 is used to classify deaths from direct or indirect obstetric causes that occur more than 42 days but less than a year after termination of the pregnancy. Category O970-O979 is used to classify deaths from direct or indirect obstetric causes which occur one year or more after termination of the pregnancy.

M. Effect of "age of decedent" on classification

 Age of the decedent should always be noted at the time the cause of death is being coded. Certain groups of categories are provided for certain age groups. There are many conditions within certain categories which cannot be properly classified unless the age is taken into consideration.

Generally the following definitions will apply to age at time of death:

Newborn, Neonatal, Neonatorum -less than 28 days, even though death may have occurred later

Infant or Infantile -less than 1 year

Child -less than 18 years

Male, 27 days <u>Code for Record</u>

I (a) G.I. hemorrhage P543

Code to gastrointestinal hemorrhage of newborn (P543).

2. <u>Congenital malformations</u>

Age at the time of death may be used for certain conditions to consider them **congenital** in origin. Assume the following conditions are congenital provided there is no indication that they were acquired after birth:

If the age of the decedent is:

a. Less than 28 days:

heart disease NOS hydrocephalus NOS

Female, 27 days

I (a) Cerebral edema
(b) Hydrocephalus

Codes for Record
P524
Q039

<u>Code to</u> congenital hydrocephalus (Q039) since the age of decedent is less than 28 days.

b. Less than I year:

aneurysm (aorta, aortic) (brain) (cerebral) (circle of Willis) (coronary) (peripheral) (racemose) (retina) (venous)

aortic stenosis

atresia

atrophy of brain

cyst of brain

deformity

displacement of organ

ectopia of organ

hypoplasia of organ

malformation

pulmonary stenosis

valvular heart disease (any valve)

Male, 2 months

I (a) Cardiac failure

Codes for Record
I509

(b) Aortic stenosis

Q230

<u>Code to</u> congenital aortic stenosis (Q230) since the age of decedent is less than 1 year.

N. Sex and age limitations

Where the underlying cause of death is inconsistent with the sex or appears to be inconsistent with the age, the accuracy of the underlying cause of death should be re-examined and the age and/or sex should be verified.

If the sex and cause are inconsistent, the certificate is examined to determine if the medical and demographic data are accurately coded based on reporting. If the sex is determined to be incorrect, correct the data record. If the sex entry is correct but not consistent with the underlying cause of death, the death should be coded to the minimum necessary to be acceptable for either sex.

If the age and cause are inconsistent, the age should be verified by subtracting the date of birth from the date of death and the coded entry should be corrected. Care should be exercised in selecting the correct underlying cause of death in terms of age restrictions in ICD.

Detailed ICD category-age-sex cross edits are contained in the NCHS Instruction Manual, <u>Part 11</u> (<u>Computer Edits for Mortality Data</u>). These edits are carried out through computer applications that provide listings for correcting data records to resolve data inconsistencies. These listings contain both absolute edits for which age-cause and/or sex-cause must be consistent and conditional edits of age-cause which are unlikely but acceptable following reverification of coding accuracy.

O. Interpretation of expressions indicating doubtful diagnoses

1. <u>Doubtful qualifying expressions</u>

Conditions qualified by expressions such as "apparently," "presumably," "?," "perhaps," and "possibly" which throw doubt on the statement of cause of death are to be accepted as though no such qualifications were made. The rules for selection will be followed in determining the underlying cause, with no special preference given to conditions which are not qualified by these expressions. When a condition is qualified by "rule out," "ruled out," "r/o," etc., do not assign a code for the condition. When two conditions are reported on one line and both are preceded by one of these doubtful expressions, consider as a statement of either/or.

Codes for Record

K922

I (a) Hemorrhage of stomach

(b) Probable ulcers of the stomach K259

<u>Code to</u> ulcer of stomach with hemorrhage (K254).

2. Interpretation of "either...or..."

a. When the condition is qualified by "either ... or ..." with respect to anatomical site, assign to the residual category for the group or anatomical system in which

the sites are classified.

Code for Record

(a) Cancer of kidney or bladder

C689

Code to malignant neoplasm of unspecified urinary organs (C689).

b. When the condition is qualified by "either ... or ..." with respect to sites in different anatomical systems, assign to the residual category for the disease or condition specified.

Code for Record

I (a) Cancer of adrenal or kidney

C80

Code to malignant neoplasm without specification of site (C80) since adrenal and kidney are in different anatomical systems.

c. When different diseases or conditions are qualified by "either ... or ...," and only one anatomical site/system is involved, assign to the residual category relating to the anatomical site/system.

Code for Record

(a) Tuberculosis or cancer of lung

J9840

Code to disease of lung (J984). Both conditions involve the lung.

Code for Record

(a) Stroke or heart attack

I99

Code to disease, circulatory system (199). Both conditions are in the circulatory system.

NOTE: When embolism and thrombosis are qualified by a statement of "either...or...", code to Clot (I749).

Code for Record

(a) Cardiac thrombosis vs pulmonary embolism

Code to I749, clot (blood). Embolism and thrombosis are both blood clots, and Clot NOS is a more specific category than Disease, circulatory system.

d. When different diseases or conditions are classifiable to the same three character category with different fourth characters, assign to the three character category with fourth character "9."

Code for Record

I259

I (a) ASCVD or ASHD

Code to the residual category for ischemic heart disease (I259).

e. When different diseases or conditions are classifiable to different three character categories and Volume 1 provides a residual category for the disease in general, assign the residual category.

Code for Record

I259

I (a) MI or coronary aneurysm

<u>Code to</u> the residual category for ischemic heart disease (I259) using Volume 1.

f. When different diseases or conditions involving different anatomical systems are qualified by "either ... or ...," assign to "other specified general symptoms and signs (R688).

Code for Record

R688

I (a) Gallbladder colic or

(b) coronary thrombosis

Code to other specified general symptoms and signs (R688).

g. When diseases and injuries are qualified by "either ... or ...," assign to "other ill-defined and unspecified causes of mortality" (R99).

Code for Record

R99

I (a) Coronary occlusion or

(b) war injuries

Code to other ill-defined and unspecified causes of mortality (R99).

For doubtful diagnosis involving accidents, suicides, and homicides, refer to Section IV, B, Y10-Y34.

P. Interpretation of nonmedical connecting terms used in reporting

The following connecting terms should be interpreted as meaning "due to, or as a consequence of" when the entity immediately preceding and following these terms is a disease condition, nature of injury or an external cause:

after induced by arising in or during occurred after as (a) complication of occurred during as a result of occurred in occurred when caused by occurred while

complication(s) of origin

during received from received in etiology following resulting from for resulting when from secondary to (2) subsequent to in incident to sustained as incurred after sustained by sustained during incurred during incurred in sustained in incurred when sustained when sustained while

The following terms are interpreted to mean that the condition following the term was due to the condition that preceded it:

as a cause of led to
cause of manifested by
caused producing
causing resulted in
followed by resulting in
induced underlying
leading to with resultant

with resulting

The following terms are interpreted to mean "or":

and/or versus

The following terms imply that the conditions are meant to remain on the same line. They are separated by "and" or by another connecting term that does not imply a "due to" relationship:

and with (\bar{c}) accompanied by precipitated by predisposing (to)

associated with
complicated by
complicating
consistent with

superimposed on

Q. Deletion of "due to" on the death certificate

When the certifier has indicated conditions in Part I were not causally related by marking through items I(a), I(b), I(c) and/or I(d), or through the printed "due to, or as a consequence of" which appears below items I(a), I(b), and I(c) on the death certificate, proceed as follows:

1. If the deletion(s) indicates none of the conditions in Part I were causally related, consider as though all of the conditions had been reported on the uppermost used line.

I (a) Heart disease I519 I10 N039
(b) Malignant hypertension
(c) Chronic nephritis
II Cancer of kidney C64

Code to heart disease, unspecified (I519), by Selection Rule 2.

I (a) Congestive heart failure (b) ASHD (c)

II Pneumonia Codes for Record I500 I251

Codes for Record I500 I251

I500 I251

I500 I251

I500 I251

<u>Code to</u> arteriosclerotic heart disease (I251). Congestive heart failure, selected by Rule 2, links (LMP) with ASHD.

2. If only item, I(c) or the printed "due to, or as a consequence of" (which appears below line I(b)) is marked through, consider the condition(s) reported on line I(c) as though reported as the last entry (or entries) on the preceding line.

		Codes for Record
Ι	(a) Heart block	I459
	(b) Chronic myocarditis	I514 I619
	(c) Cerebral hemorrhage	
II	Bronchopneumonia	J180

Code to myocarditis, unspecified (I514) by Selection Rule 1.

3. If only one item, for example, "I(b)" or the printed "due to, or as a consequence of" (which appears below line I(a)) is marked through, consider the condition(s) reported on line I(b) as though reported as the last entry (or entries) on the preceding line.

Codes for Record

I469 K746

(a) Cardiac arrest

(b) Cirrhosis of liver

F102

(c) Alcoholism

<u>Code to</u> alcoholic cirrhosis of liver (K703). Alcoholism is selected by the General Principle, and is linkage with mention of combination (LMC) with cirrhosis of liver.

4. If the "due to, or as a consequence of" is partially deleted, consider as if completely deleted.

Codes for Record

R092

I (a) Cardiorespiratory failure

Due to, or as a consequence of

(b) Infarction of brain I639 I251

Due to or, as a consequence of (c) Coronary arteriosclerosis

<u>Code to</u> infarction of brain (I639) by applying Rule 1. Consider coronary arteriosclerosis as the second entry on I(b).

R. Numbering of causes reported in Part I

Where the certifier has numbered all causes or lines in Part I, that is, 1, 2, 3, etc., the originating antecedent is selected by applying Selection Rule 2. In the application of this rule, consideration is given to all causes which are numbered whether or not the numbering is extended into Part II. This provision applies whether or not the "due to" on lines I(b), I(c), and/or I(d) are marked through.

Codes for Record

I (a) 1. Coronary occlusion

I219 E149 I10 I709

N289 J1110

(b) 2. Diabetes, chronic, severe

(c) 3. Hypertension and arteriosclerosis

4. Renal disease

II 5. Influenza, 1 week

Code to coronary occlusion (I219) by applying Selection Rule 2.

Where part of the causes in Part I are numbered, the interpretation is made on an individual basis.

Codes for Record

I (a) Bronchopneumonia J180

(b) 1. Cancer of stomach C169 E149

(c) 2. Diabetes

<u>Code to</u> cancer of stomach (C169) by applying Selection Rule 1. The conditions numbered 1. and 2. are considered as if they were reported on I(b).

S. Terms that stop the sequence

Includes:

Cause not found Immediate cause unknown
Cause unknown No specific etiology identified
Cause undetermined No specific known causes

Could not be determined Nonspecific causes

Etiology never determined Not known

Etiology not defined Obscure etiology
Etiology uncertain Undetermined
Etiology unexplained Uncertain
Etiology unknown Unclear

Etiology undetermined Unexplained cause

Etiology unspecified Unknown Final event undetermined ? Cause Immediate cause not ? Etiology

determined

I (a) Cardiac arrest I469
(b) Stroke I64

(c) Cause unknown

(d) Diabetes E149

<u>Code to</u> stroke (I64) using Rule 1. "Cause unknown" on line (c) stops the sequence.

I (a) Pneumonia J189
(b) Intestinal obstruction K566
(c) Undetermined

(d) Ulcerative colitis K519

<u>Code to</u> ulcerative colitis (K519). "Undetermined" on line (c) stops the sequence. Intestinal obstruction, selected by Rule 1, is considered a direct sequel (DS) of the ulcerative colitis.

Codes	for	Record
K259		

I (a) Gastric ulcer, cause unknown

(b) Rheumatoid arthritis

(c) M069

<u>Code to</u> gastric ulcer (K259). "Cause unknown" on line (a) stops the sequence.

T. Querying cause of death

Because the selection of the underlying cause of death is based on how the physician reports causes of death as well as what he reports, State and local vital statistics offices should query certifying physicians where there is doubt that the manner of reporting reflects the true underlying cause of death. Querying is most valuable when carried out by persons who are thoroughly familiar with mortality medical classification.

It is possible to choose a presumptive underlying cause for any cause-of-death certification no matter how poorly reported. However, selecting the cause by arbitrary rules (Rules 1-3) is not only difficult and time consuming, but the end results often are not satisfactory. No set of arbitrary procedures can deduce what was in the physician's mind when he certified the cause of death. Querying can be used to great advantage to inform physicians of the proper method of reporting causes of death. It is hoped that intensive querying and other educational efforts will reduce the necessity of resorting to arbitrary rules, and at the same time improve the quality and completeness of the reporting.

When a certifier is queried about a particular cause or for inadequate or missing information he may or may not have at hand, the query should be specific. It should be worded in such a manner that it requires a minimum amount of the certifier's time. When the queries are sufficiently specific to elicit specific replies, the final coding should reflect this additional information from the certifier.

The NCHS uses the additional information (AI) filmed following the record or received on a separate supplemental document in assigning the underlying cause of death.

		Codes for Record
Ι	(a) Congestive heart failure	I500
	(b) Renal disease	N059

AI Renal disease was nephritis

<u>Code to N059</u>, unspecified nephritic syndrome. It is assumed the query was to establish the specific renal disease.

		Codes for Record
Ι	(a) Congestive heart failure	I500
	(b) Hypostatic pneumonia	J182
	(c) C349	
ΑI	Underlying cause was cancer of lung	

<u>Code to</u> C349, cancer of lung. It is assumed the query was to establish the cause of the hypostatic pneumonia.

Codes for Record

Ι	(a) Pulmonary embolism	I269
	(b) Myocarditis	I514
	(c) Arteriosclerosis	I709
	(d)	C269

AI Underlying cause was cancer of g.i. tract

<u>Code to</u> I514, myocarditis. The additional information cannot be used to replace the reported underlying cause. The reply alone is not sufficient. If this case was queried, either the question or the circumstances of why the AI was included should also have been reported. If the AI had included "the conditions on (b) and (c) should be in Part II," the reply would have been self-explanatory.

SECTION IV - CLASSIFICATION OF CERTAIN ICD CATEGORIES

A. Infrequent and Rare Causes of Death in the United States

The ICD contains conditions which are infrequent causes of death in the United States. If one of these conditions (see Appendix A) is reported as a cause of death, the diagnosis should have been confirmed by the certifier or the State Health Officer when it was first reported. A notation of confirmation should be recorded on the copy of the certificate sent to NCHS. In the absence of this notation, the NCHS coder will code the disease as stated; the State Health Officer will be contacted at the time of reconciliation of rejected data record by control cycle to confirm the accuracy of the certification.

B. Coding Specific Categories

The following are the international linkages and notes with expansions and additions concerning the selection and modification of conditions classifiable to certain categories. They are listed in tabular order. Notes dealing with linkages appear at the category from which the combination is EXCLUDED. Therefore, reference should be made to the category or code within parentheses before making the final code assignment. For a more complete listing, refer to NCHS Instruction Manual, Part 2c, ICD-10 ACME
Decision Tables for Classifying the Underlying Causes of Death, 2017.

The following notes often indicate that if the provisionally selected code, as indicated in the left-hand column, is present with one of the conditions listed below it, the code to be used is the one shown in **bold** type. There are two types of combination:

A00-B99 Certain infectious and parasitic diseases

Except for human immunodeficiency virus [HIV] disease (B20-B24), when reported as the originating antecedent cause of a malignant neoplasm, code **C00-C97**.

A15.- Respiratory tuberculosis, bacteriologically and histologically confirmed

Not to be used for underlying cause mortality coding.

[&]quot;with mention of" means that the other condition may appear anywhere on the certificate;

[&]quot;when reported as the originating antecedent cause of" means that the other condition must appear in a correct causal relationship or be otherwise indicated as being "due to" the originating antecedent cause.

A16.0 Tuberculosis of lung, bacteriologically and histologically negative

A16.1 Tuberculosis of lung, bacteriological and histological examination not done

Not to be used for underlying cause mortality coding.

A16.2-.9 Respiratory tuberculosis, not confirmed bacteriologically or histologically

with mention of: J60-J64 (Pneumoconiosis), code **J65**

A17.- Tuberculosis of nervous system

A18.- Tuberculosis of other organs

with mention of:

A16.- (Respiratory tuberculosis), code **A16**.-, unless reported as the originating antecedent cause of and with a specified duration exceeding that of the condition in A16.-

A22.- Anthrax

Not to be used as the underlying cause if reported with accident, homicide, suicide anywhere on the record, could not be determined in the Manner of Death box only, or designated as an act of terrorism. Code accident (X58), homicide (Y08), suicide (X83), could not be determined (Y33), or terrorism (U016)

A35 Other tetanus

INCLUDES: accidents with mention of tetanus

I (a) Tetanus A35
(b) Contusion, foot S903
II Accident: Fall W19

Code to tetanus (A35).

Codes for Record A35

S720

I (a) Tetanus (b) Fracture of hip

II X590

Code to tetanus (A35).

A39.2 Acute meningococcemia

A39.3 Chronic meningococcemia

A39.4 Meningococcemia, unspecified

with mention of:

A39.0 (Meningococcal meningitis), code **A39.0** A39.1 (Waterhouse-Friderichsen syndrome), code **A39.1**

A40.- Streptococcal septicemia

A41.- Other septicemia

A46 Erysipelas

Code to these diseases when they follow a superficial injury (any condition in S00, S10, S20, S30, S40, S50, S60, S70, S80, S90, T00, T09.0, T11.0), or first degree burn; when they follow a more serious injury, code to the external cause of the injury.

		Codes for Record
Ι	(a) Septicemia	A419
	(b) Contusion, foot	S903
II	Accident: Fall	W19

Code to septicemia, unspecified (A419).

		Codes for Record
Ι	(a) Septicemia	A419
	(b) Fracture of hip	S720

II X590

<u>Code to external event causing fracture of hip (X590).</u>

A49.- Bacterial infection of unspecified site

This category INCLUDES infection by bacterial organisms unspecified as to location or disease and not classified elsewhere. Specific disease conditions indicated to have been bacterial in origin are classified to the specified disease rather than to A49. Examples: staphylococcal enteritis is classified to A04.8 and pseudomonas pneumonia is classified to J15.1.

A80.9 Acute poliomyelitis, unspecified

This category INCLUDES poliomyelitis specified as acute unless there is clear indication that death occurred more than one year after the onset of poliomyelitis. It also INCLUDES poliomyelitis not specified as acute if it is clearly indicated that death occurred less than one year after onset of the poliomyelitis. Otherwise, poliomyelitis should be assigned to Sequela of poliomyelitis (B91).

B16 Acute hepatitis B

B17 Other acute viral hepatitis

when reported as the originating antecedent cause of:
K72.1 (Chronic hepatic failure), code B18.K74.0-K74.2, K74.4-K74.6 (Fibrosis and cirrhosis of liver), code B18.-

B20-B24 Human immunodeficiency virus [HIV] disease

Modes of dying, ill-defined and trivial conditions reported as complications of HIV infection should not be linked to categories in B20-B24 and R75, unless there is a specific entry in Volume 3 to that effect. Conditions classifiable to two or more subcategories of the same category should be coded to the .7 subcategory of the relevant category (B20 or B21).

If a condition classifiable to categories A00-B19, B25-B49, B58-B64, B99, to which sequela rules apply, is mentioned on the record with HIV (B200-B24, R75), use the active phase of the condition in the application of selection and modification rules.

When a blood transfusion is given as treatment for any condition (e.g. a hematological disorder) and an infected blood supply results in a HIV infection, code the HIV as the underlying cause and not the treated condition.

B22.7 HIV disease with multiple diseases classified elsewhere

This subcategory should be used when conditions classifiable to two or more categories from B20-B22 are listed on the certificate.

B34 Viral infection of unspecified site

This category INCLUDES viral infections unspecified as to location or disease and not classified elsewhere. Specific disease conditions indicated to have been viral in origin are classified to the specific disease rather than to B34. Examples: adenovirus enteritis is classified to A082, and acute viral bronchitis is classified to J208.

B95-B97 Bacterial, viral and other infectious agents

Not to be used for underlying cause mortality coding.

C00-D48 Neoplasms

Separate categories are provided for coding malignant primary and secondary neoplasms (C00-C96), Malignant neoplasms of independent (primary) multiple sites (C97), carcinoma in situ (D00-D09), benign neoplasms (D10-D36), and neoplasms of uncertain or unknown behavior (D37-D48). Categories and subcategories within these groups identify sites and/or morphological types.

Morphology describes the type and structure of cells or tissues (histology) as seen under the microscope and the behavior of neoplasms. The ICD classification of neoplasms consists of several major morphological groups (types) including the following:

Carcinomas including squamous cell carcinoma and adenocarcinoma Sarcomas and other soft tissue tumors including mesotheliomas Lymphomas including Hodgkin lymphoma and non-Hodgkin lymphoma Site-specific types (types that indicate the site of the primary neoplasm) Leukemias

Other specified morphological groups

The morphological types of neoplasms are listed following Chapter XX in Volume 1. They are also described in Volume 3 (the Alphabetical Index) with their morphology code and with an indication as to the coding by site. The morphological code numbers consist of five characters: the first four identify the histological type of the neoplasm and the fifth, following a slash, indicates its behavior. These morphological codes (M codes) are not used by NCHS for coding purposes.

The behavior of a neoplasm is an indication of how it will act. The following terms describe the behavior of neoplasms:

Malignant, primary site (capable of rapid growth and of spreading to nearby and distant sites) C80-C97

Malignant secondary (spread from another C77-C79

site; metastasis)

In-situ (confined to one site) D00-D09

Benign (non-malignant) D10-D36

Uncertain or unknown behavior D37-D48

(undetermined whether benign or malignant)

Morphology, behavior, and site must all be considered when coding neoplasms. Always look up the morphological type in the Alphabetical Index before referring to the listing under "Neoplasm" for the site. This may take the form of a reference to the appropriate column in the "Neoplasm" listing in the Index when the morphological type could occur in several organs. For example:

Adenoma, villous (M8261/1) - see Neoplasm, uncertain behavior

Or to a particular part of that listing when the morphological type originates in a particular type of tissue. For example:

Fibromyxoma (M8811/0) - see Neoplasm, connective tissue, benign.

The Index may give the code for the site assumed to be most likely when no site is reported in a morphological type. For example:

Adenocarcinoma

- pseudomucinous (M8470/3)
- - specified site see Neoplasm, malignant
- - unspecified site C56

Or the Index may give a code to be used regardless of the reported site when the vast majority of neoplasms of that particular morphological type occur in a particular site. For example:

Nephroma (M8960/3) C64

Unless it is specifically indexed, code a morphological term ending in "osis" in the same way as the tumor name to which "osis" has been added is coded. For example, code neuroblastomatosis in the same way as neuroblastoma. However, do not code hemangiomatosis which is specifically indexed to a different category in the same way as hemangioma.

All combinations of the order of prefixes in compound morphological terms are not indexed. For example, the term "chondrofibrosarcoma" does not appear in the Index, but "fibrochondrosarcoma" does. Since the two terms have the same prefixes (in a different order), code the chondrofibrosarcoma the same as fibrochondrosarcoma.

A. Malignant neoplasms

When a malignant neoplasm is considered to be the underlying cause of death, it is most important to determine the primary site. Morphology and behavior should also be taken into consideration. Cancer is a generic term and may be used for any morphological group, although it is rarely applied to malignant neoplasms of lymphatic, hematopoietic and related tissues. Carcinoma is sometimes used incorrectly as a synonym for cancer. Some death certificates may be ambiguous if there was doubt about the primary site or imprecision in drafting the certificate. In these circumstances, if possible, the certifier should be asked to give clarification.

The categories that have been provided for the classification of malignant neoplasms distinguish between those that are stated or presumed to be primary (originate in) of the particular site or types of tissue

involved, those that are stated or presumed to be secondary (deposits, metastasis, or spread from a primary elsewhere) of specified sites, and malignant neoplasms without specification of site. These categories are the following:

C00-C75 Malignant neoplasms, stated or presumed to be primary, of specified sites and different

types of tissue, except lymphoid, hematopoietic, and related tissue

C76 Malignant neoplasms of other and ill-defined sites

C77-C79 Malignant secondary neoplasm, stated or presumed to be spread from another site,

metastases of sites, regardless of morphological type of neoplasm

C80 Malignant neoplasm of unspecified site (primary) (secondary)

C81-C96 Malignant neoplasms, stated or presumed to be primary, of lymphoid, hematopoietic, and

related tissue

C97 Malignant neoplasms of independent (primary) multiple sites

In order to determine the appropriate code for each reported neoplasm, a number of factors must be taken into account including the morphological type of neoplasm and qualifying terms. Assign malignant neoplasms to the appropriate category for the morphological type of neoplasm, e.g. to the code shown in the Index for the reported term. **Morphological types** of neoplasm include categories C40-C41, C43, C44, C45, C46, C47, C49, C70-C72, and C80. Specific morphological types include:

C40-C41 Malignant neoplasm of bone and articular cartilage of other and unspecified sites

Osteosarcoma

Osteochondrosarcoma

Osteofibrosarcoma

Any neoplasm cross-referenced as "See also Neoplasm, bone, malignant"

Code for Record

I (a) Osteosarcoma of leg

C402

<u>Code to</u> osteosarcoma leg (C402). Code the morphological type "Osteosarcoma" to Neoplasm, bone, malignant.

C43 Malignant melanoma of skin

Melanosarcoma

Melanoblastoma

Any neoplasm cross-referenced as "See also Melanoma"

Code for Record

I (a) Melanoma

C439

Code to melanoma, (C439) unspecified site as indexed.

Code for Record

I (a) Melanoma of arm

C436

Code to melanoma of arm (C436) as indexed under site classification.

I (a) Melanoma of stomach

C169

<u>Code to</u> melanoma of stomach (C169). Since stomach is not found under Melanoma in the Index, the term should be coded by site under Neoplasm, malignant, stomach.

C44 Other malignant neoplasm of skin

Basal cell carcinoma

Sebaceous cell carcinoma

Any neoplasm cross-referenced as "See also Neoplasm, skin, malignant"

Code for Record

I (a) Sebaceous cell carcinoma nose

C443

<u>Code to</u> sebaceous cell carcinoma nose (C443). Code the morphological type "Sebaceous cell carcinoma" to Neoplasm, skin, malignant.

C49 Malignant neoplasm of other connective and soft tissue

Liposarcoma

Rhabdomyosarcoma

Any neoplasm cross-referenced as "See also Neoplasm, connective tissue, malignant"

Code for Record

I (a) Rhabdomyosarcoma abdomen

C494

<u>Code to</u> rhabdomyosarcoma abdomen (C494). Code the morphological type "Rhabdomyosarcoma" to Neoplasm, connective tissue, malignant.

Code for Record

I (a) Sarcoma pancreas

C259

<u>Code to</u> sarcoma pancreas (C259). Code the morphological type "Sarcoma" to Neoplasm, connective tissue, malignant. Refer to the "Note" under Neoplasm, connective tissue, malignant, concerning sites which do not appear on this list.

Code for Record

I (a) Angiosarcoma of liver

C223

Code angiosarcoma of liver as indexed.

Code for Record

I (a) Kaposi sarcoma of lung

C467

Code Kaposi sarcoma of lung to Kaposi's, sarcoma, specified site (C467).

C80 Malignant neoplasm without specification of site

Cancer Carcinoma Malignancy

Malignant tumor or neoplasm

Any neoplasm cross-referenced as "See also Neoplasm, malignant"

Code for Record

I (a) Carcinoma of stomach

C169

Code to carcinoma of stomach (C169) as indexed.

C81-C96 Malignant neoplasms of lymphoid, hematopoietic and related tissue

Leukemia Lymphoma

Code for Record

I (a) Lymphoma of brain

2859

<u>Code to</u> lymphoma NOS (C859). Neoplasms in C81-C96 are coded by morphological type and not by site.

B. Neoplasm stated to be secondary

Categories C77-C79 include secondary neoplasms of specified sites regardless of the morphological type of the neoplasm. The Index contains a listing of secondary neoplasms of specified sites under "Neoplasm." If a secondary neoplasm of specified site is reported, code to the morphological type, unless it is a C80 morphological type. If the morphological type is C80, code to the secondary neoplasm.

Code for Record

I (a) Secondary carcinoma of intestine

C785

Code to secondary carcinoma of intestine (C785).

Codes for Record

I (a) Secondary melanoma of lung

C439 C780

<u>Code to</u> melanoma of unspecified site (C439).

C. Malignant neoplasms with primary site indicated

If a particular site is indicated as primary, it should be selected, regardless of the position on the certificate or whether in Part I or Part II. If the primary site is stated to be unknown, see Section H. The primary site may be indicated in one of the following ways:

1. Two or more sites with the same morphology are reported and one site is specified as primary in either Part I or Part II.

Codes for Record

I (a) Carcinoma of bladder C791
II Primary in kidney C64

Code to malignant neoplasm of kidney (C64).

2. The specification of other sites as "secondary," "metastases," "metastasis," "spread" or a statement of "metastasis NOS" or "metastases NOS."

Codes for Record

I (a) Carcinoma of breast C509 (b) Secondaries in brain C793

<u>Code to</u> malignant neoplasm of breast (C509), since another site is specified as secondary.

3. Morphology indicates a primary malignant neoplasm.

If a morphological type implies a primary site, such as hepatoma, consider this as if the word "primary" had been included.

Codes for Record

I (a) Metastatic carcinoma C80 (b) Pseudomucinous adenocarcinoma C56

<u>Code to</u> malignant neoplasm of ovary (C56), since pseudomucinous adenocarcinoma of unspecified site is assigned to the ovary in the Alphabetical Index.

If two or more primary sites or morphologies are indicated, these should be coded according to Sections D, E and G.

D. Independent (primary) multiple sites (C97)

The presence of more than one primary neoplasm could be indicated in one of the following ways:

- mention of two different anatomical sites
- two distinct morphological types (e.g. hypernephroma and intraductal carcinoma)
- by a mix of a morphological type that implies a specific site, plus a second site

It is highly unlikely that one primary would be due to another primary malignant neoplasm except for a group of malignant neoplasms of lymphoid, hematopoietic, and related tissue (C81 - C96), within which, one form of malignancy may terminate in another (e.g. leukemia may follow non-Hodgkin lymphoma). If two or more sites mentioned in Part I are in the same organ system, see Section E. If the sites are not in the same organ system and there is no indication that any is primary or secondary, code to malignant neoplasms of independent (primary) multiple sites (C97), unless all are classifiable to C81-C96, or one of the sites mentioned is a common site of metastases or the lung (see Section G).

			Codes for Record
Ι	(a) Cancer of stomach	3 months	C169
	(b) Cancer of breast	1 year	C509

<u>Code to</u> malignant neoplasms of independent (primary) multiple sites (C97), since two different anatomical sites are mentioned and it is unlikely that one primary malignant neoplasm would be due to another.

		Codes for Record
Ι	(a) Hodgkin disease	C819
	(b) Carcinoma of bladder	C679

<u>Code to</u> malignant neoplasms of independent (primary) multiple sites (C97), since two distinct morphological types are mentioned.

		Codes for Record
Ι	(a) Acute lymphocytic leukemia	C910
	(b) Non-Hodgkin lymphoma	C859

<u>Code to</u> non-Hodgkin lymphoma (C859), since both are classifiable to C81-C96 and the sequence is acceptable.

		Codes for Record
Ι	(a) Leukemia	C959
	(b) Non-Hodgkin lymphoma	C859
	(c) Carcinoma of ovary	C56

<u>Code to</u> malignant neoplasms of independent (primary) multiple sites (C97), since, although two of the neoplasms are classifiable to C81-C96, there is mention of another morphology.

Codes for Record

Ι	(a) Leukemia	C959
II	Carcinoma of breast	C509

<u>Code to</u> leukemia (C959) because the carcinoma of breast is in Part II. When dealing with multiple sites, only sites in Part I of the certificate should be considered (see Section E).

E. Multiple sites

When dealing with multiple sites, generally only sites reported together in Part I or together in Part II of the certificate should be considered except for linkages provided for in the Classification. If malignant neoplasms of more than one site are entered on the certificate, the site listed as primary should be selected. If there is no indication whether primary or secondary, see Sections C, D and G.

1. More than one neoplasm of lymphoid, hematopoietic or related tissue

Code to chronic lymphocytic leukemia (C911).

If two or more morphological types of malignant neoplasm occur in lymphoid, hematopoietic or related tissue (C81-C96), code according to the sequence given since these neoplasms sometimes terminate as another entity within C81-C96. Acute exacerbation of, or blastic crisis (acute) in, chronic leukemia should be coded to the chronic form.

Ι	(a) Acute lymphocytic leukemia (b) Non-Hodgkin lymphoma	Codes for Record C910 C859
<u>Cc</u>	o <u>de to</u> non-Hodgkin lymphoma (C859).	
Ι	(a) Acute and chronic lymphocytic leukemia	Codes for Record C910, C911

Cadaa fan Daaand

2. <u>Multiple sites in the same organ/organ system</u>

Malignant neoplasm categories providing for overlapping sites designated by .8 are not used unless a site is specifically indexed to one of these categories, e.g. anorectum cancer. If the sites mentioned are in the same organ/organ system .9 subcategories should be used. This applies

when the certificate describes the sites as one site "and" another or if the sites are mentioned on separate lines. If one or more of the sites reported is a common site of metastases, see Section G.

a. If there is mention of two subsites in the same organ, code to the .9 subcategory of that three-character category.

I (a) Carcinoma of descending colon and sigmoid C186 C187

<u>Code to</u> malignant neoplasm of colon (C189) since both sites are subsites of the same organ.

I (a) Carcinoma of head of pancreas C250
(b) Carcinoma of tail of pancreas C252

<u>Code to</u> malignant neoplasm of pancreas, unspecified (C259) since both sites are subsites of the same organ.

b. If two or more sites are mentioned and all are in the same organ system, code to the .9 subcategory of that organ system, as in the following list:

C150-C269	Digestive system
C300-C399	Respiratory system
C400-C419	Bone and articular cartilage of limbs, other and unspecified sites
C490-C499	Connective and soft tissue
C510-C579	Female genital organ
C600-C639	Male genital organ
C64-C689	Urinary organ
C700-C729	Central nervous system
C73-C759	Thyroid and other endocrine glands

I (a) Pulmonary embolism I269
(b) Cancer of stomach C169
(c) Cancer of gallbladder C23

<u>Code to</u> ill-defined sites within the digestive system (C269). Stomach and gallbladder are in the same organ system and reported together in the same part.

I (a) Carcinoma of vagina and cervix C52 C539

<u>Code to</u> malignant neoplasm of female genital organs (C579). Vagina and cervix are in the same organ system and are reported together in the same part.

c. If there is no available .9 subcategory or different organ systems are reported, code to malignant neoplasms of independent (primary) multiple sites (C97).

(a) Cardiac arrest Codes for Record I469

(b) Carcinoma of prostate and bladder

C61 C679

<u>Code to</u> malignant neoplasms of independent (primary) multiple sites (C97), since there is no available .9 subcategory.

d. Although, generally only sites in Part I should be considered, the Classification provides linkages for certain sites when reported anywhere on the certificate.

Codes for Record

I (a) Carcinoma of esophagus C159

(b)

(c)

II Carcinoma of stomach

C169

<u>Code to</u> malignant neoplasm of esophagus and stomach (C160). Combine other parts of esophagus, C152 or C155 and stomach, C169 to code C160 in the same manner.

Codes for Record

I (a) Cancer of sigmoid colon C187

(b)

(c)

II Cancer of rectum C20

<u>Code to</u> malignant neoplasm of rectum and colon (C19). Combine colon NOS, C189 and rectum, C20 to code C19 in the same manner.

3. Other exceptions to the multiple sites concept

The following examples are exceptions to the multiple sites concept. Even though the malignant neoplasms are reported in Part I and Part II, apply the linkage as provided by the Classification and Part 2c, Modification Table (Table E).

I (a) Cholangiocarcinoma C221
II Hepatoma C220

Code to hepatoma (C220).

Codes for Record

I (a) Kaposi sarcoma of soft palate C462 II Kaposi sarcoma of skin C460

Code to Kaposi sarcoma of multiple organs (C468).

		Codes for Record
Ι	(a) Carcinoma of facial lymph nodes	C770
II	Carcinoma of axillary lymph nodes	C773

<u>Code to</u> malignant neoplasm of lymph nodes of multiple regions (C778).

	Codes for Record
I (a) Cleaved cell diffuse lymphoma	C831
II Large cell follicular lymphoma	C822

<u>Code to mixed small cleaved and large cell follicular lymphoma (C821).</u>

Also, in the same manner, combine C820 and C822 to code C821; combine C833 and C830 to code C832; and combine C830 and C833 to code C832.

F. Implication of malignancy

Mention on the certificate (anywhere) that a neoplasm (D00-D449, D480-D489) has produced secondaries (C77-C79) according to the Index or instructions, or is stated as metastases NOS, or metastases of a site means that the neoplasm must be coded as primary malignant (whether or not on the list of common sites of metastases), even though this neoplasm without mention of metastases would be classified to some other section of Chapter II.

Ι	(a) Brain metastasis (b) Lung tumor	C793 C349
<u>Co</u>	<u>de to</u> malignant lung tumor (C349).	
Ι	(a) Metastatic involvement of chest wall (b) Carcinoma in situ of breast	Codes for Record C798 C509

Codes for Record

<u>Code to</u> malignant carcinoma of breast (C509).

G. Metastatic neoplasm

When a malignant neoplasm spreads or metastasizes it generally retains the same morphology even though it may become less differentiated. Some metastases have such a characteristic microscopic appearance that the pathologist can infer the primary site with confidence, e.g. thyroid. Widespread metastasis of a carcinoma is often called carcinomatosis. The adjective "metastatic" is used in two ways - sometimes meaning a secondary from a primary elsewhere and sometimes denoting a primary that has given rise to metastases. Neoplasms qualified as metastatic are **always** malignant, either primary or secondary.

Although malignant cells can metastasize anywhere in the body, certain sites are more common than others and must be treated differently (see list of common sites of metastases). However, if one of these

sites appears alone on a death certificate and is not qualified by the word "metastatic," it should be considered primary.

Common sites of metastases

Bone Lymph nodes
Brain Mediastinum
Central nervous system Meninges
Diaphragm Peritoneum
Heart Pleura

Ill-defined sites (sites classifiable to Retroperitoneum

C76) Spinal cord

Liver Lung

Code for Record

I (a) Cancer of brain

C719

<u>Code to</u> primary cancer of brain since it is reported alone on the certificate.

• Special instruction: lung

The lung poses special problems in that it is a common site for both metastases and primary malignant neoplasms. Lung should be considered as a common site of metastases whenever it appears in Part I with sites not on this list. If lung is mentioned anywhere on the certificate and the only other sites are on the list of common sites of metastases, consider lung primary. However, when the bronchus or bronchogenic cancer is mentioned, this neoplasm should be considered primary.

Code for Record

I (a) Carcinoma of lung

C349

C795

C349

<u>Code to</u> malignant neoplasm of lung since it is reported alone on the certificate.

Codes for Record

I (a) Cancer of bone (b) Carcinoma of lung

<u>Code to</u> primary malignant neoplasm of lung (C349) since bone is on the list of common sites of metastases and lung can, therefore, be assumed to be primary.

Codes for Record

I (a) Carcinoma of bronchus C349 (b) Carcinoma of breast C509

<u>Code to</u> malignant neoplasms of independent (primary) multiple sites (C97) because bronchus is excluded from the list of common sites.

• Special Instruction: lymph node

Malignant neoplasm of lymph nodes not specified as primary should be assumed to be secondary.

Code for Record

I (a) Cancer of cervical lymph nodes

C770

Code to secondary malignant neoplasm of cervical lymph nodes (C770).

1. Only one site reported and it's a common site of metastases

If one of the common sites of metastases, except lung, is described as metastatic and no other site or morphology is mentioned, code to secondary neoplasm of the site (C77-C79). If the single site is lung, qualified as metastatic, code to primary of lung.

Code for Record

I (a) Metastatic brain cancer

C793

Code to secondary malignant neoplasm of brain (C793).

Code for Record

I (a) Metastatic carcinoma of lung

C349

Code to malignant neoplasm of lung (C349).

2. All sites reported are common sites of metastases

If all sites reported (anywhere on the record) are on the list of common sites of metastases, code to unknown primary site of the morphological type involved, unless lung is mentioned, in which case code to malignant neoplasm of lung (C349).

I (a) Cancer of liver C787
(b) Cancer of abdomen C798

<u>Code to</u> malignant neoplasm without specification of site (C80), since both are on the list of common sites of metastases. (Abdomen is one of the ill-defined sites included in C76.-.)

I (a) Cancer of brain C793
(b) Cancer of lung C349

<u>Code to</u> cancer of lung (C349), since lung in this case is considered to be primary, because brain, the only other site mentioned, is on the list of common sites of metastases.

3. One of the sites reported is a common site of metastases

If only one of the sites mentioned is on the list of common sites of metastases or lung, code to the site not on the list.

		Codes for Record
Ι	(a) Cancer of lung	C780
	(b) Cancer of breast	C509

<u>Code to</u> malignant neoplasm of breast (C509). In this case, lung is considered to be a common site because breast is not on the list of common sites of metastases.

4. Common sites reported with other sites or morphological types

If one or more of the sites mentioned is a common site of metastases (see list of common sites of metastases) but two or more sites or different morphological types are also mentioned, code to malignant neoplasms of independent (primary) multiple sites (C97) (see Section D). If sites are in the same organ system see Section E.

		Codes for Record
Ι	(a) Cancer of liver	C787
	(b) Cancer of bladder	C679
	(c) Cancer of colon	C189

<u>Code to</u> malignant neoplasms of independent (primary) multiple sites (C97), since liver is on the list of common sites of metastases and there are still two other independent sites.

5. Multiple sites with none specified as primary

If one of the common sites of metastases, excluding lung, is reported anywhere on the certificate with one or more site(s), or one or more morphological type(s), none specified as primary, code to the site or morphological type not on list of common sites.

		<u>Codes for Record</u>
Ι	(a) Cancer of stomach	C169
	(b) Cancer of liver	C787

<u>Code to</u> malignant neoplasm of stomach (C169). The cancer of liver is presumed secondary because it is on the list of common sites.

		Codes for Record
Ι	(a) Peritoneal cancer	C786
II	Mammary carcinoma	C509

<u>Code to</u> malignant neoplasm of breast (C509). The peritoneal cancer is presumed secondary because it is on the list of common sites.

Codes for Record
C793
C434

<u>Code to</u> melanoma of scalp (C434). The brain carcinoma is presumed secondary because it is on the list of common sites.

NOTE: If a malignant neoplasm of lymphatic, hematopoietic, or related tissue (C81-C96) is reported in one part and one of the common sites of metastases is mentioned in the other part, code to the malignant neoplasm reported in Part I.

I (a) Brain carcinomaII Melanoma of scalp

		Codes for Record
Ι	(a) Brain cancer	C719
II	Lymphoma	C859

<u>Code to</u> malignant brain cancer (C719). Since the condition in Part II is a malignant neoplasm of lymphatic, hematopoietic, or related tissue, only Part I conditions are considered.

		Codes for Record
Ι	(a) Brain cancer	C793
	(b) Lymphoma	C859

<u>Code to</u> lymphoma (C859). Brain cancer is presumed secondary, because it is reported in the same part as a malignant neoplasm of lymphatic, hematopoietic, or related tissue.

If lung is mentioned in the same part with another site(s), not on the list of common sites, or one or more morphological types(s), consider the lung as secondary and the other site(s) as primary. If lung is mentioned in one part, and one or more site(s), not on the list of common sites, or one or more morphological type(s) is mentioned in the other part, code to the malignant neoplasm reported in Part I.

		Codes for Record
Ι	(a) Lung cancer	C780
	(b) Stomach cancer	C169

<u>Code to</u> malignant stomach cancer (C169). Lung cancer is presumed secondary because it is reported in the same part as another site.

		Codes for Record
Ι	(a) Lung cancer	C780
	(b) Leukemia	C959

<u>Code to</u> leukemia (C959). Lung cancer is presumed secondary because it is reported in the same part as another morphological type.

Codes for Record

I (a) Bladder carcinoma C679

II Lung cancer, breast cancer C780 C509

<u>Code to</u> malignant bladder carcinoma (C679) because lung cancer and breast cancer are reported in Part II.

Codes for Record

I (a) Lung cancer C349
II Stomach cancer C169

<u>Code to</u> malignant lung cancer (C349), since lung cancer is reported in Part I and stomach is reported in Part II.

6. Metastatic from

Malignant neoplasm described as "metastatic from" a specified site should be interpreted as primary of that site.

Codes for Record

I (a) Metastatic teratoma from C80

(b) ovary C56

Code to malignant neoplasm of ovary (C56).

7. Metastatic to

Malignant neoplasm described as "metastatic to" a specified site should be interpreted as primary of the site or morphological type that produced the metastasis (metastatic to) and all other sites should be coded as secondary unless stated as primary, whether in Part I or Part II.

Malignant neoplasm described as metastatic of a specified site to a specified site should be interpreted as primary of the site specified as "of a site."

Code for Record

I (a) Metastatic carcinoma to the rectum C785

<u>Code to</u> secondary malignant neoplasm of rectum (C785). The word "to" indicates that rectum is secondary.

Codes for Record

I (a) Metastatic osteosarcoma to brain C419 C793

<u>Code to</u> malignant neoplasm of bone (C419) since this is the code for unspecified site of osteosarcoma.

Codes for Record

I (a) Metastatic cancer of liver to brain C229 C793 II Esophageal cancer C788

<u>Code to</u> primary cancer of liver (C229). The word "to" indicates that the liver is primary.

8. A single malignant neoplasm described as "metastatic (of)"

The terms "metastatic" and "metastatic of" should be interpreted as follows:

a. If one site is mentioned and this is qualified as metastatic, code to malignant primary of that particular site if the morphological type is C80 and the site is not a common metastatic site excluding the lung.

Code for Record C539

I (a) Cervix cancer, metastatic

<u>Code to</u> malignant neoplasm of cervix (C539).

Code for Record

I (a) Metastatic cancer of lung

C349

<u>Code to</u> primary malignant neoplasm of lung since no other site is mentioned.

b. If one site is qualified metastatic and there are other sites specified as "secondary", "metastases", "metastasis", "spread", or a statement of "metastasis NOS" or "metastases NOS", code the site qualified metastatic as primary and all other sites, secondary whether in Part I or Part II. If, however, lung is mentioned in one part and the metastatic neoplasm in the other part, code lung primary.

Record

I (a) Metastatic breast cancer with brain metastases C509 C793
II Lung cancer C349

<u>Code to</u> malignant breast cancer (C509). Code I(a) as primary malignant neoplasm of breast since there is a statement of metastases on the record. Part II is coded as primary lung cancer but is not considered since it is reported in a different part.

c. If no site is reported but the morphological type is qualified as metastatic, code as for primary site unspecified of the particular morphological type involved.

Code for Record

I (a) Metastatic oat cell carcinoma

C349

<u>Code to</u> malignant neoplasm of lung (C349) since oat cell carcinoma of unspecified site is assigned to the lung in the Alphabetical Index.

d. If a single morphological type and a site, other than a common metastatic site (see list of common sites of metastases), are mentioned as metastatic, code to the specific category for the morphological type and site involved.

Code for Record

I (a) Metastatic melanoma of arm

C436

<u>Code to</u> malignant melanoma of arm (C436), since in this case the ill-defined site of arm is a specific site for melanoma, not a common site of metastases classifiable to C76.

e. If a single morphological type is qualified as metastatic and the site mentioned is one of the common sites of metastases **except lung**, code the unspecified site for the morphological type, unless the unspecified site is classified to C80 (malignant neoplasm without specification of site), in which case, code to secondary malignant neoplasm of the site mentioned.

Codes for Record

I (a) Metastatic osteosarcoma of brain

C419, C793

<u>Code to</u> malignant neoplasm of bone, unspecified (C419), since brain is on the list of common sites of metastases.

Code for Record

I (a) Metastatic cancer of peritoneum

C786

<u>Code to</u> secondary cancer of peritoneum (C786), since peritoneum is on the list of common sites of metastases and the morphological type of neoplasm is classified to C80.

Codes for Record C499 C771

I (a) Metastatic rhabdomyosarcoma

(b) of hilar lymph nodes

Code to unspecified site for rhabdomyosarcoma (C499).

Code for Record

I (a) Metastatic sarcoma of lung

C349

<u>Code to</u> malignant neoplasm of lung (C349), since lung is not considered a common site for this instruction.

EXCEPTION: Metastatic mesothelioma or metastatic Kaposi sarcoma.

1. If site IS indexed under "Mesothelioma" or "Kaposi's sarcoma," assign that code.

Code for Record

I (a) Metastatic mesothelioma of liver

C457

Code to mesothelioma, liver (C457).

Code for Record

I (a) Metastatic mesothelioma of mesentery

C451

Code to mesothelioma of mesentery (C451).

2. If site is NOT indexed under "Mesothelioma" or "Kaposi's sarcoma" and the site reported is NOT a common site of metastasis, code to specified site NEC.

Code for Record

I (a) Metastatic mesothelioma of kidney

C457

<u>Code to</u> mesothelioma specified site NEC. Kidney is not a common site of metastases.

3. If site is NOT indexed under "Mesothelioma" or "Kaposi's sarcoma" and site reported IS a common site of metastasis, code to unspecified site NEC.

Codes for Record

I (a) Metastatic mesothelioma of

C459 C779

(b) lymph nodes

<u>Code to</u> mesothelioma (C459). Lymph nodes is on the list of common sites and is not indexed under mesothelioma.

Codes for Record

I (a) Metastatic Kaposi's sarcoma of brain C469, C793

<u>Code to</u> Kaposi's sarcoma (C469). Brain is on the list of common sites and is not indexed under Kaposi's sarcoma.

Code for Record

I (a) Kaposi's sarcoma of brain

C467

<u>Code to</u> specified site of Kaposi sarcoma (C467) since not qualified as metastatic.

- f. If there is a mixture of several sites qualified as metastatic and several other sites are mentioned, refer to the rules for multiple sites (see Sections D and E).
- 9. More than one malignant neoplasm qualified as metastatic
 - a. If two or more sites with the same morphology, not on the list of common sites of metastases, are reported and all are qualified as "metastatic," code as primary site unspecified of the anatomical system and/or of the morphological type involved.

		Codes for Record
Ι	(a) Metastatic carcinoma of prostate	C798
	(b) Metastatic carcinoma of skin	C792

<u>Code to</u> malignant neoplasm without specification of site (C80), since two or more sites of the same morphology, not on the list of common sites of metastases, are reported and all are qualified as metastatic.

		Codes for Record
Ι	(a) Metastatic stomach carcinoma	C169
	(b) Metastatic pancreas carcinoma	C259

<u>Code to</u> ill-defined sites within the digestive system (C269) since both sites are in the same anatomical system.

b. If two or more morphological types are qualified as metastatic, code to malignant neoplasms of independent (primary) multiple sites (C97) (see Section D).

		Codes for Record
Ι	(a) Bowel obstruction	K566
	(b) Metastatic adenocarcinoma of bowel	C260

(c) Metastatic sarcoma of uterus

C55

<u>Code to</u> malignant neoplasms of independent (primary) multiple sites (C97).

c. If a morphology implying site and an independent anatomical site are both qualified as metastatic, code to malignant neoplasm without specification of site (C80).

Codes for Record

I (a) Metastatic colonic and renal cell carcinoma C785 C790

Code to malignant neoplasm without specification of site (C80).

d. If more than one site with the same morphology is mentioned and all but one are qualified as metastatic or appear on the list of common sites of metastases, code to the site that is not qualified as metastatic, irrespective of the order of entry or whether it is in Part I or Part II. If all sites are qualified as metastatic or on the list of common sites of metastases, including lung, code to malignant neoplasm without specification of site (C80).

		Codes for Record
Ι	(a) Metastatic carcinoma of stomach	C788
	(b) Carcinoma of gallbladder	C23
	(c) Metastatic carcinoma of colon	C785

<u>Code to</u> malignant neoplasm of gallbladder (C23).

		Codes for Record
Ι	(a) Metastatic carcinoma of stomach	C788
	(b) Metastatic carcinoma of lung	C780
II	Carcinoma of colon	C189

<u>Code to</u> malignant neoplasm of colon (C189), since this is the only diagnosis not qualified as metastatic, even though it is in Part II.

		Codes for Record
Ι	(a) Metastatic carcinoma of ovary	C796
	(b) Carcinoma of lung	C780
	(c) Metastatic cervical carcinoma	C798

Code to malignant neoplasm without specification of site (C80).

		Codes for Record
Ι	(a) Metastatic carcinoma of stomach	C788
	(b) Metastatic carcinoma of breast	C798
	(c) Metastatic carcinoma of lung	C780

<u>Code to</u> malignant neoplasm without specification of site (C80), since breast and stomach do not belong to the same anatomical system and lung is on the list of common sites of metastases.

H. Primary site unknown

If the statement, "primary site unknown," or its equivalent, appears anywhere on a certificate, code to the category for unspecified site for the morphological type involved (e.g. adenocarcinoma C80, fibrosarcoma C499, osteosarcoma C419), regardless of the site(s) mentioned elsewhere on the certificate. Consider the following terms as equivalent to "primary site unknown":

- ? Origin (Questionable origin)
- ? Primary (Questionable primary)
- ? Site (Questionable site)
- ? Source (Questionable source)

Undetermined origin

Undetermined primary

Undetermined site

Undetermined source

Unknown origin

Unknown primary

Unknown site

Unknown source

Codes for Record

C80 C787

- I (a) Secondary carcinoma of liver
 - (b) Primary site unknown

(c)

Code to carcinoma without specification of site (C80).

Codes for Record

I (a) Generalized metastases C80

(b) Melanoma of back C439 C798

(c) Primary site unknown

Code to malignant melanoma of unspecified site (C439).

NOTE:

When "primary site unknown" or its equivalent appears on the certificate and a doubtful expression such as presumed or probably is reported qualifying a specific site(s), interpret the primary to be the site(s) following the doubtful qualifying expression and code as primary.

Code to primary lung cancer (C349).

I. Sites with prefixes or imprecise definitions

Neoplasms of sites prefixed by "peri," "para," "pre," "supra," "infra," etc. or described as in the "area" or "region" of a site, unless these terms are specifically indexed, should be coded as follows: for morphological types classifiable to one of the categories C40, C41 (bone and articular cartilage), C43 (malignant melanoma of skin), C44 (other malignant neoplasms of skin), C45 (mesothelioma), C47 (peripheral nerves and autonomic nervous system), and C49 (connective and soft tissue), C70 (meninges), C71 (brain), and C72 (other parts of central nervous system), code to the appropriate subdivision of that category; otherwise code to the appropriate subdivision of C76 (other and ill-defined sites).

Code for Record

I (a) Fibrosarcoma in the region of the leg

C492

<u>Code to</u> malignant neoplasm of connective and soft tissue of lower limb (C492).

Code for Record

I (a) Carcinoma in the lung area

C761

<u>Code to</u> malignant neoplasm of other and ill-defined sites within the thorax.

J. Doubtful diagnosis

Malignant neoplasms described as one site "or" another, or if "or" is implied, should be coded to the category that embraces both sites. If no appropriate category exists, code to the unspecified site of the morphological type involved. This rule applies to all sites whether they are on the list of common sites of metastases or not.

I (a) Carcinoma of ascending or descending colon

Code to malignant neoplasm of colon, unspecified (C189).

I (a) Osteosarcoma of lumbar vertebrae or sacrum

Code to malignant neoplasm of bone, unspecified (C419).

K. Malignant neoplasms of unspecified site with other reported conditions

When the site of a primary malignant neoplasm is not specified, no assumption of the site should be made from the location of other reported conditions such as perforation, obstruction, or hemorrhage.

These conditions may arise in sites unrelated to the neoplasm, e.g. intestinal obstruction may be caused by the spread of an ovarian malignancy.

I (a) Obstruction of intestine K566
(b) Carcinoma Codes for Record K566
(cso) C80

Code to malignant neoplasm without specification of site (C80).

L. Mass or lesion with malignant neoplasms

When mass or lesion is reported with malignant neoplasms, code the mass or lesion as indexed.

I (a) Lung mass R91
(b) Carcinomatosis C80

Code to carcinomatosis (C80).

E10-E14 Diabetes mellitus

with mention of:

E87.2 R02 R40.2 R79.8	(Acidosis), code E10-E14 with fourth character .1 (Gangrene, not elsewhere classified), code E10-E14 with fourth character .5 (Coma, unspecified), code E10-E14 with fourth character .0 (Other specified abnormal findings of blood chemistry), if acetonemia, azotemia, and related conditions, code E10-E14 with fourth character .1
when reported	as the originating antecedent cause of:
E15	(Nondiabetic hypoglycaemic coma), if unspecified hypoglycemic coma, code to E1x.0
E88.8	(Other specified metabolic disorders), code E10-E14 with fourth character .1
G58	(Other mononeuropathies), code E10-E14 with fourth character .4
G62.9	(Polyneuropathy, unspecified), code E10-E14 with fourth character .4
G64	(Other disorders of peripheral nervous system), code E10-E14 with fourth character .4
G70.9	(Myoneural disorder, unspecified), code E10-E14 with fourth character .4
G71.8	(Other primary disorders of muscles), code E10-E14 with fourth character .4
G90.9	(Disorder of autonomic nervous system, unspecified), code E10-E14 with fourth character .4
G98	(Other disorders of the nervous system, not elsewhere classified), except Charcot arthropathy, non-syphilitic, code to E1x.4
G98	(Other disorders of the nervous system, not elsewhere classified), if Charcot arthropathy, non-syphilitic, code to E1x.6
H20.9	(Iridocyclitis, unspecified), code E10-E14 with fourth character .3
H26.9	(Cataract, unspecified), code E10-E14 with fourth character .3
H30.9	(Chorioretinal inflammation, unspecified), code E10-E14 with fourth character .3
H34	(Retinal vascular occlusions), code E10-E14 with fourth character .3

H35.0	(Background retinopathy and retinal vascular changes), code E10-E14 with fourth character .3
H35.2	(Other proliferative retinopathy), code E10-E14 with fourth character .3
H35.6	(Retinal haemorrhage), code E10-E14 with fourth character .3
H35.9	(Retinal disorder, unspecified), code E10-E14 with fourth character .3
H49.9	(Paralytic strabismus, unspecified), code E10-E14 with fourth character .3
H54	(Visual impairment including blindness (binocular or monocular)), code E10-E14 with fourth character .3
I70.2	(Atherosclerosis of arteries of extremities), code E10-E14 with fourth character .5
I73.9	(Peripheral vascular disease, unspecified), code E10-E14 with fourth character .5
199	(Other and unspecified disorders of circulatory system), if angiopathy, code E10-E14 with fourth character .5
K31.8	(Other specified diseases of stomach and duodenum), if gastroparesis, code to E1x.4
L30.9	(Dermatitis, unspecified), code E10-E14 with fourth character .6
L92.1	(Necrobiosis lipoidica, not elsewhere classified), code E10-E14 with fourth character .6
L97	(Ulcer of lower limb, not elsewhere classified), code to E1x.5
L98.4	(Chronic ulcer of skin, not elsewhere classified), code to E1x.5
M13.9	(Arthritis, unspecified), code E10-E14 with fourth character .6
M79.2	(Neuralgia and neuritis, unspecified), code E10-E14 with fourth character .6
M89.9	(Disorder of bone, unspecified), code E10-E14 with fourth character .6
N03- N05	(Nephrotic syndrome), code E10-E14 with fourth character .2
N18	(Chronic kidney disease), code E10-E14 with fourth character.2
N19	(Unspecified kidney failure), code E10-E14 with fourth character .2
N26	(Unspecified contracted kidney), code E10-E14 with fourth character .2
N28.9	(Disorder of kidney and ureter, unspecified), code E10-E14 with fourth character .2
N39.0	(Urinary tract infection, site not specified), code E10-E14 with fourth character .6
N39.1	(Persistent proteinuria, unspecified), code E10-E14 with fourth character .2

E40-E46, E63.9, E64.0, E64.9

when reported as the originating antecedent cause of:

E10.0-E10.9	(Insulin-dependent diabetes mellitus), code to E12
E11.0-E11.9	(Non-insulin dependent diabetes mellitus), code to E12
E14.0-E14.9	(Unspecified diabetes mellitus), code to E12

E86 Volume depletion

with mention of:

A00-A09 (Intestinal infectious diseases), code **A00-A09**

E89.- Postprocedural endocrine and metabolic disorders, not elsewhere classified

Not to be used for underlying cause mortality coding.

F03-F09 Organic, including symptomatic, mental disorders

Not to be used if the underlying physical condition is known.

F10-F19 Mental and behavioral disorders due to psychoactive substance use

with mention of:

X40-X49	(Accidental poisoning by and exposure to noxious substances), code X40-X49
X60-X69	(Intentional self-poisoning by and exposure to noxious substances), code X60-X69
X85-X90	(Assault by noxious substances), code X85-X90
Y10-Y19	(Poisoning by and exposure to drugs, chemicals and noxious substances), code Y10-Y19

Fourth character .0 (Acute intoxication), code X40-X49, X60-X69, X85-X90 or Y10-Y19

Fourth character .5 (Psychotic disorder) with mention of Dependence syndrome (.2), code **F10-F19** with fourth character .2

F10.- Mental and behavioral disorders due to use of alcohol

with mention of:

- E24.4 (Alcohol-induced Cushing syndrome), code E24.4
- G31.2 (Degeneration of the nervous system due to alcohol), code G31.2
- G62.1 (Alcoholic polyneuropathy), code **G62.1**
- G72.1 (Alcoholic myopathy), code **G72.1**
- I42.6 (Alcoholic cardiomyopathy), code **I42.6**
- K29.2 (Alcoholic gastritis), code **K29.2**
- K70.- (Alcoholic liver disease), code **K70.-**
- K72.- (Hepatic failure, not elsewhere classified), code **K70.4**
- K73.- (Chronic hepatitis, not elsewhere classified), code **K70.1**
- K74.0 (Hepatic fibrosis), code **K70.2**
- K74.1- (Hepatic sclerosis), code K70.2
- K74.2- (Hepatic fibrosis with hepatic sclerosis), code **K70.2**
- K74.6. (Other and unspecified cirrhosis of liver), code **K70.3**
- K75.9- (Inflammatory liver disease, unspecified), code K70.1
- K76.0- (Fatty (change) of liver, not elsewhere classified), code **K70.0**
- K76.9- (Liver disease, unspecified), code **K70.9**
- K85.2 (Alcohol-induced acute pancreatitis), code **K85.2**
- K86.0 (Alcohol-induced chronic pancreatitis), code **K86.0**
- O35.4 (Maternal care for (suspected) damage to fetus from alcohol), code **O35.4**

F10.2 Dependence syndrome due to use of alcohol

with mention of:

F10.4, F10.6, F10.7 (Withdrawal state with delirium), (Amnesic syndrome), (Residual and late-onset psychotic disorder), code **F10.4**, **F10.6**, **F10.7**

F17.- Mental and behavioral disorders due to use of tobacco

Not to be used if the resultant physical condition is known.

F11.9, F12.9 Mental and behavioral disorders due to use of drugs

F13.9, F14.9

F15.9, F16.9

F18.9, F19.9

INCLUDES: "drug use NOS" and "named drug use" of named drugs indexed under Addiction\Dependence , Volume 3

EXCLUDES: "drug use NOS" and "named drug use" when reported as causing a complication. If there is a resulting complication, consider as drug therapy and apply instructions under Y40-Y59, Drugs, medicaments and biological substances causing adverse effects in therapeutic use.

		Codes for Record
I	(a) Heroin use	F119
II	(b) Acute intravenous drug use	F199
<u>Co</u>	<u>de to</u> heroin use (F119).	
I	(a) Melanoma of back (b)	Codes for Record C435
II	Use of hypnotics	F139
Code to melanoma of back (C435).		
I II	(a) Intravenous drug use (b) (morphine)	Code for Record F119

Accident

Code to intravenous morphine use (F119).

F70-F79 Mental retardation

Not to be used if the underlying physical condition is known.

G25.5 Other chorea

with mention of:

I00-I02 (Acute rheumatic fever), code I02.-

I05-I09 (Chronic rheumatic heart disease), code I02.-

G40-G41 Epilepsy

INCLUDES: accidents resulting from epilepsy

EXCLUDES: epilepsy stated as traumatic (code to the appropriate category in Chapter XX; if the nature and cause of the injury are not known, code Y86)

G81.- Hemiplegia

G82.- Paraplegia and tetraplegia

G83.- Other paralytic syndromes

Not to be used if the cause of the paralysis is known.

G97.- Postprocedural disorders of nervous system, not elsewhere classified

Not to be used for underlying cause mortality coding.

H54.- Blindness and low vision

Not to be used if the antecedent condition is known.

H59.- Postprocedural disorders of eye and adnexa, not elsewhere classified

Not to be used for underlying cause mortality coding.

H90.- Conductive and sensorineural hearing loss

H91.- Other hearing loss

Not to be used if the antecedent condition is known.

H95.- Postprocedural disorders of ear and mastoid process, not elsewhere classified

Not to be used for underlying cause mortality coding.

I00-I09 Acute and chronic rheumatic heart diseases

A. Multiple heart conditions with one heart condition specified as rheumatic:

If rheumatic fever or any disease of the heart is stated to be of rheumatic origin or is specified to be rheumatic, such qualifications will apply to each specific heart condition reported (classified to I300-I319, I339, I340-I38, I400-I409, I429, I514-I519), even though it is not so qualified, unless another origin such as arteriosclerosis is mentioned.

	Codes for Record
(a) Acute bacterial endocarditis	I330
(b) Mitral insufficiency	I051
(c) Rheumatic endocarditis	I091
	(b) Mitral insufficiency

<u>Code to</u> rheumatic mitral insufficiency (I051). Rheumatic endocarditis, selected by the General Principle, links (LMP) with rheumatic mitral insufficiency. The mitral insufficiency is coded as rheumatic since it is reported with a heart disease specified as rheumatic.

B. When a condition listed in category I50.- is indicated to be "due to" rheumatic fever and there is no mention of another heart disease that is classifiable as rheumatic, consider the condition in I50.- to be described as rheumatic.

<u>Codes for Record</u>

I (a) Heart failure I099 (b) Rheumatic fever I00

<u>Code to</u> rheumatic heart disease (I099). Consider the heart failure to be rheumatic since it is due to rheumatic fever and there is no other heart disease on the record classifiable as rheumatic.

		Codes for Record
Ι	(a) Acute congestive failure	I500
	(b) Hypertensive myocarditis	I119
	(c) Rheumatic endocarditis	I091

<u>Code to</u> hypertensive heart disease with congestive heart failure (I110). Even though rheumatic is stated on the record, it cannot be applied to the heart diseases reported.

C. When diseases of the mitral, aortic, and tricuspid valves, not qualified as rheumatic, are jointly reported, whether on the same line or on separate lines, code the disease of all valves as rheumatic unless there is indication to the contrary.

		Codes for Record
Ι	(a) Mitral endocarditis \bar{c}	1059 1051 1050
	(b) insufficiency and stenosis	
	(c) Aortic endocarditis	I069

<u>Code to</u> disorders of both mitral and aortic valves (I080). Conditions of both valves are considered as rheumatic since the diseases of the mitral and aortic valves are jointly reported.

		Codes for Record
Ι	(a) Aortic and tricuspid regurgitation	I061 I071
	(b) Aortic stenosis	1060

<u>Code to</u> disorders of both aortic and tricuspid valves (I082). Conditions of both valves are considered as rheumatic since the diseases of the aortic and the tricuspid valves are jointly reported.

D. When mitral insufficiency, incompetence, or regurgitation are jointly reported with mitral stenosis NOS (or synonym), code all these conditions as rheumatic unless there are indications to the contrary.

		Codes for Record
Ι	(a) Mitral stenosis	1050

(b) Mitral insufficiency

I051

<u>Code to</u> mitral stenosis with insufficiency (I052). Mitral insufficiency is considered as rheumatic since it is reported jointly with mitral stenosis.

I01.- Rheumatic fever with heart involvement

This category INCLUDES active rheumatic heart disease. If there is no statement that the rheumatic process was active at the time of death, assume activity (I010-I019) for each rheumatic heart disease (I050-I099) on the certificate in any one of the following situations:

A. Rheumatic fever or any rheumatic heart disease is stated to be active or recurrent.

		Codes for Record
Ι	(a) Mitral stenosis	I011
	(b) Active rheumatic myocarditis	I012

<u>Code to</u> other acute rheumatic heart disease (I018). Active rheumatic mitral stenosis is classified to I011 when it is reported with an active rheumatic heart disease. Therefore, the underlying cause is I018 since this category includes multiple types of heart involvement.

B. The duration of rheumatic fever is less than 1 year.

			Codes for Record
Ι	(a) Congestive heart failure		I018
	(b) Rheumatic fever	2 months	100

<u>Code to</u> other acute rheumatic heart disease (I018) since the rheumatic fever is less than 1 year duration.

C. One or more of the heart diseases is stated to be acute or subacute (this does not apply to "rheumatic fever" stated to be acute or subacute).

		Codes for Record
Ι	(a) Acute myocardial dilatation	I018
	(b) Rheumatic fever	I00

<u>Code to</u> other acute rheumatic heart disease (I018) since the myocardial dilatation is stated as acute.

		Codes for Record
Ι	(a) Acute myocardial insufficiency	I012
	(b) Rheumatic fever	100

<u>Code to</u> acute rheumatic myocarditis (I012) since the myocardial insufficiency is stated to be acute.

D. The term "pericarditis" is mentioned.

		Codes for Record
Ι	(a) Acute pericarditis	I010
	(b) Rheumatic mitral stenosis	I011

<u>Code to</u> other acute rheumatic heart disease (I018) which includes multiple heart involvement since pericarditis is mentioned.

E. The term(s) "carditis," "endocarditis (any valve)," "heart disease," "myocarditis," or "pancarditis," with a stated duration of less than 1 year is mentioned.

			Codes for Record
Ι	(a) Congestive heart failure		I500
	(b) Endocarditis	6 mos	I011
	(c) Rheumatic fever	10 yrs	I00

<u>Code to</u> acute rheumatic endocarditis (I011) since the endocarditis is of less than 1 year duration.

F. The term(s) in instruction E without a duration is mentioned and the age of the decedent is less than 15 years.

Age 5 years	Codes for Record
I (a) Mitral and aortic endocarditis	I011
(b) Rheumatic fever	100

<u>Code to</u> acute rheumatic endocarditis (I011) since the age of the decedent is less than 15 years.

I34.0-I38 Valvular diseases not indicated to be rheumatic

A. In the Classification, certain valvular diseases, i.e., disease of mitral valve (except insufficiency, incompetence, and regurgitation without stenosis) and disease of tricuspid valve are included in the rheumatic categories even though not indicated to be rheumatic. This classification is based on the assumption that the vast majority of such diseases are rheumatic in origin.

Do not use these diseases to qualify other heart diseases as rheumatic. Code these diseases as nonrheumatic if reported due to one of the nonrheumatic causes on the following list:

When valvular heart disease (I050-I079, I089 and I090) <u>not</u> stated to be rheumatic is reported due to:

A1690	C73-C759	E804-E806	J030
A188	C790-C791	E840-E859	J040-J042
A329	C797-C798	E880-E889	J069
A38	C889	F110-F169	M100-M109
A399	D300-D301	F180-F199	M300-M359
A500-A549	D309	I10-I139	N000-N289
B200-B24	D34-D359	I250-I259	N340-N399
B376	D440-D45	I330-I38	Q200-Q289
B379	E02-E0390	I420-I4290	Q870-Q999
B560-B575	E050-E349	I511	R75
B908	E65-E678	I514-I5150	T983
B909	E760-E769	I700-I710	Y400-Y599
B948	E790-E799	J00	Y883
C64-C65	E802	J020	

Code nonrheumatic valvular disease (I340-I38) with appropriate fourth character.

		Codes for Record
Ι	(a) Mitral insufficiency	I340
	(b) Goodpasture syndrome & RHD	M310 I099

<u>Code to</u> Goodpasture syndrome (M310). Mitral insufficiency is considered as nonrheumatic since it is reported due to Goodpasture syndrome (M310) by Rule 1.

B. Consider diseases of the aortic, mitral, and tricuspid valves to be nonrheumatic if they are reported on the same line due to a nonrheumatic cause in the previous list. Similarly, consider diseases of these three valves to be nonrheumatic if any of them are reported due to the other and that one, in turn, is reported due to a nonrheumatic cause in the previous list.

		Codes for Record
Ι	(a) Mitral stenosis and aortic stenosis	I342 I350
	(b) Hypertension	I10

<u>Code to</u> mitral stenosis (I342). Conditions of both valves are considered as nonrheumatic since they are reported due to hypertension (I10).

	Codes for Record
(a) Mitral disease	I349
(b) Aortic stenosis	I350
(c) Arteriosclerosis	I709
	(b) Aortic stenosis

<u>Code to</u> aortic (valve) stenosis (I350). Consider mitral disease as nonrheumatic since it is reported due to aortic stenosis which is, in turn, reported due to arteriosclerosis (I709).

		<u>Codes for Record</u>
Ι	(a) Congestive heart failure	I500
	(b) Mitral stenosis	I342
	(c) Congenital cardiomyopathy	I424

<u>Code to</u> congenital cardiomyopathy (I424). Mitral stenosis is considered as nonrheumatic since it is reported due to congenital cardiomyopathy (I424).

I05.8 Other mitral valve diseases

IO5.9 Mitral valve disease, unspecified

when of unspecified cause *with mention of:* I34.- (Nonrheumatic mitral valve disorders), code **I34.-**

108.- Multiple valve diseases

Not to be used for multiple valvular diseases of specified, but nonrheumatic origin. When multiple valvular diseases of nonrheumatic origin are reported on the same death certificate, the underlying cause should be selected by applying the General Principle or Rules 1, 2 or 3 in the usual way.

IO9.1 Rheumatic diseases of endocardium, valve unspecified

I09.9 Rheumatic heart disease, unspecified

with mention of: 105-108 (Chronic rheumatic heart disease), code **105-108**

I10 Essential (primary) hypertension

with mention of:

- I11.- (Hypertensive heart disease), code **I11.-**
- I12.- (Hypertensive renal disease), code **I12.-**
- I13.- (Hypertensive heart and renal disease), code **I13.-**
- I20-I25 (Ischemic heart diseases), code **I20-I25**

(Cerebrovascular diseases), code I60-I69
(Acute nephritic syndrome), code NOO
(Rapidly progressive nephritic syndrome), code N01
(Chronic nephritic syndrome), code N03
(Nephrotic syndrome), code N04
(Unspecified nephritic syndrome), code N05
(Chronic kidney disease), code I12
(Unspecified renal failure), code I12
(Unspecified contracted kidney), code I12
as the originating antecedent cause of:
(Background retinopathy and other vascular changes), code H35.0
(Conditions classifiable to I05-I09 but not specified as rheumatic), code
(Nonrheumatic valve disorders), code I34-I38
(Heart failure), code I11.0
(Complications and ill-defined descriptions of heart disease),
code I11

I11.- Hypertensive heart disease

with mention of:

I12.- (Hypertensive renal disease), code **I13.-**I13.- (Hypertensive heart and renal disease), code **I13.-**I20-I25 (Ischemic heart diseases), code **I20-I25**N18.- (Chronic kidney disease), code **I13.-**N19 (Unspecified renal failure), code **I13.-**N26 (Unspecified contracted kidney), code **I13.-**

I12.- Hypertensive renal disease

with mention of:

I11.- (Hypertensive heart disease), code **I13.-**

I13.- (Hypertensive heart and renal disease), code **I13.-**

I20-I25 (Ischemic heart diseases), code **I20-I25**

when reported as the originating antecedent cause of:

I50.- (Heart failure), code **I13.0**

I51.4- (Complications and ill-definedI51.9 descriptions of heart disease), code

I13.-

I13.- Hypertensive heart and renal disease

with mention of:

I20-I25 (Ischemic heart disease), code **I20-I25**

I15.1 Hypertension secondary to other renal disorders

Not to be used for underlying cause mortality coding. Code to reported renal disorder.

I15.2 Hypertension secondary to endocrine disorders

Not to be used for underlying cause mortality coding. Code to reported endocrine disorder.

I15.8 Other secondary hypertension

Not to be used for underlying cause mortality coding. Code to reported underlying cause. If the cause is not stated, code to Other ill-defined and unspecified causes of mortality (R99).

I20.- Angina pectoris

124.- Other acute ischemic heart diseases

I25.- Chronic ischemic heart disease

with mention of:

I21.- (Acute myocardial infarction), code **I21.-**

I22.- (Subsequent myocardial infarction), code **I22.-**

I21.- Acute myocardial infarction

with mention of:

I22.- (Subsequent myocardial infarction), code **I22.-**

I23.- Certain current complications following acute myocardial infarction

Not to be used for underlying cause mortality coding. Use code **I21.-** or **I22.-** as appropriate.

I24.0 Coronary thrombosis not resulting in myocardial infarction

Not to be used for underlying cause mortality coding. For mortality, the occurrence of myocardial infarction is assumed and assignment made to **I21.-** or **I22.-** as appropriate.

I25.2 Old myocardial infarction

Not to be used for underlying cause mortality coding. If the cause is not stated, code to Other forms of chronic ischemic heart disease (I25.8).

I27.9 Pulmonary heart disease, unspecified

with mention of:

M41.- (Scoliosis), code **I27.1**

- I44.- Atrioventricular and left bundle-branch block
- **I45.-** Other conduction disorders
- **I46.-** Cardiac arrest
- **I47.-** Paroxysmal tachycardia
- I48 Atrial fibrillation and flutter
- **I49.-** Other cardiac arrhythmias
- I50.- Heart failure

I51.4-I51.9 Complications and ill-defined descriptions of heart disease

with mention of:

B57.- (Chagas disease), code **B57**.-

I20-I25 (Ischemic heart diseases), code **I20-I25**

I50.- Heart failure

I51.9 Heart disease, unspecified

with mention of:

M41.- (Scoliosis), code **I27.1**

150.9 Heart failure, unspecified

I51.9 Heart disease, unspecified

with mention of:

J81 (Pulmonary edema), code **I50.1**

I60-I69 Cerebrovascular diseases

when reported as the originating antecedent cause of conditions in: F01-F03, code **F01**

165.- Occlusion and stenosis of precerebral arteries, not resulting in cerebral infarction

I66.- Occlusion and stenosis of cerebral arteries, not resulting in cerebral infarction

Not to be used for underlying cause mortality coding. For mortality, the occurrence of cerebral infarction is assumed and assignment made to **I63.-**.

I67.2 Cerebral atherosclerosis

with mention of:

I60-I64 (Cerebral hemorrhage, cerebral infarction, or stroke, occlusion and stenosis of precerebral and cerebral arteries), code **I60-I64**

when reported as the originating antecedent cause of conditions in:

F03 (Unspecified dementia), code **F01.**-G20 (Parkinson disease), code **G21.4**.

G21.9 (Secondary parkinsonism, unspecified), code **G21.4**

170.- Atherosclerosis

N26

with mention of:			
I10-I13	(Hypertensive disease), code I10-I13		
I20-I25	(Ischemic heart diseases), code I20-I25		
I50	(Heart failure), code I50		
I51.4	(Myocarditis, unspecified), code I51.4		
I51.5	(Myocardial degeneration), code I51.5		
I51.6	(Cardiovascular disease, unspecified), code I51.6		
I51.8	(Other ill-defined heart diseases), code I51.8		
I60-I69	(Cerebrovascular diseases), code I60-I69		
when reported	as the originating antecedent cause of:		
105-109	(Conditions classifiable to I05-I09 but not specified as rheumatic), code		
I34-I38			
I34-I38	(Nonrheumatic valve disorders), code I34-I38		
I51.9	(Heart disease, unspecified), code I25.1		
I71-I78	(Other diseases of arteries, arterioles and capillaries), code I71-I78		
K55	(Vascular disorders of intestine), code K55		
N03	(Chronic nephritis), code I12		

I70.9 Generalized and unspecified atherosclerosis

(Unspecified contracted kidney), code I12.-

with mention of:
R02 (Gangrene, not elsewhere classified), code **I70.2**when reported as the originating antecedent cause of:
F01.- (Vascular dementia), code **F01.-**F03 (Unspecified dementia), code **F01.-**G20 (Parkinson disease), code **G21.4**G21.9 (Secondary parkinsonism, unspecified), code **G21.4**

197.- Postprocedural disorders of circulatory system, not elsewhere classified

Not to be used for underlying cause mortality coding.

J00 Acute nasopharyngitis [common cold]

J06.- Acute upper respiratory infections of multiple and unspecified sites

when reported as the originating antecedent cause of:

G03.8 G06.0 H65-H66 H70 J09-J18 J20-J21 J40-J42 J44 N00	(Meningitis), code G03.8 (Intracranial abscess and granuloma), code G06.0 (Otitis media), code H65-H66 (Mastoiditis and related conditions), code H70 (Influenza and pneumonia), code J09-J18 (Bronchitis and bronchiolitis), code J20-J21 (Unspecified and chronic bronchitis), code J40-J42 (Other chronic obstructive pulmonary disease), code J44 (Acute nephritic syndrome), code N00 Pneumonia, organism unspecified
J10.	r neumonia, organism unspecineu
with mention o	f:
R26.3	(Immobility), code to J18.2
H65-H66	(Otitis media), code H65-H66 J20 Acute bronchitis
with mention o	f:
J41	(Simple and mucopurulent chronic bronchitis), code J41. -
J42	(Unspecified chronic bronchitis), code J42
J44	(Other chronic obstructive pulmonary disease), code J44
J 4 0	Bronchitis, not specified as acute or chronic
J40 J41	Simple and mucopurulent chronic bronchitis
J42	Unspecified chronic bronchitis
with mention o	
J43	(Emphysema), code J44
J44	(Other chronic obstructive pulmonary disease), code J44
when reported	as the originating antecedent cause of:
J45	(Asthma), code J44 (but see also note at J45, J46)

J43.- Emphysema

with mention of:

J40 (Bronchitis, not specified as acute or chronic), code **J44.-** J41.- (Simple and mucopurulent chronic bronchitis), code **J44.-**

J42 (Unspecified chronic bronchitis), code **J44.-**

J44.8-J44.9 Other and unspecified chronic obstructive pulmonary disease

with mention of:

J12-J18 (Pneumonia), code J44.0

J20-J22 (Other acute lower respiratory infections), code J44.0

J45.- Asthma

J46 Status asthmaticus

When asthma and bronchitis (acute) (chronic) or other chronic obstructive pulmonary disease are reported together on the medical certificate of cause of death, the underlying cause should be selected by applying the General Principle or Rules 1, 2, or 3 in the normal way. Neither term should be treated as an adjectival modifier of the other.

J60-J64 Pneumoconiosis

with mention of:

A15-A16 (Respiratory tuberculosis), code **J65**

J81 Pulmonary edema

with mention of:

I50.9 (Heart failure, unspecified), code **I50.1** I51.9 (Heart disease, unspecified), code **I50.1**

J95.- Postprocedural respiratory disorders, not elsewhere classified

Not to be used for underlying cause mortality coding.

K71 Toxic liver disease

with mention of:

T51.- (Toxic effect of alcohol), code **K70.-**

K72 Hepatic failure, not elsewhere classified

with mention of:

F10.- (Mental and behavioral disorders due to use of alcohol), code **K70.4**

T51.- (Toxic effect of alcohol), code **K70.4**

K73 Chronic hepatitis, not elsewhere classified

with mention of:

- F10.- (Mental and behavioral disorders due to use of alcohol), code **K70.1**
- T51.- (Toxic effect of alcohol), code **K70.1**

K74.0 Hepatic fibrosis

with mention of:

- F10.- (Mental and behavioral disorders due to use of alcohol), code **K70.2**
- T51.- (Toxic effect of alcohol), code **K70.2**

K74.1 Hepatic sclerosis

with mention of:

- F10.- (Mental and behavioral disorders due to use of alcohol), code **K70.2**
- T51.- (Toxic effect of alcohol), code **K70.2**

K74.2 Hepatic fibrosis with hepatic sclerosis

with mention of:

- F10.- (Mental and behavioral disorders due to use of alcohol), code **K70.**
- T51.- (Toxic effect of alcohol), code **K70.2**

K74.6 Other and unspecified cirrhosis of liver

with mention of:

- F10.- (Mental and behavioral disorders due to use of alcohol), code **K70.3**
- T51.- (Toxic effect of alcohol), code **K70.3**

K75.9 Inflammatory liver disease, unspecified

with mention of:

- F10.- (Mental and behavioral disorders due to use of alcohol), code **K70.1**
- T51.- (Toxic effect of alcohol), code **K70.1**

K76.0 Fatty (change) of liver, not elsewhere classified

with mention of:

- F10.- (Mental and behavioral disorders due to use of alcohol), code **K70.0**
- T51.- (Toxic effect of alcohol), code **K70.0**

K76.9 Liver disease, unspecified

with mention of:

- F10.- (Mental and behavioral disorders due to use of alcohol), code **K70.9**
- T51.- (Toxic effect of alcohol), code **K70.9**

K85.9 Acute pancreatitis, unspecified

with mention of:

F10.- (Mental and behavioral disorders due to use of alcohol), code **K85.2**

K91.- Postprocedural disorders of digestive system, not elsewhere classified

Not to be used for underlying cause mortality coding.

M41.- Scoliosis

with mention of:

- I27.9 (Pulmonary heart disease, unspecified), code **I27.1**
- I50.- (Heart failure), code **I27.1**
- I51.9 (Heart disease, unspecified), code **I27.1**

M96.- Postprocedural musculoskeletal disorders, not elsewhere classified

Not to be used for underlying cause mortality coding.

N00.- Acute nephritic syndrome

when reported as the originating antecedent cause of: N03.- (Chronic nephritic syndrome), code **N03.-**

N18.- Chronic kidney disease N19 Unspecified renal failure

N26 Unspecified contracted kidney

with mention of:

I10 (Essential (primary) hypertension), code **I12.**I11.- (Hypertensive heart disease), code **I13.**I12.- (Hypertensive renal disease), code **I12.**-

N46 Male infertility N97.- Female infertility

Not to be used if the causative condition is known.

N99.- Postprocedural disorders of genitourinary system, not elsewhere classified

Not to be used for underlying cause mortality coding.

O00-O99 Pregnancy, childbirth, and the puerperium

Conditions classifiable to categories O00-O99 are limited to deaths of females of childbearing age. Some of the maternal conditions are also the cause of death in newborn infants. Always refer to the age and sex of the decedent before assigning a condition to O00-O99.

Obstetric deaths are classified according to time elapsed between the obstetric event and the death of the woman:

O95 Obstetric death of unspecified cause

O960-O969 Death from any obstetric cause occurring more than 42 days but less than one year after delivery

O970-O979 Death from sequela of obstetric causes (death occurring one year or more after delivery)

The standard certificate of death contains a separate item regarding pregnancy. Any positive response to one of the following items should be taken into consideration when coding pregnancy related deaths.

Pregnant at time of death
Not pregnant, but pregnant within 42 days of death

Not pregnant, but pregnant 43 days to 1 year before death

If the third option for the previous list is marked and the decedent is greater than 54 years old, code as a pregnancy record only when there is a condition reported which indicates the person was pregnant either at the time of death or pregnant 43 days to 1 year before death.

Consider the pregnancy to have terminated 42 days or less prior to death unless a specified length of time is written in by the certifier. Take into consideration the length of time elapsed between pregnancy and death if reported as more than 42 days.

If an indirect maternal cause is selected as the originating antecedent cause, reselect any direct maternal cause on the line immediately above the indirect cause. If no direct cause is reported, the indirect cause will be accepted as the cause of death.

O08.- Complications following abortion and ectopic and molar pregnancy

Not to be used for underlying cause mortality coding. Use categories O00-O07.

O30.- Multiple gestation

Not to be used for underlying cause mortality coding if a more specific complication is reported.

O32.- Maternal care for known or suspected malpresentation of fetus

with mention of :

O33.- (Maternal care for known or suspected disproportion), code O33.-

O33.9 Fetopelvic disproportion

with mention of:

O33.0-O33.3 (Disproportion due to abnormality of maternal pelvis), code O33.0-O33.3

O64.- Obstructed labor due to malposition and malpresentation of fetus

with mention of:

O65.- (Obstructed labor due to maternal pelvic abnormality), code **O65.-**

O80.0-O80.9 Single spontaneous delivery

Not to be used for underlying cause mortality coding. If no other cause of maternal mortality is reported, code to Obstetric death of unspecified cause (O95).

O81-O84 Method of delivery

Not to be used for underlying cause mortality coding. If no other cause of maternal mortality is reported, code to Complication of labor and delivery, unspecified (O759).

- P07.- Disorders related to short gestation and low birth weight, not elsewhere classified
- PO8.- Disorders related to long gestation and high birth weight

Not to be used if any other cause of perinatal mortality is reported. This does not apply if the only other cause of perinatal mortality reported is respiratory failure of newborn (P28.5).

P70.3-P72.0 Transitory endocrine and metabolic disorders specific to fetus and

P72.2-P74.9 newborn

Not to be used for underlying cause mortality coding. If no other perinatal cause of mortality is reported, code to Condition originating in the perinatal period, unspecified (P96.9). If another perinatal cause is reported, prefer this cause. If more than one perinatal cause is reported, apply the rules for conflict in linkage in selection of the other perinatal cause.

P95 Fetal death of unspecified cause

Not to be used for underlying cause mortality coding. Use P96.9 for fetal death in mortality coding.

Q44.6 Cystic disease of liver

with mention of: Q61.1-Q61.3 (Polycystic kidney disease), code **Q61.1-Q61.3**

R69.- Unknown and unspecified causes of morbidity

Not to be used for underlying cause mortality coding. Use R95-R99 as appropriate.

S00-T98 Injury, poisoning, and certain other consequences of external causes

Not to be used for underlying cause mortality coding.

V01-Y89 Classification of external causes of morbidity and mortality

The codes for external causes permit the classification of environmental events and circumstances as the cause of injury, poisoning and other adverse effects.

- **1.** <u>Successive external causes</u>. Where successive external events occur and cause death, assignment is to the initiating event except where this was a trivial accident leading to a more serious one. In the latter case, the trivial event may be disregarded.
- **2.** <u>Slight injuries</u>. When a slight injury is involved as a cause of death, the Rules for Selection are applied. Slight injuries are trivial conditions rarely causing death unless a more serious condition such as tetanus resulted from the slight injury. Therefore, where a slight injury is selected, Rule B, Trivial conditions, is usually applied. For the purpose of these rules, slight injuries comprise superficial injuries such as:

abrasions exposure NOS bite of insect minor cut (non-venomous) prick

blister puncture except trunk

bruise scratch burn of first degree splinter

contusion (external)

For slight injury resulting in streptococcal septicemia, septicemia, or erysipelas refer to Section IV, B, categories A40.-, A41.-, A46.

- **3.** Accident information entered in space outside Part I and Part II. When information concerning an accident is reported only in a space specifically provided for such information outside of Parts I and II of the Medical Certification Section, inquiry should be made concerning the relationship of the accident to the death and to the other causes reported. If no information is received from the inquiry, the assignment is made by application of the Rules for Selection to the causes reported in Parts I and II.
- **4.** <u>Accident due to disease condition</u>. When a disease condition, such as cerebral hemorrhage, heart attack, diabetic coma, or alcoholism is indicated by the certifier to be the underlying cause of an accident, the assignment is made to the accidental cause unless there is evidence that the death occurred prior to the accident. Thus,

accidents are generally not accepted due to disease conditions. However, there are some exceptions to this concept:

- a. asphyxia from aspiration of mucus or vomitus as a result of a disease condition
- b. a fall from a pathological fracture or disease of the bone
- c. aspiration of milk or other food due to diseases which presumably affect the ability to control the process of swallowing, for example, cancer of the throat or a disease resulting in paralysis
- d. accidents resulting from epilepsy (G40-G41)
- **5. Found injured on highway**. See category V892 in Volume 1.
- **6.** <u>Complication of trauma for purposes of applying Selection Rule 3.</u> Refer to Section II, Selection Rule 3, Direct Sequel.
- 7. <u>Selecting external causes as the underlying cause</u>. External causes will be coded as the underlying cause even though a Chapter XIX code is not reported. When selecting the sequence responsible for death, no preference is given to the external cause. Apply selection and modification rules in the usual way.
- 8. <u>Use of the Index and Tabular List.</u> ICD-10 provides separate indexing in Volume 3, Section II for the external causes of injury, with frequent references to Volume 1. The External Causes of Injury Index provides a double axis of indexing—descriptions of the circumstances under which the accident or violence occurred and the agent involved in the occurrence. Usually, the "lead terms" in the External Causes of Injury Index describe the circumstances of the injury with a secondary (indented) entry naming the agent involved.

Code for Term

Fall from building

W13

Locate the E-code for "fall":

Fall

- from
- - building W13.-

After locating the external cause code in the Index, always refer to Volume 1 since certain external cause codes require a fourth character.

The ICD provides a fourth character for use with categories W00 - Y34, except Y06.- and Y07.-, to identify the place of occurrence of the external cause. NCHS uses a separate field for this purpose. Only the three-character category codes are assigned in underlying cause coding.

Code for Term

House fire X00

Locate the E-code for "House fire": House fire (uncontrolled) X00.-

V01-V99 Transportation Accidents

1. General Instructions

The main axis of classification for land transports (V01-V89) is the victim's mode of transportation. The vehicle of which the injured person is an occupant is identified in the first two characters since it is seen as the most important for prevention purposes.

Definitions and examples relating to transport accidents are in Volume 1, Chp. XX. Refer to these definitions when any means of transportation (aircraft and spacecraft, watercraft, motor vehicle, railway, other road vehicle) is involved in causing death.

For classification purposes, a motor vehicle not otherwise specified is **NOT** equivalent to a car. Motor vehicle accidents where the type of vehicle is unspecified are classified to V87-V89.

A vehicle not otherwise specified is **NOT** equivalent to a motor vehicle **unless** the accident occurred on the street, highway, road(way), etc. Vehicle accidents where the type of vehicle is unspecified are classified to V87-V89.

Additional information about type of transports is given below:

- a. Car (automobile) includes blazer, jeep, minivan, sport utility vehicle
- b. Pick-up truck or van includes ambulance, motor home, truck (farm) (utility)
- c. Heavy transport vehicle includes armored car, dump truck, fire truck, panel truck, semi, tow truck, tractor-trailer, 18-wheeler
- d. A special all-terrain vehicle (ATV) or motor vehicle designed primarily for off-road use includes dirt bike, dune buggy, four-wheeler, go cart, golf cart, racecar, snowmobile, three-wheeler
- e. Motor vehicle includes passenger vehicle (private), street sweeper

2. Use of the Index and tabular list

ICD-10 provides a Table of land transport accidents in Volume 3, Section II. This table is referenced with any land transport accident if the mode of transportation is known. Since the Index does not always provide a complete code, reference to Volume 1, Chapter XX is required.

For V01-V09, the fourth character indicates whether a pedestrian was injured in a nontraffic accident, traffic accident, or unspecified whether traffic or nontraffic accident.

For V10-V79, the fourth character represents the status of the victim, i.e., whether the decedent was driver, passenger, etc. For each means of transportation, there is a different set of fourth characters. Each means of transportation is preceded by its set of fourth characters in Volume 1\.

Code for Term

• Car overturned, killing driver

V485

In the Index, refer to:

Overturning

- transport vehicle NEC (see also Accident, transport) V89.9

Accident

- transport (involving injury to) (see also Table of land transport accidents) V99

In the Table of land transport accidents, select the intersection of:

Under Victim and mode of transport, select

Occupant of:

- car (automobile)

Under In Collision with or involved in: select

Noncollision transport accident

The code is V48.-. From Volume 1 the fourth character is 5, driver injured in traffic accident.

Code for Term

Auto collision with animal

V409

In the Index, refer to:

Collision (accidental) NEC (see also Accident, transport) V89.9

Δccident

- transport (involving injury to) (see also Table of land transport accidents) V99

In the Table of land transport accidents, select the intersection of:

Under Victim and mode of transport, select

Occupant of:

- car (automobile)

Under In collision with or involved in: select

Pedestrian or animal

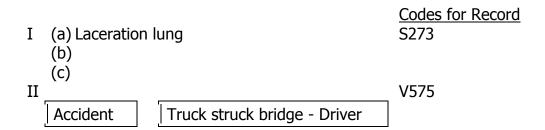
The code is V40.-. From Volume 1, determine the fourth character is 9, unspecified car occupant injured in traffic accident.

3. Classifying accidents as traffic or nontraffic

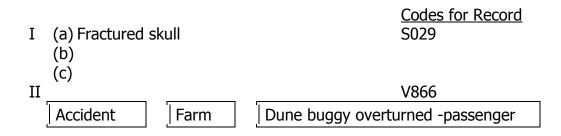
If an event is unspecified as to whether it is a traffic or nontraffic accident, it is assumed to be:

a. A **traffic accident** when the event is classifiable to categories V02-V04, V10-V82, and V87.

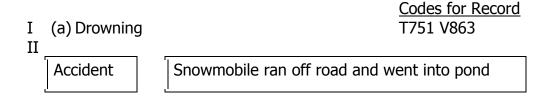
- b. A **nontraffic accident** when the event is classifiable to categories V83-V86. These vehicles are designed primarily for off-road use.
- c. Consider category V05 to be unspecified whether traffic or nontraffic if no place is indicated or if the place is railroad (tracks).
- d. Consider category V05 to be traffic if place is railway crossing.
- e. Consider accidents involving occupants of motor vehicles as traffic when the place is railroad (tracks).



<u>Code to</u> occupant of pick up truck or van injured in collision with fixed or stationary object, driver (V575). When a motor vehicle strikes another vehicle or object, assume the collision occurred on the highway unless otherwise stated.



<u>Code to</u> passenger of all-terrain or other off road vehicle injured in nontraffic accident (V866).



<u>Code to</u> unspecified occupant of all-terrain or other off road motor vehicle injured in traffic accident (V863). Code as traffic accident since the accident originated on the road.

4. Status of victim

a. General coding instructions relating to transport accidents are in Volume 1, Chapter XX. Refer to these instructions for clarification of the status of the victim when not clearly stated.

		Codes for Record
Ι	(a) Multiple internal injuries	T065
	(b) Crushed by car on highway	T147 V031

<u>Code to</u> pedestrian injured in collision with car, pickup truck or van, traffic (V031). Refer to Volume 1, Chapter XX, instruction #3, Crushed by car. The victim is classified as a pedestrian. Refer to Table of land transport accidents. Victim and mode of transport, pedestrian, in collision (with) car (V03.-). Refer to Volume 1 for fourth character.

b. In classifying motor vehicle traffic accidents, a victim of less than 14 years of age is assumed to be a passenger provided there is evidence the decedent was an occupant of the motor vehicle. A statement such as "thrown from car," "fall from" "struck head on dashboard," "drowning," or "carbon monoxide poisoning" is sufficient.

Female, 4 years old	Codes for Record
I (a) Fractured skull	S029
(b) Struck head on windshield when	V476
(c) car struck tree that had fallen across road	

<u>Code to</u> car occupant injured in collision with fixed or stationary object, passenger (V476).

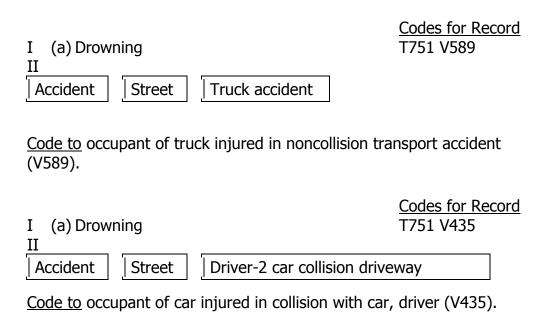
c. When the transport accident descriptions do not specify the victim as being a vehicle occupant and the victim is described as:

pedestrian	versus (vs)	any vehicle (car, truck, etc.)
any vehicle (car, truck, etc.)	versus (vs)	pedestrian

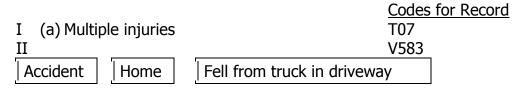
classify the victim as a pedestrian (V01-V09).

5. Coding categories V01-V89

a. When drowning occurs as a result of a motor vehicle accident NOS, code as noncollision transport accident. The assumption is the motor vehicle ran off the highway into a body of water. If drowning results from a specified type of motor vehicle accident, code the appropriate E-code for the specified type of motor vehicle accident.



- b. When falls from transport vehicles occur, apply the following instructions:
 - (1) Consider a transport vehicle to be in motion unless there is clear indication the vehicle was not in transit. Refer to Table of land transport accidents, specified type of vehicle reported, noncollision. Refer to Volume 1 for appropriate fourth character.



<u>Code to</u> occupant of truck injured in noncollision transport accident (V583). Refer to Table of land transport accidents under Victim and mode of transport. Select occupant of pick-up truck, noncollision transport accident, (V58.-). Refer to Volume 1 for fourth character and select 3, unspecified occupant of pick-up truck, nontraffic accident.

- (2) Consider statements like these as stationary:
 - (a) <u>Coded as transports with 4th character .4</u>

alighted leaving boarding exiting

entering getting in or out of vehicle

(b) Coded as Fall

stationary parked not in transit not in motion

I (a) Head injury S099
II V784

Accident Street Fell alighting from bus

<u>Code to</u> occupant of bus injured in noncollision transport accident (V784). Refer to Table of land transport accidents under Victim and mode of transport. Select occupant of bus, noncollision transport accident, (V78.-). Refer to Volume 1 for fourth character and select 4, person injured while boarding or alighting.

I (a) Head Injury S099
II V892

Accident Street Fell on curb as he was exiting his daughter's vehicle

<u>Code to</u> occupant of motor vehicle in noncollision transport accident (V892). Refer to Table of land transport accidents under Victim and mode of transport. Select occupant of motor vehicle (traffic), noncollision transport accident (V892).

I (a) Head injury S099
II Accident Street Fell from parked car

<u>Code to</u> other fall from one level to another (W17). Code as indexed under Fall, from, vehicle, stationary.

6. Additional examples

I (a) Fracture of ribs S223
(b)
(c)

II V234

Accident Was driver of motorcycle which collided with taxicab

<u>Code to</u> motorcycle rider injured in collision with car, pick-up truck or van, driver (V234).

		Codes for Record
Ι	(a) Third degree burns	T303
	(b) Auto accident - car overturned	V489
	(c)	

<u>Code to</u> car occupant injured in noncollision transport accident, unspecified (V489).

Ι	(a) Fractu (b) (c)	ire of ribs		Codes for Record S223
II	(-)			V892
A	Accident	Street	Vehicle accident	

<u>Code to</u> person injured in unspecified motor vehicle accident, traffic (V892). Code as motor vehicle accident since the accident occurred on the street.

7. Occupant of special all-terrain or other motor vehicle designed primarily for off-road use, injured in transport accident (V86)

This category includes accidents involving an occupant of any off-road vehicle. The fourth character indicates whether the decedent was injured in a nontraffic or traffic accident. Unless stated to the contrary, these accidents are assumed to be nontraffic.

		Codes for Record
Ι	(a) Multiple injuries	T07
	(b) Driver of snowmobile which	V860
	(c) collided with auto	

Code to driver of all-terrain or other off-road motor vehicle injured in traffic accident since the collision occurred with an automobile (V860).

Codes for Record

S099 I (a) Injuries of head (b) Driver of ATV V865

Code to driver of all-terrain or other off-road motor vehicle injured in nontraffic accident (V865).

Codes for Record

S099 I (a) Head injuries (b) Overturning snowmobile V869

Code to unspecified occupant of all-terrain or other off-road motor vehicle injured in nontraffic accident (V869).

Codes for Record

S029 I (a) Fracture skull V869 (b) ATV accident

Code to unspecified occupant of all-terrain or other off-road motor vehicle injured in nontraffic accident (V869).

8. Traffic accident of specified type but victim's mode of transport unknown

Non-traffic accident of specified type but victim's mode of transport unknown (V88)

- a. If more than one vehicle is mentioned, do not make any assumptions as to which vehicle was occupied by the victim unless the vehicles are the same. Instead, code to the appropriate categories V87-V88. Statements such as these do not indicate status of victim.
 - Auto (passenger) vs. truck
 - Car vs. truck-driver
 - Driver, car vs. truck
- Passenger car vs. truck
- Car vs. truck, driver
- Driver-car vs. truck

Codes for Record

(a) Intrathoracic injury S279

(b)

(c) Auto vs. motor bike accident V870

Do not make any assumption as to which vehicle the victim was occupying. Using the Index, code:

Accident

- transport (involving injury to) (see also Table of land transport accidents) V99
- - person NEC (unknown means of transportation) (in) V99
- - collision (between)
- - - car (with)
- - - two-or three-wheeled motor vehicle (traffic) V87.0

		Codes for Record
Ι	(a) Head injuries	S099
	(b) Driver - collision of car and bus	V873
	(c)	

Do not make any assumption as to which vehicle the victim was driving. Using the Index, code:

Accident

- transport (involving injury to) (see also Table of land transport accidents) V99
- - person NEC (unknown means of transportation) (in) V99
- - collision (between)
- - car (with)
- ---- bus V87.3
- b. If reported types of vehicles are not indexed under Accident, transport, person, collision, code V877 for traffic and V887 for nontraffic.

		Codes for Record
Ι	(a) Head injuries	S099
	(b) Bus and pick-up truck collision, driver	V877
	(c)	

Do not make any assumption as to which vehicle the victim was driving. Collision between bus and pick-up is not indexed under Accident, transport, person, collision. Code V877.

9. Water transport accidents (V90-V94)

The fourth character subdivision indicates the type of watercraft. Refer to Volume 1, Chapter XX, Water transport accidents for a list of the fourth character subdivisions.

Is for a list of the fourth character subdivisions.

Codes for Record

I (a) Drowning

(b) Fell over-board

(c)

II

<u>Code to</u> Drowning, due to fall overboard (V929). Use fourth character "9," unspecified watercraft.

Air and space transport accidents (V95-V97)

For air and space transport accidents, the victim is only classified as an occupant. Military aircraft is coded to V958, Other aircraft accidents injuring occupant, since a military aircraft is not considered to be either a private aircraft or a commercial aircraft. Where death of military personnel is reported with no specification as to whether the airplane was a commercial or private craft, code V958.

11. Miscellaneous coding instructions (V01-V99)

- a. When multiple deaths occur from the same transportation accident, all the certifications should be examined, and when appropriate, the information obtained from one may be applied to all. There may be other information available such as newspaper articles. A query should be sent to the certifier if necessary to obtain the information.
- b. When classifying accidents which involve more than one kind of transport, use the following order of precedence:

aircraft and spacecraft (V95-V97) (V90-V94) watercraft

other modes of transport (V01-V89, V98-V99)

Codes for Record

I (a) Multiple fractures

T029 (b) Driver of car killed when V973

(c) a private plane collided with

(d) car on highway after forced landing

Code to person on ground injured in air transport accident following order of precedence. Refer to Volume 3, Accident, transport, aircraft, person, on ground (V973).

c. When no external cause information is reported and the place of occurrence of the injuries was highway, street, road(way), or alley, assign the external cause code to person injured in unspecified motor vehicle accident, traffic.

> Codes for Record S099 S029 (a) Head injuries and fracture Ι V892 II Accident Highway

Code to person injured in unspecified motor vehicle accident, traffic (V892).

W18 Other fall on same level

This category includes falls when other or additional information about the fall is reported such as:

Fell from standing height

Fell moving from wheelchair to bed

Fell striking head

Fell striking object

Fell to floor

Fell while transferring from chair to bed

Fell while walking

Lost balance and fell

I (a) Fractured right hip S720
II Lost balance and fell to floor W18

Code to other fall on same level (W18).

W19 Unspecified fall

This category includes: fall, fell, or fell at a place.

		Codes for Record
Ι	(a) Fractured right hip	S720
Π	Fell at nursing home	W19

<u>Code to</u> unspecified fall (W19) since the only information is the place it occurred.

Falls with other external events

When fall is reported more information must be obtained in order to assign the most appropriate code. This information will be reported in Part I and Part II of the medical certification, also the place of injury and the description of how injury occurred.

1. Is a vehicle or transport involved?

YES: Refer to coding instructions for categories V01 - V89. This includes reference to table of land transport accidents. This section also includes specific instructions for fall from transport vehicle.

NOTE: fall from animal: see V80-

2. Is a fire involved?

YES: See code categories X00 - X09.

3. Is machinery in operation involved?

YES: See code categories W28 - W31.

4. Is drowning or submersion in water involved?

YES: See code categories W65 - W74.

5. Is struck by a falling object involved?

YES: See code categories W20 - W49

6. Is a human stampede or pushed by a crowd involved?

YES: Code W52

If none of the above, see code categories W00 - W19 for specific codes.

W75 Accidental suffocation and strangulation in bed

This category INCLUDES suffocation of infants "while asleep" NOS or when reported with terms that involve sleep such as co-sleeping or sleeping.

- **W78** Inhalation of gastric contents
- W79 Inhalation and ingestion of food causing obstruction of respiratory tract
- W80 Inhalation and ingestion of other object causing obstruction of respiratory tract

EXCLUDES conditions in the above categories when reported as the underlying cause of:

- J180 Bronchopneumonia, unspecified, code Pneumonitis due to solids and liquids, J69.-
- J181 Lobar Pneumonia, unspecified, code Pneumonitis due to solids and liquids, J69.-
- J189 Pneumonia, unspecified, code Pneumonitis due to solids and liquids, J69.-
- J69 Pneumonitis due to solids and liquids, code J69.-

X30-X39 Exposure to forces of nature

These categories INCLUDE accidents resulting directly from forces over which man has no control, but EXCLUDES those resulting indirectly through a second event which is classified to the causative agent involved in the subsequent accident.

Codes for Record

T751 X37

- I (a) Drowned
 - (b) Car which decedent was driving was washed
 - (c) away with bridge during hurricane

<u>Code to</u> victim of cataclysmic storm (X37). The drowning was a direct result of the hurricane.

Codes for Record

I (a) Suffocation

T71 X36

(b) Covered by landslide

<u>Code to</u> victim of avalanche, landslide and other earth movements (X36).

Codes for Record

T598 X00

I (a) Suffocated by smoke

- (b) Home burned after being
- (c) struck by lightning

<u>Code to</u> exposure to uncontrolled fire in building or structure (X00). Category X33 includes only those injuries resulting from direct contact with lightning.

Codes for Record

I (a) Ruptured diaphragm

(b) Driver of auto which struck

S278 V475

(c) landslide covering road

<u>Code to</u> car occupant injured in collision with fixed or stationary object, driver (V475).

X40-X49 Accidental poisoning by and exposure to noxious substances

1. Poisoning by drugs

a. When the following statements are reported, see Table of drugs and chemicals for the external cause code and code as accidental poisoning unless otherwise indicated.

Interpret all these statements to mean <u>poisoning</u> by drug and code as poisoning whether or not the drug was given in treatment:

drug taken inadvertently
lethal (amount) (dose) (quantity) of a drug
overdose of drug
poisoning by a drug
toxic effects of a drug
toxic reaction to a drug
toxicity (of a site) by a drug
wrong dose taken accidentally
wrong drug given in error

Male, 2 years

Codes for Record

Ι	(a) Overdose of aspirin	T390 X40
	(b) Flu and cold	J1110 J00
	(c)	
II	Aspirin given for fever - 10 days	T390, R509

<u>Code to</u> X40, accidental poisoning by and exposure to nonopioid analgesics, antipyretics, and antirheumatics.

		Codes for Record
Ι	(a) Poisoning by barbiturates	T423 X41

<u>Code to</u> X41, accidental poisoning by and exposure to anti-epileptic, sedative-hypnotic, anti-parkinsonism and psychotropic drugs, not elsewhere classified.

b. Interpret "intoxication by drug" to mean poisoning by drug unless indicated or stated to be due to drug therapy or as a result of treatment for a condition. Refer to Section IV, B, Y40-Y59 for instructions regarding intoxication by drug.

		Codes for Record
Ι	(a) Respiratory failure	J969
	(b) Digitalis intoxication	T460 X44

<u>Code to X44</u>, digitalis intoxication as poisoning when there is no indication the drug was given for therapy.

- c. When components of combinations of medicinal agents classifiable to X40-X44 are involved, proceed as follows:
 - (1) When accidental poisoning from a single drug is reported in Part I with a combination of drugs in Part II, code the external cause code for the drug reported in Part I.

C D 1		Codes
for Record X41	I (a) Acute barbiturate intoxication	T423
T390	II Accident - Took unknown amount of barbiturates and aspirin	T423
	Code to X41, accidental poisoning by barbiturates since certifier	

indicated this drug was the cause of death.

(2) When accidental poisoning by a combination of drugs classified to different external cause codes is reported and (1) does not apply, code the external cause code to X44, accidental poisoning and exposure to other and unspecified drugs, medicaments, and biological substances. Note that this applies to accidental manner of death only. Use the following codes for the different manners of death: Suicide X64, Homicide X85 and Undetermined Y14.

I (a) Drug intoxication Codes for Record T509, X44 (b) Digitalis & cocaine intoxication T460 T405

<u>Code to</u> X44, accidental poisoning by and exposure to other and unspecified drugs, medicaments, and biological substances.

(3) Combinations of medicinal agents with alcohol should be coded to the medicinal agent.

		Codes for Record
Ι	(a) Acute respiratory failure	J960
	(b) due to synergistic action	T519 X45 T404 X42
	(c) of alcohol and darvon	

<u>Code to</u> X42, accidental poisoning by and exposure to narcotics and psychodysleptics (hallucinogens), not elsewhere classified. Synergistic action of alcohol and a medicinal agent is classified to poisoning by the medicinal agent.

I (a) Alcohol and barbiturate intoxication Codes for Record T519 X45 T423 X41

<u>Code to</u> X41, accidental poisoning by and exposure to antiepileptic, sedative-hypnotic, antiparkinsonism and psychotropic drugs, not elsewhere classified. Alcoholic intoxication or poisoning reported in combination with medicinal agents is classified to poisoning by the medicinal agents.

2. Carbon monoxide poisoning

Code carbon monoxide poisoning from motor vehicle exhaust gas to noncollision motor vehicle accident (traffic) according to type of motor vehicle involved unless there is indication the motor vehicle was not in transit. Consider statements of "sleeping in car," "sitting in car," "in parked car" or place stated as

"garage" to indicate the motor vehicle was "not in transit." Assume "not in transit" in self-harm (intentional) and self-inflicted cases.

X60-X84 Intentional self-harm

The categories X60-X84 include intentionally self-inflicted poisoning or injury as well as deaths specified as suicide (attempted). The codes are indexed under the event as well as under "Suicide" in the External causes of injury index.

I (a) Hanging T71 X70
Suicide

<u>Code to</u> intentional self-harm by hanging, strangulation and suffocation (X70).

X85-Y09 Assault

The categories X85-Y09 include injuries inflicted by another person with intent to injure or kill by any means as well as deaths specified as homicide. The codes are indexed under the event as well as under "Assault" in the External causes of injury index.

When the manner of death block is marked as Homicide but the certifier specifies Accident elsewhere on the certificate, code as Accident. The definition of homicide as "death at the hands of another" may lead certifiers to mark Homicide in the checkbox when really the death itself was unintentional.

I (a) Gunshot wound T141 X95
Homicide

<u>Code to</u> assault by other and unspecified firearm discharge (X95).

Codes for Record

I (a) Accidental gunshot wound

Homicide

Codes for Record

T141 W34

Code to Discharge from other and unspecified firearms (W34).

Y07 Other maltreatment syndromes

1. Code to category Y070-Y079, if the age of the decedent is under 18 years and the cause of death meets one of the following criteria:

a. The certifier specifies abuse, beating, battering, or other maltreatment, even if homicide is not specified.

Male, 3 years

I (a) Traumatic head injuries
S099
(b)
(c)

II Deceased had been beaten
Y079
Home

Code to other maltreatment syndromes by unspecified person (Y079).

b. The certifier specifies homicide and injury or injuries with indication of more than one episode of injury, i.e., current injury coupled with old or healed injury consistent with a history of child abuse.

Male, 1-1/2 years	Codes for Record
I (a) Anoxic encephalopathy	G931
(b) Subdural hematoma	S065
(c) Old and recent contusions of body	T910 T090
II	Y079
Homicide	

Code to other maltreatment syndromes by unspecified person (Y079).

c. The certifier specifies homicide and multiple injuries consistent with an assumption of beating or battering, if assault by a peer, intruder, or by someone unknown to the child cannot be reasonably inferred from the reported information.

Female, 1 year	Codes for Record
I (a) Massive internal bleeding	T148
(b) Multiple internal injuries	T065
(c)	
II Injury occurred by child being struck	T149 Y079
Homicide	

Code to other maltreatment syndromes by unspecified person (Y079).

2. Deaths at ages under 18 years for which the cause of death certification specifies homicide and an injury occurring as an isolated episode, with no indication of

previous mistreatment, should not be classified to Y070-Y079. This excludes from Y070-Y079 deaths due to injuries specified to be the result of events such as shooting, stabbing, hanging, fighting, or involvement in robbery or other crime, because it cannot be assumed that such injuries were inflicted simply in the course of punishment or cruel treatment.

Female, 1 year	Codes for Record	
I (a) Hypovolemic shock		T794
(b) Laceration	n of heart	S268
(c) Multiple stab wounds anterior chest		S217 X99
II Stabbed with	kitchen knife by mother	T141
Homicide	Home	

<u>Code to</u> assault by sharp object (X99).

Y10-Y34 Event of undetermined intent

Y10-Y34 are for use when it is stated that an investigation by a medical or legal authority has not determined whether the injuries are accidental, suicidal, or homicidal. They include such statements as "jumped or fell," "don't know," "accidental or homicidal," "accidental or suicide," "undetermined." They also include self-inflicted injuries, other than poisoning, when not specified whether accidental or with intent to harm.

I (a) Fx. skull, laceration of brain II	Codes for Record S029 S062 Y34
Unknown whether accidental or homicide	

<u>Code to</u> unspecified event, undetermined intent (Y34).

I (a) Barbiturate overdose II	Codes for Record T423 Y11
Undetermined	

Code to poisoning by and exposure to antiepileptic, sedative-hypnotic, antiparkinsonism and psychotropic drugs, not elsewhere classified, undetermined intent (Y11).

		Codes for Record
Ι	(a) Cerebral hemorrhage	S062
	(b) Shot self in head	S019 Y24

<u>Code to</u> other and unspecified firearm discharge, undetermined intent (Y24).

Y40-Y59 Drugs, medicaments and biological substances causing adverse effects in therapeutic use

1. Condition due to (named) drug or drug therapy

When a condition is reported due to a (named) drug or drug therapy, consider the condition to be a complication of a correct drug and medicinal substance properly administered providing the sequence is acceptable. This instruction also includes a condition reported due to drug use or named drug use unless:

- The drug is one which is not used for medical purposes, e.g., LSD or heroin.
- It was an analgesic, sedative, narcotic or psychotropic drug (or combination thereof) or drug NOS

AND the certifier indicated the death was due to an "accident", "suicide", or it occurred under "undetermined circumstances,"

or

• One or more of these drugs was taken in conjunction with alcohol

If one of the exceptions apply, code to poisoning (refer to Section IV, B, X40-X49). Use the following instructions to select the correct underlying cause if a condition is reported due to a (named) drug or drug therapy.

a. If the condition for which the drug is being administered is stated, code this condition as the underlying cause applying any appropriate modification rule(s).

		Codes for Record
Ι	(a) Allergic reaction	T887
	(b) Drug therapy	Y579
	(c) Pyelitis	N12

Code to pyelitis (N12), the condition requiring treatment.

		Codes for Record
Ι	(a) Diabetes	E139
	(b) Steroid Use	Y427
II	Rheumatoid Arthritis	M069

<u>Code to</u> rheumatoid arthritis (M069), the condition requiring treatment.

		Codes for Record
Ι	(a) Pulmonary insufficiency	J984
	(b) Drug given for tachycardia	Y579
	(c)	R000

<u>Code to</u> pulmonary insufficiency (J984), the complication of the drug. Tachycardia is selected as the condition for which the drug was administered, then disregarded by Rule A and the complication of the drug is reselected.

b. If the condition being treated is not stated, and the complication of the drug therapy is indexed to Chapters I-XVIII, code this condition as the underlying cause applying any appropriate modification rule(s).

		Codes for Record
Ι	(a) Respiratory arrest	R092
	(b) Ulcer of stomach	K259
	(c) Cortisone therapy	Y420

<u>Code to</u> ulcer of stomach (K259), the complication of the drug therapy as classified in Chapters I-XVIII.

		Codes for Record
Ι	(a) Cardiac arrest	I469
	(b) Drug therapy	Y579

<u>Code to</u> Y579, drug or medicament unspecified. Cardiac arrest, the complication of the therapy, is selected as the TUC since the condition being treated is not stated. Rule A is applied and the code for the drug is reselected.

c. If the condition being treated is not stated, and the complication is indexed to Chapter XIX, code external cause Y40-Y59 as the underlying cause.

		Codes for Record
I	(a) Allergic reaction to	T887 Y400
	(b) penicillin	

<u>Code to</u> adverse effect of penicillin in correct usage (Y400) since Allergic (reaction), drug is indexed T887 in Chapter XIX.

2. Intoxication by drug

When "intoxication by drug" is reported or indicated to be due to treatment for a condition or due to drug therapy, consider as a complication of drug therapy, <u>not poisoning</u>.

		Codes for Record
Ι	(a) Cardiac arrest	I469
	(b) Digitalis intoxication	T887 Y520
	(c) ASHD	I251

<u>Code to</u> ASHD (I251), the condition requiring treatment. Digitalis intoxication is indicated to be drug therapy since it is reported due to a condition for which it could have been given.

3. Combined effects of two or more drugs

When a complication is reported due to the combined effects of two or more drugs:

a. When the drugs are classified to different fourth characters of the same three-character category, code the appropriate E-code with the fourth character for "other."

		Codes for Record
Ι	(a) Adverse reaction	T887
	(b) Valium and sleeping pills	Y478

<u>Code to</u> other sedatives, hypnotics and antianxiety drugs, the combination code for valium and sleeping pills (Y478).

b. When the drugs are classified to different three-character categories, code the E-code to Y578, "Other drugs and medicaments."

		Codes for Record
Ι	(a) Adverse reaction	T887
	(b) Anticoagulant and aspirin	Y578

<u>Code to</u> other drugs and medicaments, the combination code for anticoagulant and aspirin (Y578).

Y60-Y83 Adverse effects and misadventures occurring as a result of a surgical procedure

In determining a sequence of conditions involving surgery, first determine if a complication is reported. Therefore, it is necessary to know if a condition can be due to the surgery and thus be regarded as a complication. Although almost any condition reported due to surgery is regarded as a complication, there are a few diseases that are not considered complications. The following are not regarded as

complications of surgery:

ications of surgery:	
Infectious and parasitic diseases	A000-A309, A320-A329, A360-A399,
	A420-A449, A481-A488, A500-A690,
	A692-B349, B500-B949
Neoplasms	C000-D489
Hemophilia	D66, D67, D680, D681, D682
Diabetes	E10-E14
Alcoholic disorders	E52, E244, F101-F109, G312, G405, G621,
	G721, I426, K292, K700-K709, K852,
	K860, L278, R780, R826, R893
Rheumatic fever or rheumatic heart	100-1099
disease	
Hypertensive diseases	I11-I139, I150, I159
Coronary artery disease	I251
Coronary disease	
Ischemic cardiomyopathy	I255
Chronic or degenerative myocarditis	I514
Arteriosclerosis and arteriosclerotic	
conditions except those classified	
to I219	
Calculus or stones of any kind	
Influenza	J09-J118
Hernia except ventral (incisional)	K400-K429, K440-K469
Diverticulitis	K570-K579
Rheumatoid arthritis	M050-M089
Collagen disease	M300-M359
Congenital malformations	Q000-Q999

This is not an all inclusive list.

		Codes for Record
Ι	(a) Myocardial infarction	I219
	(b) Arteriosclerosis	I709
	(c) Surgery	

<u>Code to</u> myocardial infarction (I219) by Rules 1 and C, since arteriosclerosis is not accepted as due to surgery.

- I (a) Diabetic gangrene
 - (b) Leg amputation

<u>Code to</u> diabetic gangrene (E145) since diabetes is not accepted as due to surgery.

When a sequence of conditions involving an operation is responsible for a death, the cause for which the operation was performed is coded, unless it is the result of another condition. In the latter case, the original cause is coded. If the reason for the operation is not stated or implied, select the external cause code for the operation as the underlying cause. However, when selecting the sequence responsible for death, no preference is given because an operation was involved.

If a term denoting an operation is selected as the cause of death without mention of the condition for which it was performed, or of the findings of the operation, and the Index provides no assignment for it:

1. It is assumed that the condition for which the operation is usually performed was present and assignment will be made in accordance with the rules for selection of the cause of death (e.g. code "appendectomy" to K37).

Use the following codes when these surgical procedures are reported <u>and</u> the condition necessitating the surgery is <u>not</u> reported:

Aorta (with any other vessel NEC) bypass or graft	I779
Aorta coronary bypass or graft	I251
Atrio-ventricular shunt	
Bariatric surgery	E668
Billroth (I or II)	K3190
Brock valvulotomy	
Cardiac revascularization	
Carotid endarterectomy	I679
Choledochoduodenostomy	
Cholecystectomy	
Cholelithotomy	K802
Colostomy	K639
Coronary artery bypass graft (CABG)	I251
Coronary endarterectomy	
Coronary revascularization	
Endarterectomy (artery) (aorta)	
Femoral bypass	
Femoral-popliteal bypass	
Gastrectomy	
Gastric stapling	
Gastroenterostomy	
Gastro-intestinal surgery NOS	K929
Gastrojejunostomy	K929
Gastrojejunectomy	

Herniorrhaphy	code hernia
Hip fixation	
Hip pinning	code hip fracture
Hip prosthesis	M259
Hip replacement	M259
Hysterectomy	N859
Ileal conduit	
Ileal loop	N399
Iliofemoral bypass	I779
Lobectomy - when indicating lung	J9840
Mammary artery (internal) implant	I251
Revascularization of heart	
Revascularization, myocardial	I251
T and A	
Thoracoplasty	J989
Tonsillectomy	J359
Ureterosigmoid bypass	N399
Ureterosigmoidostomy	N399
Vein stripping	I839
Ventricular peritoneal shunt	G919
Vineberg operation	I251

- 2. However, if the name of the operation leaves in doubt what specific morbid condition was present, additional information is to be sought.
- 3. If there is no further information concerning the condition for which the surgery was performed, code to the residual category for **disease of the site** indicated by the name of the operation. Do not assume a disease condition for other medical care.
- 4. When neither the organ nor the site is indicated in the operative term, code the appropriate external cause code for the surgery.
- 5. If the reason for the operation is not stated or implied, code the appropriate external cause code for the surgery.
- 6. When the only reported condition indicates an operation and the record cannot be classified by the previous instructions, code to "Other ill-defined and unspecified causes of mortality" (R99).

These procedures include:

amputation arteriovenous shunt chordotomy craniotomy pelvic exenteration portocaval shunt radical neck dissection rhizotomy cystostomy sympathectomy
D & C tracheotomy
gastrostomy tracheostomy
laminectomy tubal ligation
laparotomy vagotomy
lobectomy NOS vasectomy
lobotomy vas ligation

If one of these types of procedures is the only entry on the certificate, code R99.

7. For complications of operations for purposes of applying Rule 3, Direct sequel, refer to Section II, Selection Rule 3.

Y84 Other medical procedures as the cause of abnormal reaction of the patient, or of later complication, without mention of misadventure at the time of procedure.

This category is not to be used if the reason for treatment is indicated. <u>However, do not assume a condition for the reason medical care was administered</u>.

Y60-Y69 Misadventures to patients during surgical and medical care

These categories are limited to deaths explicitly indicated to be the result of an error or accident during medical care. These categories are not to be used if the condition requiring treatment is indicated. When the condition requiring treatment is not stated or implied, code the underlying cause to Y60-Y69. This does not apply when serum hepatitis is reported as a complication of blood transfusion, in this case code the underlying cause to serum hepatitis provided the reason for treatment is not reported.

	Codes for Record
(a) Shock	R579
(b) Laceration of liver	T812
(c) Needle biopsy	Y606
	(b) Laceration of liver

<u>Code to</u> accidental cut (laceration) during needle biopsy (Y606). "Laceration" is an explicit indication of accident during medical care. The condition requiring treatment is not stated.

		Codes for Record
Ι	(a) Peritonitis	K659
	(b) Perforated jejunum	T812
	(c) Laparotomy for	Y600
	(d) carcinoma of small bowel	C179

<u>Code to</u> carcinoma of small bowel (C179), the reason for the surgery.

Codes for Record

I (a) Laceration of heart T812
(b) Open heart surgery Y600 I519

<u>Code to</u> I519, Disease, heart, as the condition for which the surgery was performed.

		Codes for Record
Ι	(a) Hemorrhage during	T810
	(b) craniotomy	Y600

<u>Code to</u> hemorrhage during surgical and medical care (Y600). Interpret hemorrhage stated as "intraoperative" or "during" medical and surgical care as a misadventure during surgical and medical care.

		Codes for Record
Ι	(a) Serum hepatitis	B169
	(b) Blood transfusion	Y640

<u>Code to</u> serum hepatitis (B169). The E-code for blood transfusion is not used since serum hepatitis is the complication.

		Codes for Record
Ι	(a) Rib fracture	T818
	(b) Cardiopulmonary resuscitation	Y658

<u>Code to</u> Y658, Other specified misadventure during surgical and medical care. Interpret fracture (thoracic area) reported due to cardiopulmonary resuscitation as a misadventure during medical care.

Y85-Y89 Sequela of external causes of morbidity and mortality

A sequela is a late effect, an after effect, or a residual of a nature of injury or external cause. The Classification provides categories Y850-Y899 for sequela of external causes. If either the nature of injury or the external cause requires a sequela code, the selected external cause must be coded to a sequela category. Use the following guidelines to determine when the external cause should be coded to a sequela category.

- Y850 Sequela of motor vehicle accident (includes V01-V89)
- Y859 Sequela of other and unspecified transport accidents (includes V90-V99)
- Y86 Sequela of other accidents (excludes W78-W80)
- Y870 Seguela of intentional self-harm
- Y871 Seguela of assault
- Y872 Seguela of events of undetermined intent

- Y880 Sequela of adverse effects caused by drugs, medicaments, and biological substances in therapeutic use
- Y881 Sequela of misadventures to patients during surgical and medical procedures
- Y882 Sequela of adverse incidents associated with medical devices in diagnostic and therapeutic use
- Y883 Sequela of surgical and medical procedures as the cause of abnormal reaction of the patient, or of later complication, without mention of misadventure at the time of the procedure
- Y890 Sequela of legal intervention
- Y891 Seguela of war operations
- Y899 Sequela of unspecified external cause
- 1. Stated sequela of external causes, injuries or trauma unless the interval between date of external cause and date of death is less than 1 year.

		Codes for Record
Ι	(a) Sequela of hip fracture	T931
	(b)	
	(c)	
II		Y86

<u>Code to</u> Y86 since a sequela of hip fracture is reported.

2. Injuries described as ancient, by history, healed, history, history of, late effect of, old, remote or delayed union, malunion or nonunion of a fracture regardless of duration.

	Codes for Record
I (a) Old head injuries	T909
(b) Gunshot wound	T941 Y870
II Attempted suicide	

Code to Y870, sequela of intentional self-harm, since injuries are "old."

3. External causes described as ancient, by history, history of, old, remote, regardless of reported duration.

I (a`) Old fall, fractured hip	6 months	Codes for Record T931 Y86
(b) (c)			
(-)	cident Fell and fractured hip		T931
	6 months ago		

<u>Code to</u> Y86, sequela of other accidents, since the external cause is stated as "old."

4. External causes, injuries, or trauma when interval between occurrence and death is 1 year or more.

		Codes for Record
Ι	(a) Fractured spine	T911
	(b) Automobile accident, 18 mos ago	Y850

<u>Code to</u> Y850, sequela of automobile accident, since duration is one year or more.

	Codes for Record
I (a) Renal failure	N19
(b) Intestinal obstruction	K566
(c) Adhesions	K918
II Surgery – 16 months ago	Y883

<u>Code to</u> Y883, sequela of surgical and medical procedures, since surgery was performed one year or more before death.

5. A condition with a duration of one year or more reported due to the external cause, injuries, or trauma.

			Codes for Record
Ι	(a) Respiratory failure		J969
	(b) Paraplegia	2 years	T913
	(c) Motorcycle accident	-	Y850

<u>Code to</u> Y850, sequela of motor vehicle accident, since a condition with a duration of one year or more is reported due to the external cause. Category Y850 includes categories classified to V01-V89.

Appendix A - Infrequent and Rare Cause-of-Death Edits for Underlying and Multiple Cause-of-Death Classification

A00	Cholera
A01	Typhoid and

paratyphoid fevers

A05.1 Botulism (botulism,

infant botulism, wound

botulism)

A07.0-.2, Other protozoal .8-.9 intestinal diseases,

excluding coccidiosis

A08.0 Rotaviral enteritis-less

than 5 years of age

A20 Plague A21 Tularemia A22 **Anthrax** A23 Brucellosis A24.0 Glanders A24.1-.4 Melioidosis A25 Rat-bite fever A27 Leptospirosis

A30 Leprosy

A33 Tetanus neonatorum
A34 Obstetrical tetanus
A35 Other tetanus (tetanus)

A36 Diphtheria

A37 Whooping cough A44 Bartonellosis A49.1 Streptococcus

pneumoniae - less than

5 years of age

A65 Nonvenereal syphilis

A66 Yaws A67 Pinta

A68 Relapsing fever A69 Other spirochetal

infection

A70 Chlamydia psittaci

infection (ornithosis)

A75 A77.1	Typhus fever Spotted fever due to Rickettsia conorii
A77.2	(Boutonneuse fever) Spotted fever due to Rickettsia siberica (North Asian tick fever)
A77.3	Spotted fever due to Rickettsia australis (Queensland tick typhus)
A77.8	Other spotted fevers (other tick-borne rickettsioses)
A77.9	Unspecified spotted fevers (unspecified tick-borne rickettsioses)
A78	Q fever
A79	Other rickettsioses
A80	Acute poliomyelitis
A81	Atypical virus infections
	of central nervous
	system
A82	Rabies
A84	Tick-borne viral
ДОТ	encephalitis
A85.2	Arthropod-borne viral
A03.2	encephalitis, unspecified
	(viral encephalitis
	transmitted by other and
A O O	unspecified arthropods)
A90	Dengue fever
A91	Dengue hemorrhagic fever
A92	Other mosquito-borne
AJZ	viral fevers
A93	Other arthropod-borne
7133	viral fevers including
	Oropouche fever,
	sandfly fever, Colorado
	tick fever and other
A O 4	specified
A94	Unspecified
	arthropod-borne viral

fever

A95 Yellow fever

A96 Arenaviral hemorrhagic

fever

A98-A99 Other viral hemorrhagic

fevers including

Crimean-Congo, Omsk, Kyasanur Forest, Ebola

virus, Hanta virus

B01 Varicella (chickenpox)

B03 Smallpox B04 Monkeypox B05 Measles B06 Rubella

B08.0 Other orthopoxvirus

(cowpox and paravaccinia)

B15 Acute hepatitis A - less

than 20 years of age

B16 Acute hepatitis B - less

than 20 years of age

B26 Mumps

B33.0 Epidemic myalgia

(epidemic pleurodynia)

B33.4 Hantavirus

(cardio)-pulmonary

B50-B54 syndrome [HPS] [HCPS]

Malaria

B55 Leishmaniasis

B56 African trypanosomiasis

(trypanosomiasis)

B57 Chagas disease

(trypanosomiasis)

B602 Naegleriasis
B65 Schistosomiasis

B66 Other fluke infections

(other trematode

infection)

B67 Echinococcosis

B68 Taeniasis B69 Cysticercosis

B70 Diphyllobothriasis and

sparganosis

B71 Other cestode infections

B72	Dracunculiasis (dracontiasis)		
B73	Onchocerciasis		
B74	Filariasis (filarial		
	infection)		
J09	Influenza due to certain		
P35.0	identified influenza virus Congenital rubella		
F 33.0	syndrome		
U04.9	Severe acute respiratory		
	syndrome (SARS),		
	unspecified		
W88-W91	Exposure to radiation		
Y36.5	War operation involving		
	nuclear weapons		
	fects in therapeutic use:		
Y58	Bacterial vaccines		
Y59.0	Viral vaccines		
Y59.1	Rickettsial vaccines		
Y59.2	Protozoal vaccines		
Y59.3	Immunoglobulin		

Appendix B - Created Codes and Their Complimentary Valid ICD-10 Codes

Created Code	Valid ICD-10 Code
A1690	A169
E0390	E039
G1220	G122
G2000	G20
I2190	I219
I4200	I420
I4210	I421
I4220	I422
I4250	I425
I4280	I428
I4290	I429
I5000	I500
I5140	I514
I5150	I515
16000	I600
I6060	I606
I6070	I607
I6080	I608
I6090	I609
I6100	I610
I6110	I611
I6120	I612
I6130	I613
I6140	I614
I6150	I615
I6180	I618
I6190	I619
I6300	I630
I6310	I631
I6320	I632
I6330	I633
I6340	I634
I6350	I635
I6360	I636
I6380	I638
I6390	I639
I6400	I64

I6910	I691
16930	I693
I6940	I694
J1010	J101
J1110	J111
J8490	J849
J9840	J984
K3190	K319
K5500	K550
K6310	K631
K7200	K720
K7210	K721
K7290	K729
M1990	M199
Q2780	Q278
Q2820	Q282
Q2830	Q283
R5800	R58
R97	R99

Appendix C - Geographic Codes

Alabama Alaska Arizona Arkansas California Colorado Connecticut Delaware District of Columbia Florida Georgia Hawaii Idaho	AL AK AZ AR CA CT DE DC FL GA HI ID
Illinois	IL
Indiana	IN
Iowa Kansas	IA KS
Kentucky	KY
Louisiana	LA
Maine	ME
Maryland	MD
Massachusetts	MA
Michigan	ΜI
Minnesota	MN
Mississippi	MS
Missouri	MO
Montana	MT
Nebraska	NE
Nevada	NV
New Hampshire	NH
New Jersey	NJ
New Mexico	NM
New York	NY
North Carolina	NC
North Dakota	ND
Ohio	OH
Oklahoma	OK
Oregon	OR
Pennsylvania	PA

Puerto Rico	PR	
Rhode Island	RI	
South Carolina	SC	
South Dakota	SD	
Tennessee	TN	
Texas	TX	
Utah	UT	
Vermont	VT	
Virginia	VA	
Virgin Islands	VI	
Washington	WA	
West Virginia	WV	
Wisconsin	WI	
Wyoming	WY	
Territories and Outlying Areas		

American Samoa AS Federated States of FΜ

Micronesia

GU Guam Marshall Islands MH Northern Mariana MP

Islands

PW Palau Puerto Rico PR Virgin Islands (US) VI

US Minor Outlying Islands UM*

Baker Island Howland Island Jarvis Island Johnston Atoll Kingman Reef Midway Islands Navassa Island Palmyra Atoll

Wake Island

*Not recognized as a valid USPS State abbreviation

Appendix D - Standard Abbreviations and Symbols

When an abbreviation is reported on the certificate, refer to this list to determine what the abbreviation represents. **If an abbreviation represents more than one term, determine the correct abbreviation by using other information on the certificate.** If no determination can be made, use abbreviation for first term listed.

A2GDM class A2 gestational diabetes mellitus

AAA abdominal aortic aneurysm
AAS aortic arch syndrome
AAT alpha-antitrypsin
AAV AIDS-associated virus

AB abdomen; abortion; asthmatic bronchitis

ABD abdomen

ABE acute bacterial endocarditis acute brain syndrome

ACA adenocarcinoma

ACD arteriosclerotic coronary disease

ACH adrenal cortical hormone
ACT acute coronary thrombosis
ACTH adrenocorticotrophic hormone

ACVD arteriosclerotic cardiovascular disease ADEM acute disseminated encephalomyelitis

ADH antidiuretic hormone

ADS antibody deficiency syndrome

AEG air encephalogram

AF auricular or atrial fibrillation; acid fast

AFB acid-fast bacillus AGG agammaglobulinemia

AGL acute granulocytic leukemia AGN acute glomerulonephritis AGS adrenogenital syndrome

AHA acquired hemolytic anemia; autoimmune hemolytic anemia

AHD arteriosclerotic heart disease

AHHD arteriosclerotic hypertensive heart disease

AHG anti-hemophilic globulin deficiency
AHLE acute hemorrhagic leukoencephalitis
AI aortic insufficiency; additional information
AIDS acquired immunodeficiency syndrome

AKA above knee amputation AKI acute kidney injury

ALC alcoholism

ALL acute lymphocytic leukemia

ALS amyotrophic lateral sclerosis

AMA advanced maternal age; against medical advice; antimitochondrial antibody(ies)

AMI acute myocardial infarction
AML acute myelocytic leukemia
ANS arteriolonephrosclerosis
AOD arterial occlusive disease
AODM adult onset diabetes mellitus

AOM acute otitis media

AP angina pectoris; anterior and posterior repair; artificial pneumothorax; anterior

pituitary

A&P anterior and posterior repair

APC auricular premature contraction; acetylsalicylic acid, acetophenetidin, and

caffeine

APE acute pulmonary edema; anterior pituitary extract

APH antepartum hemorrhage AR aortic regurgitation ARC AIDS-related complex

ARDS adult respiratory distress syndrome

ARF acute respiratory failure; acute renal failure

ARM artificial rupture of membranes

ARV AIDS-related virus

ARVD arrhythmogenic right ventricular dysplasia
AS arteriosclerotic; arteriosclerosis; aortic stenosis

ASA acetylsalicylic acid (aspirin) ASAD arteriosclerotic artery disease

ASCAD arteriosclerotic coronary artery disease

ASCD arteriosclerotic coronary disease

ASCHD arteriosclerotic coronary heart disease
ASCRD arteriosclerotic cardiorenal disease
ASCVA arteriosclerotic cerebrovascular accident
ASCVD arteriosclerotic cardiovascular disease
ASCVR arteriosclerotic cardiovascular renal disease
ASCVRD arteriosclerotic cardiovascular renal disease

ASD atrial septal defect

ASDHD arteriosclerotic decompensated heart disease
ASHCVD arteriosclerotic hypertensive cardiovascular disease
ASHD arteriosclerotic heart disease; atrioseptal heart defect

ASHHD arteriosclerotic hypertensive heart disease ASHVD arteriosclerotic hypertensive vascular disease

ASO arteriosclerosis obliterans

ASPVD arteriosclerotic peripheral vascular disease

ASVD arteriosclerotic vascular disease

ASVH(D) arteriosclerotic vascular heart disease

AT atherosclerosis; atherosclerotic; atrial tachycardia; antithrombin

ATC all-terrain cycle

ATN acute tubular necrosis

ATS arteriosclerosis

ATSHD arteriosclerotic heart disease

ATV all-terrain vehicle

AUL acute undifferentiated leukemia

AV arteriovenous; atrioventricular; aortic valve

AVF arterio-ventricular fibrillation; arteriovenous fistula

AVH acute viral hepatitis

AVNRT atrioventricular nodal re-entrant tachycardia

AVP aortic valve prosthesis
AVR aortic valve replacement

AVRT atrioventricular nodal re-entrant tachycardia

AWMI anterior wall myocardial infarction

AZT azidothymidine

BA basilar artery; basilar arteriogram; bronchial asthma

B&B bronchoscopy and biopsy BBB bundle branch block B&C biopsy and cauterization BCE basal cell epithelioma

BE barium enema

BEH benign essential hypertension

BGL Bartholin gland

BKA below knee amputation

BL bladder; bucolingual; blood loss; Burkitt lymphoma

BMR basal metabolism rate
BNA bladder neck adhesions
BNO bladder neck obstruction

BOMSA bilateral otitis media serous acute bilateral otitis media serous chronic

BOW 'bag of water' (membrane)

B/P, BP blood pressure

BPH benign prostate hypertrophy

BSA body surface area

BSO bilateral salpingo-oophorectomy
BSP Bromosulfaphthalein (test)
BTL bilateral tubal ligation

BUN blood, urea, and nitrogen test

BVL bilateral vas ligation

B&W Baldy-Webster suspension (uterine)

BX biopsy

BX CX biopsy cervix

Ca cancer

CA cancer; cardiac arrest; carotid arteriogram

CABG coronary artery bypass graft CABS coronary artery bypass surgery

CAD coronary artery disease CAG chronic atrophic gastritis

CAO coronary artery occlusion; chronic airway obstruction

CAS cerebral arteriosclerosis

CASCVD chronic arteriosclerotic cardiovascular disease

CASHD chronic arteriosclerotic heart disease CAT computerized axial tomography

CB chronic bronchitis
CBC complete blood count

CBD common bile duct; chronic brain disease

CBS chronic brain syndrome CCF chronic congestive failure

CCI chronic cardiac or coronary insufficiency

CF congestive failure; cystic fibrosis; Christmas factor (PTC)

CFT chronic follicular tonsillitis
CGL chronic granulocytic leukemia
CGN chronic glomerulonephritis
CHA congenital hypoplastic anemia

CHB complete heart block

CHD congestive heart disease; coronary heart disease; congenital heart disease;

Chediak-Higaski Disease

CHF congestive heart failure

C2H5OH ethyl alcohol

CI cardiac insufficiency; cerebral infarction

CID cytomegalic inclusiondisease

CIS carcinoma in situ

CJD Creutzfeldt-Jakob Disease

CLD chronic lung disease; chronic liver disease

CLL chronic lymphatic leukemia; chronic lymphocytic leukemia

CMID cytomegalic inclusion disease
CML chronic myelocytic leukemia
CMM cutaneous malignant melanoma

CMV cytomegalic virus

CNHD congenital nonspherocytic hemolytic disease

CNS central nervous system

CO carbon monoxide

COAD chronic obstructive airway disease

CO2 carbon dioxide

COBE chronic obstructive bullous emphysema

COBS chronic organic brain syndrome COFS cerebro-oculo-facio-skeletal

COOMBS test for Rh sensitivity

COLD chronic obstructive lung disease

COPD chronic obstructive pulmonary disease COPE chronic obstructive pulmonary emphysema

CP cerebral palsy; cor pulmonale C&P cystoscopy and pyelography CPB cardiopulmonary bypass CPC chronic passive congestion

CPD cephalopelvic disproportion; contagious pustular dermatitis

CPE chronic pulmonary emphysema

CRD chronic renal disease

CREST calcinosis cutis, Raynaud phenomenon, sclerodactyly, and telangiectasis

CRF cardiorespiratory failure; chronic renal failure

CRST calcinosis cutis, Raynaud phenomenon, sclerodactyly, and telangiectasis

CS coronary sclerosis; cesarean section; cerebro-spinal

CSF cerebral spinal fluid

CSH chronic subdural hematoma CSM cerebrospinal meningitis

CT computer tomography; cerebral thrombosis; coronary thrombosis

CTD congenital thymic dysplasia

CU cause unknown

CUC chronic ulcerative colitis

CUP cystoscopy, urogram, pyelogram (retro)

CUR cystocele, urethrocele, rectocele CV cardiovascular; cerebrovascular

CVA cerebrovascular accident
CV accident cerebral vascular accident
CVD cardiovascular disease
CVHD cardiovascular heart disease

CVI cardiovascular insufficiency; cerebrovascular insufficiency

CVRD cardiovascular renal disease CWP coalworker pneumoconiosis

CX cervix

DA degenerative arthritis
DBI phenformin hydrochloride
D&C dilation and curettage
DCR dacrocystorhinostomy

D&D drilling and drainage; debridement and dressing

D&E dilation and evacuation
DFU dead fetus in utero

DIC disseminated intravascular coagulation

DILD diffuse infiltrative lung disease

DIP distal interphalangeal joint; desquamative interstitial pneumonia

DJD degenerative joint disease

DM diabetes mellitus

DMT dimethyltriptamine DOA dead on arrival

DOPS diffuse obstructive pulmonary syndrome diphtheria, pertussis, tetanus vaccine

DR diabetic retinopathy
DS Down syndrome

DT due to; delirium tremens D/T due to; delirium tremens

DU diagnosis unknown; duodenal ulcer DUB dysfunctional uterine bleeding

DUI driving under influence
DVT deep vein thrombosis
DWI driving while intoxicated
DX dislocation; diagnosis; disease

EBV Epstein-Barr virus

ECCE extracapsular cataract extraction

ECG electrocardiogram E coli Escherichia coli

ECT electric convulsive therapy
EDC expected date of confinement
EEE Eastern equine encephalitis
EEG electroencephalogram
EFE endocardial fibroelastosis
EGL eosinophilic granuloma of lung

EH enlarged heart; essential hypertension

EIOA excessive intake of alcohol EKC epidemic keratoconjunctivitis

EKG electrocardiogram
EKP epikeratoprosthesis
ELF elective low forceps
EMC encephalomyocarditis

EMD electromechanical dissociation

EMF endomyocardial fibrosis

EMG electromyogram
EN erythema nodosum
ENT ear, nose, and throat
EP ectopic pregnancy
ER emergency room

ERS evacuation of retained secundines

ESRD end-stage renal disease EST electric shock therapy

ETOH ethyl alcohol

EUA exam under anesthesia

EWB estrogen withdrawal bleeding

FB foreign body

FBS fasting blood sugar Fe symbol for iron

FGD fatal granulomatous disease

FHS fetal heart sounds FHT fetal heart tone

FLSA follicular lymphosarcoma FME full-mouth extraction

FS frozen section; fracture site

FT full term

FTA fluorescent treponemal antibody test

FTD fronto-temporal dementia

5FU fluorouracil

FUB functional uterine bleeding

FULG fulguration

FUO fever unknown origin

FX fracture

FYI for your information

GAS generalized arteriosclerosis

GB gallbladder; Guillain-Barre (syndrome)

GC gonococcus; gonorrhea; general circulation (systemic)

GE gastroesophageal

GEN generalized

GERD gastroesophageal reflux disease

GI gastrointestinal

GIB gastrointestinal bleeding

GIST gastrointestinal stromal tumor

GIT gastrointestinal tract

GMSD grand mal seizure disorder

GOK God only knows GSW gunshot wound

GTT glucose tolerance test

Gtt drop

GU genitourinary; gastric ulcer GVHR graft-versus-host reaction

GYN gynecology HA headache

HAA hepatitis-associated antigen

HASCVD hypertensive arteriosclerotic cardiovascular disease hypertensive arteriosclerotic cardiovascular renal disease

HASHD hypertensive arteriosclerotic heart disease

HBP high blood pressure HC Huntington chorea

HCAP health care associated pneumonia

HCPS Hantivirus (cardio) pulmonary syndrome, Hantavirus cardiopulmonary syndrome

HCT hematocrit

HCVD hypertensive cardiovascular disease

HCVRD hypertensive cardiovascular renal disease

HD Hodgkin disease; heart disease HDN hemolytic disease of newborn HDS herniated disc syndrome

HEM hemorrhage

HF heart failure; hay fever

HGB; Hgb hemoglobin

HHD hypertensive heart disease
HIV human immunodeficiency virus
HMD hyaline membrane disease

HN2 nitrogen mustard

HNP herniated nucleus pulposus

H/O history of HPN hypertension

HPS Hantavirus pulmonary syndrome

HPVD hypertensive pulmonary vascular disease

HRE high-resolution electrocardiology HS herpes simplex; Hurler syndrome

HSV herpes simplex virus

HTLV human T-cell lymphotropic virus HTLV human T-cell lymphotropic

III/LAV virus-III/lymphadenopathy- associated virus

HTLV-3 human T-cell lymphotropic virus-III HTLV-III human T-cell lymphotropic virus-III

HTN hypertension

HVD hypertensive vascular disease

Hx history of

IADH inappropriate antidiuretic hormone

IASD interatrial septal defect

ICCE intracapsular cataract extraction ICD intrauterine contraceptive device

I&D incision and drainage
ID incision and drainage
IDA iron deficiency anemia
IDD insulin-dependent diabetes
IDDI insulin-dependent diabetes

IDDM insulin-dependent diabetes mellitus

IGA immunoglobin A

IHD ischemic heart disease

IHSS idiopathic hypertrophic subaortic stenosis idiopathic infantile arterial calcification

ILD ischemic leg disease

IM intramuscular; intramedullary; infectious mononucleosis

IMPP intermittent positive pressure INAD infantile neuroaxonal dystrophy

INC incomplete

INE infantile necrotizing encephalomyelopathy INF infection; infected; infantile; infarction

INH isoniazid; inhalation

INS idiopathic nephrotic syndrome IRDM insulin resistant diabetes mellitus IRHD inactive rheumatic heart disease

IRIS immune reconstitution inflammatory syndrome

ISD interatrial septal defect

ITP idiopathic thrombocytopenic purpura

IU intrauterine

IUCD intrauterine contraceptive device

IUD intrauterine device (contraceptive); intrauterine death

IUP intrauterine pregnancy
IV intervenous; intravenous

IVC intravenous cholangiography; inferior vena cava

IVCC intravascular consumption coagulopathy

IVD intervertebral disc

IVH intraventricular hemorrhage
IVP intravenous pyelogram
IVSD intraventricular septal defect
IVU intravenous urethrography

IWMI inferior wall myocardial infarction JAA juxtaposition of atrial appendage

JBE Japanese B encephalitis
KFS Klippel-Feil syndrome
KS Klinefelter syndrome
KUB kidney, ureter, bladder

K-W Kimmelstiel-Wilson disease or syndrome

LAP laparotomy

LAV lymphadenopathy-associated virus

LAV/HTLV-III lymphadenopathy-associated virus/human T-cell lymphotrophic virus-III

LBBB left bundle branch block LBNA lysis bladder neck adhesions

LBW low birth weight

LBWI low birth weight infant LCA left coronary artery LDH lactic dehydrogenase

LE lupus erythematosus; lower extremity; left eye

LKS liver, kidney, spleen

LL lower lobe
LLL left lower lobe
LLQ lower left quadrant

LMA left mentoanterior (position of fetus)
LML left middle lobe; left mesiolateral
LMCAT left middle cerebral artery thrombosis

LML left mesiolateral; left mediolateral (episiotomy)

LMP last menstrual period; left mento-posterior (position of fetus)

LN lupus nephritis LOA left occipitoanterior

LOMCS left otitis media chronic serous

LP lumbar puncture

LRI lower respiratory infection
LS lumbosacral; lymphosarcoma
LSD lysergic acid diethylamide
LSK liver, spleen, kidney
LUL left upper lobe
LUQ left upper quadrant

LV left ventricle

LVF left ventricular failure
LVH left ventricular hypertrophy
MAC mycobacterium avium complex
MAI mycobacterium avium intracellulare

MAL malignant

MBAI mycobacterium avium intracellulare

MBD minimal brain damage

MCA metastatic cancer; middle cerebral artery

MD muscular dystrophy; manic depressive; myocardial damage

MDA methylene dioxyamphetamine MEA multiple endocrine adenomatosis

MF myocardial failure; myocardial fibrosis; mycosis fungoides

MGN membranous glomerulonephritis

MHN massive hepatic necrosis

MI myocardial infarction; mitral insufficiency MPC meperidine, promethazine, chlorpromazine

MRS methicillin resistant staphylococcal

MRSA methicillin resistant staphylococcal aureus MRSAU methicillin resistant staphylococcal aureus

MS multiple sclerosis; mitral stenosis

MSOF multi-system organ failure

MT malignant teratoma

MUA myelogram

MVP mitral valve prolapse

MVR mitral valve regurgitation; mitral valve replacement

NACD no anatomical cause of death NAFLD nonalcoholic fatty liver disease NCA neurocirculatory asthenia NDI nephrogenic diabetes insipidus

NEG negative

NFI no further information
NFTD normal full-term delivery

NG nasogastric

NH3 symbol for ammonia

NIDD non-insulin-dependent diabetes NIDDI non-insulin-dependent diabetes

NIDDM non-insulin-dependent diabetes mellitus NSTEMI non-ST-elevation myocardial infarction

N&V nausea and vomiting NVD nausea, vomiting, diarrhea

OA osteoarthritis

OAD obstructive airway disease

OB obstetrical

OBS organic brain syndrome OBST obstructive; obstetrical

OD overdose; oculus dexter (right eye); occupational disease

OHD organic heart disease
OLT orthotopic liver transplant

OM otitis media

OMI old myocardial infarction
OMS organic mental syndrome
OPCA olivopontocerebellar atrophy
ORIF open reduction, internal fixation

OS oculus sinister (left eye); occipitosacral (fetal position)

OT occupational therapy; old TB

OU oculus uterque (each eye); both eyes

PA pernicious anemia; paralysis agitans; pulmonary artery; peripheral

arteriosclerosis

PAC premature auricular contraction; phenacetin, aspirin, caffeine

PAF paroxysmal auricular fibrillation

PAOD peripheral arterial occlusive disease; peripheral arteriosclerosis occlusive disease

PAP primary atypical pneumonia PAS pulmonary artery stenosis

PAT pregnancy at term; paroxysmal auricular tachycardia

Pb chemical symbol for lead

PCD polycystic disease

PCF passive congestive failure

PCP pentachlorophenol; pneumocystis carinii pneumonia

PCT porphyria cutanea tarda

PCV polycythemia vera PDA patent ductus arteriosus

PE pulmonary embolism; pleural effusion; pulmonary edema

PEG percutaneous endoscopic gastrostomy; pneumoencephalography

PEGT percutaneous endoscopic gastrostomy tube

PET pre-eclamptic toxemia PG pregnant; prostaglandin PGH pituitary growth hormone

PH past history; prostatic hypertrophy; pulmonary hypertension

PI pulmonary infarction

PID pelvic inflammatory disease; prolapsed intervertebral disc

PIE pulmonary interstitial emphysema PIP proximal interphalangeal joint

PKU phenylketonuria

PMD progressive muscular dystrophy

PMI posterior myocardial infarction; point of maximum impulse

PML progressive multifocal leukoencephalopathy
PN pneumonia; periarteritis nodosa; pyelonephritis

PO postoperative; by mouth POC product of conception POE point (or portal) of entry

POSS possible; possibly

PP postpartum

PPD purified protein derivative test for tuberculosis

PPH postpartum hemorrhage

PPLO pleuropneumonia-like organism

PPROM preterm premature rupture of membranes

PPS postpump syndrome

PPT precipitated; prolonged prothrombin time

PREM prematurity PROB probably

PROM premature rupture of membranes

PSVT paroxysmal supraventricular tachycardia

PT paroxysmal tachycardia; pneumothorax; prothrombin time

PTA persistent truncus arteriosus

PTC plasma thromboplastin component

PTCA percutaneous transluminal coronary angioplasty PTLA percutaneous transluminal laser angioplasty

PU peptic ulcer

PUD peptic ulcer disease; pulmonary disease

PUO pyrexia of unknown origin P&V pyloroplasty and vagotomy

PVC premature ventricular contraction

PVD peripheral vascular disease; pulmonary vascular disease

PVI peripheral vascular insufficiency PVL periventricular leukomalacia

PVT paroxysmal ventricular tachycardia

PVS premature ventricular systole (contraction)

PWI posterior wall infarction

PWMI posterior wall myocardial infarction

PX pneumothorax

R right

RA rheumatoid arthritis; right atrium; right auricle

RAAA ruptured abdominal aortic aneurysm

RAD rheumatoid arthritis disease; radiation absorbed dose

RAI radioactive iodine

RBBB right bundle branch block

RBC red blood cells

RCA right coronary artery RCS reticulum cell sarcoma

RD Raynaud disease; respiratory disease

RDS respiratory distress syndrome

RE regional enteritis REG radioencephalogram

RESP respiratory

RHD rheumatic heart disease
RLF retrolental fibroplasia
RLL right lower lobe

RLQ right lower quadrant

RMCA right middle cerebral artery

RMCAT right middle cerebral artery thrombosis

RML right middle lobe

RMLE right mediolateral episiotomy

RNA ribonucleic acid

RND radical neck dissection

R/O rule out

RSA reticulum cell sarcoma RSR regular sinus rhythm

Rt right

RT recreational therapy; right
RTA renal tubular acidosis
RUL right upper lobe
RUQ right upper quadrant

RV right ventricle

RVH right ventricular hypertrophy

RVT renal vein thrombosis

RX drugs or other therapy or treatment

SA sarcoma; secondary anemia

SACD subacute combined degeneration SARS severe acute respiratory syndrome SBE subacute bacterial endocarditis

SBO small bowel obstruction

SBP spontaneous bacterial peritonitis

SC sickle cell

SCC squamous cell carcinoma

SCI subcoma insulin; spinal cord injury

SD spontaneous delivery; septal defect; sudden death

SDAT senile dementia Alzheimer type

SDII sudden death in infancy SDS sudden death syndrome

SEPT septicemia SF scarlet fever

SGA small for gestational age

SH serum hepatitis SI saline injection

SIADH syndrome of inappropriate antidiuretic hormone

SICD sudden infant crib death SID sudden infant death

SIDS sudden infant death syndrome

SIRS systemic inflammatory response syndrome

SLC short leg cast

SLE systemic lupus erythematosus; Saint Louis encephalitis

SMR submucous resection
SNB scalene node biopsy
SO or S&O salpingo-oophorectomy
SOB shortness of breath
SOM secretory otitis media

SOR suppurative otitis, recurrent

S/P status post

SPD sociopathic personality disturbance

SPP suprapubic prostatectomy

SQ subcutaneous

S/R schizophrenic reaction; sinus rhythm S/p P/T schizophrenic reaction, paranoid type

SSE soapsuds enema

SSKI saturated solution potassium iodide SSPE subacute sclerosing panencephalitis STAPH staphylococcus

STB stillborn

STREP streptococcus; streptococcus STS serological test for syphilis STSG split thickness skin graft **SUBQ** subcutaneous

SUD sudden unexpected death

SUDI sudden unexplained death of an infant

SUID sudden unexpected infant death

superior vena cava SVC

SVD spontaneous vaginal delivery SVT superventricular tachycardia

Sx symptoms SY syndrome

T&A tonsillectomy and adenoidectomy total abdominal hysterectomy TAH tendon achilles lengthening TAL

triacetyloleandomycin (antibiotic); thromboangiitis obliterans TAO

TAPVR total anomalous pulmonary venous return thrombocytopenia absent radius (syndrome) TAR

TAT tetanus anti-toxin

TB tuberculosis; tracheobronchitis

TBC, Tbc tuberculosis

TCI transient cerebral ischemia TEF tracheoesophageal fistula

TF tetralogy of Fallot

TGV transposition great vessels

THA total hip arthroplasty ΤI tricuspid insufficiency TIA transient ischemic attack TIE transient ischemic episode

TL tubal ligation

TM tympanic membrane TOA tubo-ovarian abscess

TP thrombocytopenic purpura

TR tricuspid regurgitation, transfusion reaction

TSD Tay-Sachs disease

TTP thrombotic thrombocytopenic purpura

TUI transurethral incision

transurethral resection (NOS) (prostate) TUR **TURP** transurethral resection of prostate TVP

total anomalous venous return

UC ulcerative colitis UGI upper gastrointestinal

upper lobe UL UNK unknown UP ureteropelvic

UPJ ureteropelvic junction **URI** upper respiratory infection UTI urinary tract infection

VAMP vincristine, amethopterine, 6-mercaptopurine, and prednisone

VB vinblastine VC vincristine VD venereal disease

VDRL venereal disease research lab

VEE Venezuelan equine encephalomyelitis

VF ventricular fibrillation

vaginal hysterectomy; viral hepatitis VH

٧L vas ligation VM viomycin

V&P vagotomy and pyloroplasty

VPC, VPCS ventricular premature contractions

VR valve replacement

VSD ventricular septal defect VT ventricular tachycardia

WBC white blood cell WC whooping cough

Western encephalomyelitis WE

W/O without

WPW Wolfe-Parkinson-White syndrome

YF yellow fever

Zollinger-Ellison (syndrome) ZE

minute 11 second(s) less than < greater than decreased

increased; elevated

1 c s 00 with without

secondary to 11

00 secondary to 11 to

Appendix E - Synonymous Sites/Terms

When a condition of a stated anatomical site is indexed in Volume 3, code condition of stated site as indexed. If stated site is not indexed, code condition of synonymous site.

Alimentary canal	Gastrointestinal tract	
Body	Torso, trunk	
Brain	Anterior fossa, basal ganglion, central nervous system, cerebral, cerebrum, frontal, occipital, parietal, pons, posterior fossa, prefrontal, temporal, III and IV ventricle NOTE: Do not use brain when ICD provides for CNS under the reported condition.	
Cardiac	Heart	
Chest	Thorax	
Geriatric	Senile	
Greater sac	Peritoneum	
Hepatic	Liver	
Hepatocellular	Liver	
Intestine	Bowel, colon	
Kidney	Renal	
Larynx	Epiglottis, subglottis, supraglottis, vocal cords	
Lesser sac	Peritoneum	
Nasopharynx, pharynx	Throat	
Pulmonary	Lung	
Right\left hemispheric	Code brain	
Hemispheric NOS	Do not assume brain	
Right\left ventricle	Heart	
Third\fourth ventricle	Brain	
LLL, LUL, RLL, RML, RUL	Lobes of the lungs when reported with lobectomy, pneumonia, etc.	

Appendix F - Invalid and Substitute Codes

The following categories are invalid for underlying cause coding in the United States registration areas. Substitute code(s) for use in underlying cause coding appears to the right.

Use the substitute codes when conditions classifiable to the following codes are reported:

Invalid Codes Substitute Codes When conditions classifications Classifications Codes Substitute Codes		
Ilivaliu Coues	Substitute Codes	
A150-A153	A162	
A154	A163	
A155	A164	
A156	A165	
A157	A167	
A158	A168	
A159	A169	
A160-A161	A162	
B95-B97 Code the disease(s) classified to other chapters modified by the organism. Do not enter a code for the organism.		
F70 F70 (3-characters only		
F71	F71 (3-characters only)	
F72	F72 (3-characters only)	
F73	F73 (3-characters only)	
F78	F78 (3-characters only)	
F79	F79 (3-characters only)	
I151-I158 -	R99	
I23	I21 or I22	

I240	I21 or I22	
I252	I258	
I65-I66	I63	
O08	O00 - O07	
O80	O95	
O81-O84	O759	
P95	P969	
R69	R95-R99	

Appendix G - Codes for Special Purposes (U00-U99)

Provisional assignment of new codes (U00-U99)

1. Terrorism Classification (*U01-*U03)

NCHS has developed a set of new codes within the framework of the ICD that will allow the identification of deaths from terrorism reported on death certificates through the National Vital Statistics System. Terrorism-related ICD-10 codes for mortality have been assigned to the "U" category which has been designated by WHO for use by individual countries. The asterisk preceding the alphanumeric code indicates the code was introduced by the United States and is not officially part of the ICD. To classify a death as terrorist-related, it is necessary for the incident to be designated as such by the Federal Bureau of Investigation (FBI). Neither a medical examiner nor a coroner who would be completing/certifying the death certificate, nor the nosologist coding the death certificate would determine that an incident is an act of terrorism. If an incident or event is confirmed by the FBI as terrorism, it may be so described on the certificate. If the incident is confirmed as terrorism after the death certificate is completed, the certificate can be recoded at a later date.

Not to be used unless notified by NCHS

Tabular List

Assault (homicide)

*U01-*U02

***U01** Terrorism

Includes: assault-related injuries resulting from the unlawful use of force or violence against persons or property to intimidate or coerce a Government, the civilian population, or any segment thereof, in furtherance of political or social objectives

***U01.0** Terrorism involving explosion of marine weapons

Depth-charge
Marine mine
Mine NOS, at sea or in harbor
Sea-based artillery shell
Torpedo
Underwater blast

*U01.1 Terrorism involving destruction of aircraft

Includes: aircraft used as a weapon

Aircraft:

- burned
- exploded
- shot down

Crushed by falling aircraft

***U01.2** Terrorism involving other explosives and fragments

Antipersonnel bomb (fragments) Blast NOS Explosion (of):

- NOS
- artillery shell
- breech-block
- cannon block
- mortar bomb
- munitions being used in terrorism
- own weapons

Fragments from:

- artillery shell
- bomb
- grenade
- guided missile
- land-mine
- rocket
- shell
- shrapnel

Mine NOS

*U01.3 Terrorism involving fires, conflagration and hot substances

Asphyxia originating from fire caused directly
Burns by fire-producing device or indirectly
Other injury

by any conventional weapon

Petrol bomb

Collapse of Fall from

Falling from burning build

Hit by object Jump from burning building or structure

Conflagration

Fire Melting Smoldering

of fittings or furniture

*U01.4 Terrorism involving firearms

Bullet

- carbine
- machine gun
- pistol
- rifle
- rubber (rifle)

Pellets (shotgun)

*U01.5 Terrorism involving nuclear weapons

Blast effects

Exposure to ionizing radiation from nuclear weapon Fireball effects

Heat

Other direct and secondary effects of nuclear weapons

*U01.6 Terrorism involving biological weapons

Anthrax Cholera Smallpox

***U01.7** Terrorism involving chemical weapons

Gases, fumes and chemicals:

- Hydrogen cyanide
- Phosgene
- Sarin

***U01.8** Terrorism, other specified

Lasers

Battle wounds

Drowned in terrorist operations NOS Piercing or stabbing object injuries

***U01.9** Terrorism, unspecified

***U02** Sequelae of terrorism

Intentional self-harm (suicide)

*U03

***U03** Terrorism

*U03.0 Terrorism involving explosions and fragments

Includes: destruction of aircraft used as a weapon

Aircraft:

- burned
- exploded
- shot down

Antipersonnel bomb (fragments)

Blast NOS

Explosion (of):

- NOS
- artillery shell
- breech-block
- cannon block
- mortar bomb
- munitions being used in terrorism
- own weapons

Fragments from:

- artillery shell
- bomb
- grenade

- guided missile
- land-mine
- rocket
- shell
- shrapnel

Mine NOS

***U03.9** Terrorism by other and unspecified means

SECTION II – External causes of injury

Air

- blast in terrorism U01.2

Asphyxia, asphyxiation

- by
- - chemical in terrorism U01.7
- - fumes in terrorism (chemical weapons) U01.7
- - gas (see also Table of drugs and chemicals)
- - in terrorism (chemical weapons) U01.7
- from
- - fire (see also Exposure, fire)
- - in terrorism U01.3

Bayonet wound

- in
- - terrorism U01.8

Blast (air) in terrorism U01.2

- from nuclear explosion U01.5
- underwater U01.0

Burn, burned, burning (by) (from) (on)

- chemical (external) (internal)
- - in terrorism (chemical weapons) U01.7
- in terrorism (from fire-producing device) NEC U01.3
- - nuclear explosion U01.5
- - petrol bomb U01.3

Casualty (not due to war) NEC

- terrorism U01.9

Collapse

- building
- - burning (uncontrolled fire)
- - in terrorism U01.3
- structure
- - burning (uncontrolled fire)
- - in terrorism U01.3

Crash

- aircraft (powered)
- - in terrorism U01.1

Crushed

- by, in
- - falling
- - aircraft

- - - - in terrorism U01.1

Cut, cutting (any part of body) (by) (see also Contact, with, by object or machine)

- terrorism U01.8

Drowning

- in
- - terrorism U01.8

Effect(s) (adverse) of

- nuclear explosion or weapon in terrorism (blast) (direct) (fireball) (heat) (radiation) (secondary) U01.5

Explosion (in) (of) (on) (with secondary fire)

- terrorism U01.2

Exposure to

- fire (with exposure to smoke or fumes or causing burns, or secondary explosion)
- - in, of, on, starting in
- - terrorism (by fire-producing device) U01.3
- - - fittings or furniture (burning building) (uncontrolled fire) U01.3
- - - from nuclear explosion U01.5

Fall, falling

- from, off
- - building
- - burning (uncontrolled fire)
- - - in terrorism U01.3
- - structure NEC
- - burning (uncontrolled fire)
- - - in terrorism U01.3

Fireball effects from nuclear explosion in terrorism U01.5 Heat (effects of) (excessive)

- from
- - nuclear explosion in terrorism U01.5

Infection, infected (opportunistic)

- coronavirus NEC
- - severe acute respiratory syndrome (SARS) U04.9

Injury, injured NEC

- by, caused by, from
- - terrorism see Terrorism
- due to
- - terrorism see Terrorism

Jumped, jumping

- from
- - building (*see also* Jumped, from, high place)
- - burning (uncontrolled fire)
- - - in terrorism U01.3
- - structure (see also Jumped, from, high place)
- - burning (uncontrolled fire)
- - - in terrorism U01.3

Poisoning (by) (*see also* Table of drugs and chemicals)

- in terrorism (chemical weapons) U01.7

Radiation (exposure to)

- in
- - terrorism (from or following nuclear explosion) (direct) (secondary) U01.5
- - laser(s) U01.8
- laser(s)
- - in terrorism U01.8

Sequelae (of)

- in terrorism U02

Shooting, shot (*see also* Discharge, by type of firearm)

- in terrorism U01.4

Struck by

- bullet (see also Discharge, by type of firearm)
- - in terrorism U01.4
- missile
- - in terrorism see Terrorism, missile
- object
- - falling
- - from, in, on
- - - building
- - - burning (uncontrolled fire)
- ---- in terrorism U01.3

Suicide, suicidal (attempted) (by)

- explosive(s) (material)
- - in terrorism U03.0
- in terrorism U03.9

Terrorism (by) (in) (injury) (involving) U01.9

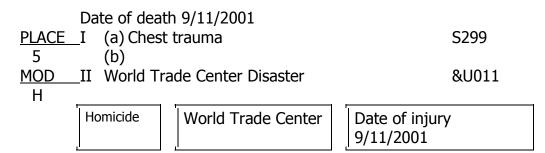
- air blast U01.2
- aircraft burned, destroyed, exploded, shot down U01.1
- - used as a weapon U01.1
- anthrax U01.6
- asphyxia from
- - chemical (weapons) U01.7
- - fire, conflagration (caused by fire-producing device) U01.3
- - from nuclear explosion U01.5
- - gas or fumes U01.7
- bayonet U01.8
- biological agents (weapons) U01.6
- blast (air) (effects) U01.2
- - from nuclear explosion U01.5
- - underwater U01.0
- bomb (antipersonnel) (mortar) (explosion) (fragments) U01.2
- - petrol U01.3
- bullet(s) (from carbine, machine gun, pistol, rifle, rubber (rifle), shotgun) U01.4
- burn from
- - chemical U01.7
- - fire, conflagration (caused by fire-producing device) U01.3
- - from nuclear explosion U01.5
- - gas U01.7
- burning aircraft U01.1
- chemical (weapons) U01.7
- cholera U01.6
- conflagration U01.3
- crushed by falling aircraft U01.1
- depth-charge U01.0
- destruction of aircraft U01.1
- disability as sequelae one year or more after injury U02
- drowning U01.8
- effect (direct) (secondary) of nuclear weapon U01.5
- - seguelae U02

- explosion (artillery shell) (breech-block) (cannon block) U01.2
- - aircraft U01.1
- - bomb (antipersonnel) (mortar) U01.2
- - nuclear (atom) (hydrogen) U01.5
- - depth-charge U01.0
- - grenade U01.2
- - injury by fragments (from) U01.2
- - land-mine U01.2
- - marine weapon(s) U01.0
- - mine (land) U01.2
- - at sea or in harbor U01.0
- - marine U01.0
- - missile (explosive) (guided) NEC U01.2
- - munitions (dump) (factory) U01.2
- - nuclear (weapon) U01.5
- - other direct and secondary effects of U01.5
- - own weapons U01.2
- - sea-based artillery shell U01.0
- - torpedo U01.0
- exposure to ionizing radiation from nuclear explosion U01.5
- falling aircraft U01.1
- fire or fire-producing device U01.3
- firearms U01.4
- fireball effects from nuclear explosion U01.5
- fragments from artillery shell, bomb NEC, grenade, guided missile, land-mine, rocket, shell, shrapnel U01.2
- gas or fumes U01.7
- grenade (explosion) (fragments) U01.2
- guided missile (explosion) (fragments) U01.2
- - nuclear U01.5
- heat from nuclear explosion U01.5
- hot substances U01.3
- hydrogen cyanide U01.7
- land-mine (explosion) (fragments) U01.2
- laser(s) U01.8
- late effect (of) U02
- lewisite U01.7
- lung irritant (chemical) (fumes) (gas) U01.7
- marine mine U01.0
- mine U01.2
- - at sea U01.0
- - in harbor U01.0
- - land (explosion) (fragments) U01.2
- - marine U01.0
- missile (explosion) (fragments) (guided) U01.2
- - marine U01.0
- - nuclear U01.5
- mortar bomb (explosion) (fragments) U01.2
- mustard gas U01.7
- nerve gas U01.7
- nuclear weapons U01.5
- pellets (shotgun) U01.4
- petrol bomb U01.3

- piercing object U01.8
- phosgene U01.7
- poisoning (chemical) (fumes) (gas) U01.7
- radiation, ionizing from nuclear explosion U01.5
- rocket (explosion) (fragments) U01.2
- saber, sabre U01.8
- sarin U01.7
- screening smoke U01.7
- sequelae effect (of) U02
- shell (aircraft) (artillery) (cannon) (land-based) (explosion) (fragments) U01.2
- - sea-based U01.0
- shooting U01.4
- - bullet(s) U01.4
- - pellet(s) (rifle) (shotgun) U01.4
- shrapnel U01.2
- smallpox U01.6
- stabbing object(s) U01.8
- submersion U01.8
- torpedo U01.0
- underwater blast U01.0
- vesicant (chemical) (fumes) (gas) U01.7
- weapon burst U01.2

	Date of dea	th 9/11/2001		
PLACE	_I (a) Burn	S		T300
5	(b) Terro	orist attack on the P	Pentagon	&U011
MOD	_II			
Н				
	Homicide	The Pentagon	Date of injury 9/11/2001	

<u>Code</u> as terrorism involving destruction of aircraft. The FBI declared the Pentagon incident an act of terrorism.



<u>Code</u> as terrorism involving destruction of aircraft. The FBI declared the World Trade Center incident an act of terrorism.

2. Severe Acute Respiratory Syndrome [SARS] (U04)

Tabular List

U04 Severe acute respiratory syndrome [SARS]

U04.9 Severe acute respiratory syndrome [SARS], unspecified

SECTION I – Alphabetical index to diseases and nature of injury

Syndrome

- respiratory
- - severe acute U04.9
- severe acute respiratory syndrome (SARS) U04

Appendix H - List of conditions that can cause diabetes

Acceptable sequences for diabetes "due to" other diseases

Type of Diabetes	Due to
E10	B25.2
	E40-E46
	E63.9
	E64.0
	E64.9
	M35.9
	P35.0
E11	E24
	E40-E46
	E63.9
	E64.0
	E64.9
	M35.9
	024.4
	P35.0
E12	E40-E46
	E63.9
	E64.0
	E64.9
E13	B25.2
	B26.3
	C25
	C78.8 (pancreas only)
	D13.6-D13.7
	D35.0
	E05-E06
	E22.0
	E24
	E80.0-E80.2
	E83.1 E84
	E89.1
	F10.1-F10.2
	G10
	G11.1
	G25.8
	G71.1

	1
	K85
	K86.0-K86.1
	K86.8-K86.9
	M35.9
	024.4
	P35.0
	Q87.1
	Q90
	Q96
	Q98
	Q99.8
	S36.2
	T37.3
	T37.5
	T38.0-T38.1
	T42.0
	T46.5
	T46.7
	T50.2
	Y41.3
	Y41.5
	Y42.0-Y42.1
	Y46.2
	Y52.5
	Y52.7
	Y54.3
E14	B25.2
LIT	B26.3
	C25
	C78.8 (pancreas only)
	D13.6-D13.7
	D35.0
	E05-E06
	E22.0
	E24
	E40-E46
	E63.9
	E64.0
	E64.9
	E80.0-E80.2
	E83.1
	E84
	E89.1
	F10.1-F10.2

G10
G11.1
G25.8
G71.1
K85
K86.0-K86.1
K86.8-K86.9
M35.9
O24.4
P35.0
Q87.1
Q90
Q96
Q98
Q99.8
S36.2
T37.3
T37.5
T38.0-T38.1
T42.0
T46.5
T46.7
T50.2
Y41.3
Y41.5
Y42.0-Y42.1
Y46.2
Y52.5
Y52.7
Y54.3
1.55