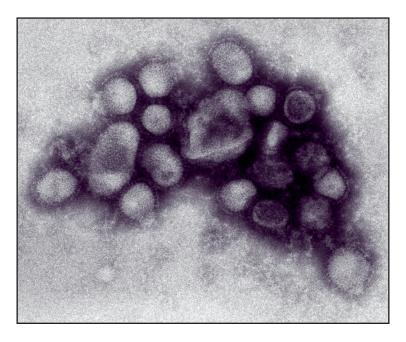


**Recommendations and Reports** 

August 28, 2009 / Vol. 58 / No. RR-10

# Use of Influenza A (H1N1) 2009 Monovalent Vaccine

## Recommendations of the Advisory Committee on Immunization Practices (ACIP), 2009



DEPARTMENT OF HEALTH AND HUMAN SERVICES CENTERS FOR DISEASE CONTROL AND PREVENTION

#### **MMWR**

The *MMWR* series of publications is published by the Coordinating Center for Health Information and Service, Centers for Disease Control and Prevention (CDC), U.S. Department of Health and Human Services, Atlanta, GA 30333.

**Suggested Citation:** Centers for Disease Control and Prevention. [Title]. MMWR 2009;58(No. RR-#):[inclusive page numbers].

#### **Centers for Disease Control and Prevention**

Thomas R. Frieden, MD, MPH Director Tanja Popovic, MD, PhD Chief Science Officer James W. Stephens, PhD Associate Director for Science Steven L. Solomon, MD Director, Coordinating Center for Health Information and Service Jay M. Bernhardt, PhD, MPH Director, National Center for Health Marketing Katherine L. Daniel, PhD Deputy Director, National Center for Health Marketing

#### **Editorial and Production Staff**

Frederic E. Shaw, MD, JD Editor, MMWR Series Christine G. Casey, MD Deputy Editor, MMWR Series Susan F. Davis, MD Associate Editor, MMWR Series Teresa F. Rutledge Managing Editor, MMWR Series David C. Johnson (Acting) Lead Technical Writer-Editor Jeffrey D. Sokolow, MA Project Editor Martha F. Boyd Lead Visual Information Specialist Malbea A. LaPete Stephen R. Spriggs Terraye M. Starr Visual Information Specialists Kim L. Bright, MBA Quang M. Doan, MBA Phyllis H. King Information Technology Specialists

#### **Editorial Board**

William L. Roper, MD, MPH, Chapel Hill, NC, Chairman Virginia A. Caine, MD, Indianapolis, IN Jonathan E. Fielding, MD, MPH, MBA, Los Angeles, CA David W. Fleming, MD, Seattle, WA William E. Halperin, MD, DrPH, MPH, Newark, NJ King K. Holmes, MD, PhD, Seattle, WA Deborah Holtzman, PhD, Atlanta, GA John K. Iglehart, Bethesda, MD Dennis G. Maki, MD, Madison, WI Sue Mallonee, MPH, Oklahoma City, OK Patricia Quinlisk, MD, MPH, Des Moines, IA Patrick L. Remington, MD, MPH, Madison, WI Barbara K. Rimer, DrPH, Chapel Hill, NC John V. Rullan, MD, MPH, San Juan, PR William Schaffner, MD, Nashville, TN Anne Schuchat, MD, Atlanta, GA Dixie E. Snider, MD, MPH, Atlanta, GA John W. Ward, MD, Atlanta, GA

#### CONTENTS

Introduction	1
Methods	2
Background	2
Clinical Features	2
Epidemiology and Transmission	4
Vaccination Against Novel Influenza A (H1N1) Virus Infection	4
Recommended Use of Influenza A (H1N1) 2009 Monovalent	
Vaccine	5
Initial Target Groups	5
Subset of Target Groups During Limited Vaccine Availability	5
Expanding Vaccination Efforts Beyond Initial Target Groups	5
References	5

**On the cover:** An electron micrograph of the novel influenza A (H1N1) virus.

## Use of Influenza A (H1N1) 2009 Monovalent Vaccine Recommendations of the Advisory Committee on Immunization Practices (ACIP), 2009

Prepared by National Center for Immunization and Respiratory Diseases, CDC

### Summary

This report provides recommendations by CDC's Advisory Committee on Immunization Practices (ACIP) regarding the use of vaccine against infection with novel influenza A (H1N1) virus. Information on vaccination for seasonal influenza has been published previously (CDC. Prevention and control of seasonal influenza with vaccines: recommendations of the Advisory Committee on Immunization Practices [ACIP], 2009. MMWR 2009;58/No. RR-8]). Vaccines against novel influenza A (H1N1) virus infection have not yet been licensed; however, licensed vaccine is expected to be available by mid-October 2009. On July 29, 2009, ACIP reviewed epidemiologic and clinical data to determine which population groups should be targeted initially for vaccination. ACIP also considered the projected vaccine supply likely to be available when vaccine is first available and the expected increase in vaccine availability during the following 6 months. These recommendations are intended to provide vaccination programs and providers with information to assist in planning and to alert providers and the public about target groups comprising an estimated 159 million persons who are recommended to be first to receive influenza A (H1N1) 2009 monovalent vaccine. The guiding principle of these recommendations is to vaccinate as many persons as possible as quickly as possible. Vaccination efforts should begin as soon as vaccine is available. State and local health officials and vaccination providers should make decisions about vaccine administration and distribution in accordance with state and local conditions. Highlights of these recommendations include 1) the identification of five initial target groups for vaccination efforts (pregnant women, persons who live with or provide care for infants aged <6 months, health-care and emergency medical services personnel, children and young adults aged 6 months–24 years, and persons aged 25–64 years who have medical conditions that put them at higher risk for influenza-related complications), 2) establishment of priority for a subset of persons within the initial target groups in the event that initial vaccine availability is unable to meet demand, and 3) guidance on use of vaccine in other adult population groups as vaccine availability increases. Vaccination and health-care providers should be alert to announcements and additional information from state and local health departments and CDC concerning vaccination against novel influenza A (H1N1) virus infection. Additional information is available from state and local health departments and from CDC's influenza website (http://www.cdc.gov/flu).

### Introduction

In April 2009, a new influenza A (H1N1) virus, novel influenza A (H1N1) virus, was determined to be the cause of influenza illness in two children in the United States during March and April 2009 (1,2) and the cause of outbreaks of respiratory illness in Mexico (3). This virus was transmitted in communities across North America within weeks and was identified in many areas of the world by May 2009 (4,5). On June 11, 2009, the World Health Organization (WHO) declared a worldwide pandemic, indicating uncontained community-level transmission of the novel influenza A (H1N1)

virus in multiple areas of the world (5). Worldwide transmission of the novel influenza A (H1N1) virus has continued since June in both the Northern and Southern Hemispheres (6). Transmission is likely to persist and might increase in the Northern Hemisphere during fall and winter. In contrast to seasonal influenza, current evidence indicates that relatively few severe cases of novel influenza A (H1N1) virus infection have occurred among older persons, and the highest hospitalization rates for illness caused by this virus have been among persons aged <65 years (7). The signs and symptoms of novel influenza A (H1N1) virus infection are similar to those of seasonal influenza, and specific diagnostic testing is required to distinguish novel influenza A (H1N1) virus from seasonal influenza virus (7; CDC, unpublished data, 2009).

Influenza vaccination is the most effective method for preventing influenza and influenza-related complications. However, current seasonal influenza vaccines are not likely to provide protection against novel influenza A (H1N1) virus (8).

The material in this report originated in the National Center for Immunization and Respiratory Diseases, Anne Schuchat, MD, Director.

**Corresponding address:** National Center for Immunization and Respiratory Diseases, CDC, 1600 Clifton Rd., NE, MS A-20, Atlanta, GA 30333. E-mail: cdcinfo@cdc.gov.

Specific vaccines against the novel influenza A (H1N1) virus are being manufactured, and licensed vaccine is expected to be available in the United States by mid-October 2009 (9). However, the initial supply of these vaccines might not be enough to meet the demand for vaccine. For this reason, CDC's Advisory Committee on Immunization Practices (ACIP) recommends that certain groups at highest risk for infection or influenza-related complications should be the initial targets for vaccination. Highlights of these recommendations include 1) the identification of five initial target groups for vaccination efforts (pregnant women, persons who live with or provide care for infants aged <6 months, health-care and emergency medical services personnel, children and young adults aged 6 months-24 years, and persons aged 25-64 years who have medical conditions that put them at higher risk for influenza-related complications), 2) establishment of priority for a subset of persons within the initial target groups in the event that initial vaccine availability is unable to meet demand, and 3) guidance on use of vaccine in other adult population groups as vaccine availability increases. Because novel influenza A (H1N1) virus is continuing to cause illness in the United States and worldwide, the primary focus of vaccination efforts should be to vaccinate as many persons as possible in the recommended target groups as quickly as possible once vaccine becomes available. As vaccine availability increases, additional groups are recommended for vaccination. ACIP will review new epidemiologic and clinical data as they become available and might revise these recommendations.

### **Methods**

ACIP provides recommendations to CDC for the prevention and control of vaccine-preventable diseases in the U.S. civilian population. During April–July 2009, the ACIP Influenza Working Group met frequently by teleconference to discuss new information on the spread of novel influenza A (H1N1) virus. In the process of developing vaccination recommendations for consideration by the full ACIP, members considered the evolving burden of illness caused by the virus, the age and risk groups most affected, progress in developing vaccines, anticipated vaccine supply, and various possible vaccination strategies. ACIP's deliberations were informed by consultation with other federal agencies and a review of vaccine allocation guidance developed as part of influenza prepandemic planning during 2007–2008 (*10*).

The full committee's initial discussions related to novel influenza A (H1N1) virus took place during a public ACIP session held on June 25–26, 2009. At a subsequent public meeting held on July 29, 2009, ACIP made recommendations for use of the influenza A (H1N1) 2009 monovalent vaccine currently in production for the U.S. market. Information presented at these meetings is available at http://www.cdc.gov/vaccines/recs/acip/slides-jun09.htm and http://www.cdc.gov/vaccines/recs/acip/slides-july09-flu.htm.

### Background

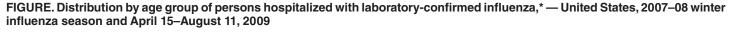
Human infections with the novel influenza A (H1N1) virus were first identified in April 2009 (1), and infections with this virus have been reported worldwide (5). Because serologic studies suggest that a large majority of the population is susceptible to novel influenza A (H1N1) virus, substantial potential exists for widespread infection (2). The novel influenza A (H1N1) virus is antigenically and genetically distinct from other human influenza A (H1N1) viruses in circulation since 1977 (2). As of August 1, 2009, the novel influenza A (H1N1) viruses circulating worldwide appear to be antigenically similar (11).

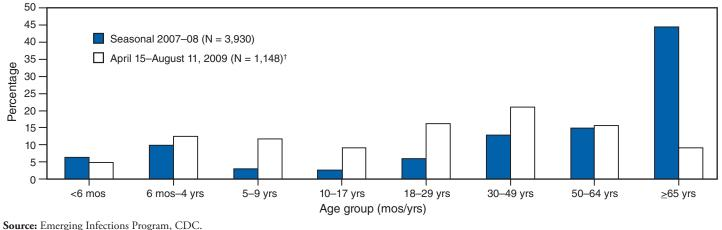
### **Clinical Features**

The signs and symptoms of novel influenza A (H1N1) virus infection are similar to those of seasonal influenza (7,12). Definitive diagnosis of novel influenza A (H1N1) virus infection requires specific testing for H1N1 viruses using real-time reverse transcriptase–polymerase chain reaction or viral culture (7,13). Rapid influenza diagnostic tests (RIDTs) for seasonal influenza sometimes can detect novel influenza A (H1N1) virus, but sensitivity has been estimated at 40%–70% (13,14). Negative RIDTs should not be used to exclude the diagnosis of novel influenza A (H1N1) virus infection (13).

The age distribution of confirmed illness, severity of illness, and prevalence of medical risk factors among persons with severe illness have been consistent among many countries and over time. As of July 31, 2009, the median age of persons with laboratory-confirmed infections in the United States was 12 years, and the highest infection incidence was among persons aged 5–24 years (7,11). The incidence of infection was lowest among persons aged  $\geq 65$  years. Similar findings have been reported in other countries (15).

A comparison of the age distribution of hospitalized persons with laboratory-confirmed novel influenza A (H1N1) also demonstrates a striking difference from seasonal influenza (Figure). As of July 31, 2009, the median age of hospitalized persons with laboratory-confirmed novel influenza A (H1N1) virus infection was 20 years, and the incidence of hospitalization was highest among young children aged <4 years (*11*; CDC, unpublished data, 2009). Only 282 (5%) of 5,514 hospitalizations and 29 (8%) of the 353 reported deaths had occurred among persons aged  $\geq$ 65 years (CDC, unpublished data, 2009). The median age among persons who died with





\* Evidence of a positive influenza test result by viral culture, direct fluorescent assay, immunoflourescence assay, real-time reverse-transcription polymerase chain reaction, rapid influenza diagnostic test, serology, or written note in the medical chart.

<sup>†</sup> Influenza subtype cannot be determined with some types of tests, and the proportion of positive influenza tests that were attributable to novel influenza A (H1N1) virus cannot be determined. However, national surveillance for influenza viruses indicates that >95% of viruses circulating during this time were novel influenza A (H1N1) virus.

novel influenza A (H1N1) virus infection was 37 years. In contrast, in multiple studies of seasonal influenza, hospitalization and mortality rates have been highest among persons aged >65 years, and an estimated 90% of seasonal influenza-related deaths and 60% of seasonal influenza-related hospitalizations occurred among adults aged  $\geq 65$  years (16,17). As of July 31, 2009, only 282 (5%) of 5,514 hospitalizations and 29 (8%) of the 353 reported deaths attributed to novel influenza A (H1N1) virus infection had occurred among persons aged >65 years (CDC, unpublished data, 2009). Cumulative novel influenza A (H1N1) hospitalization rates for April-July 2009 approached or exceeded typical end-of-season cumulative rates for seasonal influenza among school-aged children and adults aged 18–49 years in the Emerging Infections Program<sup>\*</sup> (EIP) surveillance areas (11). However, among persons aged  $\geq 65$ years, these cumulative hospitalization rates are <20% of the rates typically observed during the winter among persons in this age group. The median age of hospitalized patients during the 2007–08 influenza season in EIP surveillance areas was 59 years, compared with a median age of 26 years for persons hospitalized in these areas during April–July 2009 (CDC, unpublished data, 2009). In addition, outbreaks attributable to novel influenza A (H1N1) viruses among older adults in long-term–care facilities have not been reported even when novel influenza A (H1N1) has been identified among health-care workers in these facilities who worked while ill.

Medical risk factors for severe infection are similar to those identified previously in studies of seasonal influenza (12). In one case series of 179 patients hospitalized with laboratory-confirmed novel influenza A (H1N1) virus infection, 117 (65%) patients had a medical risk factor previously associated with severe infection in studies of seasonal influenza (e.g., chronic heart, lung, renal, liver disease; cancer or immunosuppression; or pregnancy) (12,18; CDC, unpublished data, 2009). Deaths caused by novel influenza A (H1N1) have been reported among pregnant women. In one case series, the incidence of hospitalization for confirmed novel influenza A (H1N1) virus infection among pregnant women was four times higher than that of the general population (19). Obesity (defined as body-mass index [BMI]  $\geq$ 30) or morbid obesity (BMI  $\geq$ 40) has been noted among hospitalized patients in some case series (20,21). However, the majority of these patients had other medical risk factors, and investigations to determine whether obesity or morbid obesity is an independent risk factor for severe infection are underway.

<sup>\*</sup> CDC's Emerging Infections Program Influenza Project conducts surveillance for laboratory-confirmed, influenza-related hospitalizations in children (persons aged <18 years) and adults in 60 counties covering 12 metropolitan areas of 10 states (San Francisco, California; Denver, Colorado; New Haven, Connecticut; Atlanta, Georgia; Baltimore, Maryland; Minneapolis/St. Paul, Minnesota; Albuquerque, New Mexico; Las Cruces, New Mexico; Albany, New York; Rochester, New York; Portland, Oregon; and Nashville, Tennessee). Cases are identified by reviewing hospital laboratory and admission databases and infection-control logs for children and adults with a documented positive influenza test (viral culture, direct/indirect fluorescent antibody assay (DFA/ IFA), real-time reverse transcription–polymerase chain reaction (rRT-PCR), or a commercial rapid antigen test) conducted as a part of routine patient care.

### **Epidemiology and Transmission**

The epidemiology of novel influenza A (H1N1) virus infection is under investigation, and epidemiologic characteristics might change as transmission continues. Outbreaks in settings in which young persons congregate (e.g., schools, colleges, and camps) have been a frequent source of community transmission (22,23). During spring and summer 2009, many schools and camps in the United States were dismissed temporarily as a result of outbreak concerns, causing considerable community impact (24).

The number of laboratory-confirmed infections underestimates the incidence of influenza illness caused by novel influenza A (H1N1) virus infection because laboratory testing has been focused on persons with more severe infection. Similar to clinical practice for seasonal influenza, many healthy persons with likely novel influenza A (H1N1) virus infections never are tested because their illness does not require medical intervention or specific diagnosis. Community surveys and population-based telephone surveys in areas with focal outbreaks of novel influenza A (H1N1) virus infection have identified self-reported influenza-like illness (ILI) among approximately 6% of the population in the areas surveyed (CDC, unpublished data, 2009). In June 2009, the New York City Health Department conducted a household survey that indicated that 7% of New Yorkers reported having ILI (fever accompanied by either cough or sore throat) during May 1-20, 2009; because other indicators of ILI (e.g., physician visits for respiratory illness) demonstrated continued and increasing community transmission within New York City, subsequent surveys are likely to indicate that even higher rates of self-reported ILI occurred during late May-June 2009 (25).

Transmission of novel influenza A (H1N1) virus infection in health-care settings has been reported. Among 11 health-care personnel (HCP) with probable or possible patient-to-HCP acquisition and available information on personal protective equipment use, only three HCP reported always using either a surgical mask or an N95 respirator in one case series (26). Acquisition of novel influenza A (H1N1) virus infection by HCP in community settings also has been identified, raising the possibility of introduction of novel influenza A (H1N1) viruses to patients in health-care settings by infected HCP (26).

### Vaccination Against Novel Influenza A (H1N1) Virus Infection

Limited data from serologic studies of persons who received vaccination with seasonal influenza vaccines suggest that seasonal influenza vaccines will not provide protection against novel influenza A (H1N1) virus. Among adults, cross-reactive antibody to novel influenza A (H1N1) virus at titers that correlate with protection from illness in studies of seasonal influenza vaccine was detected in 6%–9% of those aged 18–64 years and in 33% of those aged >60 years. No children tested had cross-reactive antibody to novel influenza A (H1N1) virus. Titers of cross-reactive antibody to novel influenza A (H1N1) virus did not increase after administration of seasonal influenza vaccine (2,8).

Vaccines against novel influenza A (H1N1) virus infection are being produced using methods similar to those used for seasonal influenza vaccines. Licensure of vaccines against novel influenza A (H1N1) virus will be based on the same licensure standards used for seasonal influenza vaccines, as is done routinely each year when strains are changed in the seasonal vaccine. Both live, attenuated and inactivated influenza A (H1N1) 2009 monovalent vaccine formulations will be available initially; as with seasonal influenza vaccines, neither of these vaccines will contain adjuvants. The Food and Drug Administration (FDA) and WHO have selected A/ California/07/2009 (H1N1) for use as the strain for the vaccines currently being manufactured.

In previously unvaccinated persons aged <9 years, 2 doses of seasonal influenza vaccine are required to induce immunity because young children typically have had limited exposure to influenza viruses and are not immunologically primed (i.e., they do not have preexisting antibodies) (12). The lack of preexisting antibody cross-reactive with the novel influenza A (H1N1) virus among children and younger adults raises the possibility that 2 doses of vaccine (typically separated by  $\geq$ 21 days) also will be needed to provide protection for persons in these age groups. Ongoing studies will provide additional information about the immune response vaccine, including which groups might need 2 doses. Updated information will be published by CDC in *MMWR* or will be available at http:// www.cdc.gov/flu.

Several vaccines containing an adjuvant also are being studied but probably will not be available initially. These vaccines likely will need to be used under an Emergency Use Authorization.<sup>†</sup> Additional guidance will be provided if adjuvanted vaccines are made available.

<sup>&</sup>lt;sup>†</sup> If an emerging public health threat is identified for which no licensed or approved product exists, the Project BioShield Act of 2004 authorizes the Food and Drug Administration commissioner to issue and Emergency Use Authorization so promising countermeasures can be disseminated quickly to protect the safety of the U.S. population.

### Recommended Use of Influenza A (H1N1) 2009 Monovalent Vaccine

ACIP recommends that vaccination efforts should focus initially on persons in five target groups (Box) whose members are at higher risk for influenza or influenza-related complications, are likely to come in contact with influenza viruses as part of their occupation and could transmit influenza viruses to others in medical care settings, or are close contacts of infants aged <6 months (who are too young to be vaccinated). In the event that vaccine availability is unable to meet initial demand, priority should be given to a subset of the five target groups (Box).

### Initial Target Groups

When vaccine is first available, ACIP recommends that programs and providers administer vaccine to persons in the following five target groups (order of target groups does not indicate priority):

- pregnant women,
- persons who live with or provide care for infants aged <6 months (e.g., parents, siblings, and daycare providers),
- health-care and emergency medical services personnel,<sup>§</sup>
- persons aged 6 months-24 years, and
- persons aged 25-64 years who have medical conditions that put them at higher risk for influenza-related complications.<sup>¶</sup>

These five target groups comprise an estimated 159 million persons in the United States. This estimate does not accurately account for persons who might be included in more than one category (e.g., a health-care worker with a high-risk condition). Vaccination programs and providers should begin vaccination of persons in all these groups as soon as vaccine is available.

### Subset of Target Groups During Limited Vaccine Availability

Current projections of initial vaccine supply indicate that establishment of a subset of the five initial target groups will not be necessary in most areas. However, demand for vaccination and initial supply might vary considerably across geographic areas. If the supply of the vaccine initially available is not adequate to meet demand for vaccination among the five target groups listed above, ACIP recommends that the following subset of the initial target groups receive priority for vaccination until vaccine availability increases (order of target groups does not indicate priority):

- pregnant women,
- persons who live with or provide care for infants aged <6 months (e.g., parents, siblings, and daycare providers),
- health-care and emergency medical services personnel who have direct contact with patients or infectious material,
- children aged 6 months-4 years, and
- children and adolescents aged 5–18 years who have medical conditions that put them at higher risk for influenzarelated complications.

This subset of the five target groups comprises approximately 42 million persons in the United States. Vaccination programs and providers should give priority to this subset of the five target groups only if vaccine availability is too limited to initiate vaccination for all persons in the five initial target groups.

### Expanding Vaccination Efforts Beyond Initial Target Groups

Decisions about expanding vaccination to include additional populations beyond the five initial target groups should be made at the local level because vaccine availability and demand might vary considerably by area. Once vaccination programs and providers are meeting the demand for vaccine among the persons in the five initial target groups, vaccination should be expanded to all persons aged 25–64 years. Decisions about expanding or establishing priorities for vaccination should be made in accordance with local circumstances based on the judgment of state and local health officials and health-care providers. CDC and other public health agencies will assess the vaccine supply on a continuing basis throughout the manufacturing period. CDC and state and local health authorities will inform providers and the general public if any indication exists of a substantial delay or an inadequate supply.

<sup>&</sup>lt;sup>§</sup> Health-care personnel (HCP) include all paid and unpaid persons working in health-care settings who have the potential for exposure to patients with influenza, infectious materials, including body substances, contaminated medical supplies and equipment, or contaminated environmental surfaces. HCP might include (but are not limited to) physicians, nurses, nursing assistants, therapists, technicians, emergency medical service personnel, dental personnel, pharmacists, laboratory personnel, autopsy personnel, students and trainees, contractual staff not employed by the health-care facility, and persons (e.g., clerical, dietary, housekeeping, maintenance, and volunteers) not directly involved in patient care but potentially exposed to infectious agents that can be transmitted to and from HCP. The recommendations in this report apply to HCP in acute-care hospitals, nursing homes, skilled nursing facilities, physicians' offices, urgent care centers, and outpatient clinics, and to persons who provide home health care and emergency medical services (27). Emergency medical services personnel might include persons in an occupation (e.g., emergency medical technicians and fire fighters) who provide emergency medical care as part of their normal job duties.

<sup>&</sup>lt;sup>9</sup> Chronic medical conditions that confer a higher risk for influenza-related complications include chronic pulmonary (including asthma), cardiovascular (except hypertension), renal, hepatic, cognitive, neurologic/neuromuscular, hematologic, or metabolic disorders (including diabetes mellitus) or immunosuppression (including immunosuppression caused by medications or by human immunodeficiency virus) (12).

### BOX. Initial target groups for novel influenza A (H1N1) vaccination programs and a subset of these target groups to receive vaccine if initial vaccine availability is not sufficient to meet demand\*

#### Initial target groups

ACIP recommends that programs and providers provide vaccine to all persons in the following five initial target groups as soon as vaccine is available (order of target groups does not indicate priority):

- pregnant women,
- persons who live with or provide care for infants aged <6 months (e.g., parents, siblings, and daycare providers),
- health-care and emergency medical services personnel,<sup>†</sup>
- children and young adults aged 6 months-24 years, and
- persons aged 25–64 years who have medical conditions that put them at higher risk for influenza-related complications.§

#### Subset of initial target groups

ACIP recommends that all persons in the following subset of the five initial target groups receive priority for vaccination if vaccine availability is not sufficient to meet demand (order of target groups does not indicate priority):

- pregnant women,
- persons who live with or provide care for infants aged <6 months (e.g., parents, siblings, and daycare providers),
- health-care and emergency medical services personnel who have direct contact with patients or infectious material,
- children aged 6 months-4 years, and
- children and adolescents aged 5–18 years who have medical conditions that put them at higher risk for influenza-related complications.<sup>§</sup>

\* Priority should be given to persons in the subset of the five target groups only if initial vaccine availability is not sufficient to meet demand for all persons in the five target groups. As vaccine availability increases, vaccination programs should be expanded to include all members of the initial target groups. Vaccination of other adult populations is recommended as vaccine availability increases.

<sup>†</sup> Health-care personnel (HCP) include all paid and unpaid persons working in health-care settings who have the potential for exposure to patients with influenza, infectious materials, including body substances, contaminated medical supplies and equipment, or contaminated environmental surfaces. HCP might include (but are not limited to) physicians, nurses, nursing assistants, therapists, technicians, emergency medical service personnel, dental personnel, pharmacists, laboratory personnel, autopsy personnel, students and trainees, contractual staff not employed by the health-care facility, and persons (e.g., clerical, dietary, housekeeping, maintenance, and volunteers) not directly involved in patient care but potentially exposed to infectious agents that can be transmitted to and from HCP. The recommendations in this report apply to HCP in acute-care hospitals, nursing homes, skilled nursing facilities, physicians' offices, urgent care centers, and outpatient clinics, and to persons who provide home health care and emergency medical services. Emergency medical services personnel might include persons in an occupation (e.g., emergency medical technicians and fire fighters) who provide emergency medical care as part of their normal job duties.

<sup>§</sup> Medical conditions that confer a higher risk for influenza-related complications include chronic pulmonary (including asthma), cardiovascular (except hypertension), renal, hepatic, cognitive, neurologic/neuromuscular, hematologic, or metabolic disorders (including diabetes mellitus) and immunosuppression (including immuno-suppression caused by medications or by human immunodeficiency virus).

Current studies indicate the risk for infection among persons aged  $\geq 65$  years is less than the risk for persons in younger age groups. Expanding vaccination recommendations to include adults aged  $\geq 65$  years is recommended only after assessment of vaccine availability and demand at the local level. Once demand for vaccine among younger age groups is being met, vaccination should be expanded to all persons aged  $\geq 65$  years. This recommendation might need to be reassessed as new epidemiologic, immunologic, or clinical trial data warrant and in the context of global need for vaccine.

ACIP makes the following additional recommendations about use of influenza A (H1N1) 2009 monovalent vaccine:

• The number of doses of vaccine required for immunization against novel influenza A (H1N1) has not been established. Because vaccine availability is expected to increase over time, vaccine should not be held in reserve for patients who already have received 1 dose but might require a second dose.

- Simultaneous administration of inactivated vaccines against seasonal and novel influenza A (H1N1) viruses is permissible if different anatomic sites are used. However, simultaneous administration of live, attenuated vaccines against seasonal and novel influenza A (H1N1) virus is not recommended.
- All persons currently recommended for seasonal influenza vaccine, including those aged ≥65 years, should receive the seasonal vaccine as soon as it is available. Recommendations for use of the 2009–10 seasonal influenza vaccine have been published previously (12).

#### References

- 1. CDC. Swine influenza A (H1N1) infection in two children—Southern California, March–April 2009. MMWR 2009;58:400–2.
- Garten RJ, Davis CT, Russell CA, et al. Antigenic and genetic characteristics of swine-origin 2009 A(H1N1) influenza viruses circulating in humans. Science 2009;325:197–201.
- CDC. Outbreak of swine-origin influenza A (H1N1) virus infection— Mexico, March–April 2009. MMWR 2009;58:467–70.

- CDC. Update: novel influenza A (H1N1) virus infections—worldwide, May 6, 2009. MMWR 2009;58:453–8.
- World Health Organization. New influenza A (H1N1) virus: global epidemiological situation, June 2009. Wkly Epidemiol Rec 2009;84:249–57.
- Fraser C, Donnelly CA, Cauchemez S, et al. Pandemic potential of a strain of influenza A (H1N1): early findings. Science 2009;324:1557–61.
- Dawood FS, Jain S, Finelli L, et al. Emergence of a novel swineorigin influenza A (H1N1) virus in humans. N Engl J Med 2009;360:2605–15.
- CDC. Serum cross-reactive antibody response to a novel influenza A (H1N1) virus after vaccination with seasonal influenza vaccine. MMWR 2009;58:521–4.
- Robinson R. H1N1 vaccine products and production. In: ACIP presentation slides: special July 2009 meeting [Presentation]. Atlanta, GA: US Department of Health and Human Services, CDC; 2009. Available at http://www.cdc.gov/vaccines/recs/acip/slides-july09-flu.htm.
- 10. US Department of Health and Human Services, US Department of Homeland Security. Guidance on allocating and targeting pandemic influenza vaccine. Washington, DC: US Department of Health and Human Services, US Department of Homeland Security; 2008. Available at http://www.pandemicflu.gov/vaccine/allocationguidance.pdf.
- CDC. Flu activity and surveillance. Atlanta, GA: US Department of Health and Human Services, CDC; 2009. Available at http://www.cdc. gov/flu/weekly/fluactivity.htm.
- CDC. Prevention and control of seasonal influenza with vaccines: recommendations of the Advisory Committee on Immunization Practices (ACIP), 2009. MMWR 2009;58(No. RR-8).
- CDC. Evaluation of rapid influenza diagnostic tests for detection of novel influenza A (H1N1) virus—United States, 2009. MMWR 2009;58:826–9.
- Faix DJ, Sherman SS, Waterman SH. Rapid-test sensitivity for novel swine-origin influenza A (H1N1) virus in humans. N Engl J Med 2009; 361:728–9.
- Finelli L. Influenza surveillance [Presentation]. Atlanta, GA: US Department of Health and Human Services, CDC; 2009. Available at http://www.cdc.gov/vaccines/recs/acip/downloads/mtg-slides-jun09/15-2-inf.pdf.

- 16. Thompson WW, Shay DK, Weintraub E, et al. Influenza-associated hospitalizations in the United States. JAMA 2004;292:1333–40.
- 17. Thompson WW, Shay DK, Weintraub E, et al. Mortality associated with influenza and respiratory syncytial virus in the United States. JAMA 2003;289:179–86.
- Kelly H, Grant K, Williams S, Smith D. H1N1 swine origin influenza infection in the United States and Europe in 2009 may be similar to H1N1 seasonal influenza infection in two Australian states in 2007 and 2008. Influenza Other Respi Viruses 2009;3:183–8.
- 19. Jamieson DJ, Honein MA, Rasmussen SA, et al. H1N1 2009 influenza virus infection during pregnancy in the USA. Lancet 2009;374:451–8.
- CDC. Hospitalized patients with novel influenza A (H1N1) virus infection—California, April–May, 2009. MMWR 2009;58:536–41.
- CDC. Intensive-care patients with severe novel influenza A (H1N1) virus infection—Michigan, June 2009. MMWR 2009;58:749–52.
- CDC. Swine-origin influenza A (H1N1) virus infections in a school— New York City, April 2009. MMWR 2009;58:470–2.
- 23. World Health Organization. Preliminary information important for understanding the evolving situation: novel influenza A (H1N1) briefing note 4. Geneva, Switzerland: World Health Organization; 2009. Available at http://www.who.int/csr/disease/swineflu/notes/ h1n1\_situation\_20090724/en/index.html.
- 24. CDC. Technical report for state and local public health officials and school administrators on CDC guidance for school (K–12) responses to influenza during the 2009–2010 school year. Atlanta, GA: US Department of Health and Human Services, CDC; 2009. Available at http://www.cdc.gov/h1n1flu/schools/technicalreport.htm.
- 25. New York City Department of Health and Mental Hygiene. Novel H1N1 influenza update: June 12, 2009. In: New York City Department of Health and Mental Hygiene, Health Alert #22. New York, NY: New York City Department of Health and Mental Hygiene; 2009. Available at http://www.nyc.gov/html/doh/downloads/pdf/cd/2009/09md22.pdf.
- CDC. Novel influenza A (H1N1) virus infections among health-care personnel—United States, April–May 2009. MMWR 2009;58:641–5.
- 27. CDC. Influenza vaccination of health-care personnel: recommendations of the Healthcare Infection Control Practices Advisory Committee (HICPAC) and the Advisory Committee on Immunization Practices (ACIP). MMWR 2006;55(No. RR-2).

### Advisory Committee on Immunization Practices Membership List, February 2009

Chair: Dale Morse, MD, New York State Department of Health, Albany, New York.

Executive Secretary: Larry Pickering, MD, National Center for Immunization and Respiratory Diseases, CDC, Atlanta, Georgia.

**Members:** Carol Baker, MD Baylor College of Medicine, Houston, Texas; Robert Beck, JD, Consumer Representative, Palmyra, Virginia; Lance Chilton, MD, University of New Mexico, Albuquerque, New Mexico; Paul Cieslak, MD, Oregon Public Health Division, Portland, Oregon; Kristen Ehresmann, St. Paul, Minnesota; Janet Englund, MD, University of Washington and Children's Hospital and Regional Medical Center, Seattle, Washington; Franklyn Judson, MD, Denver, Colorado; Susan Lett, MD, Massachusetts Department of Public Health, Boston, Massachusetts; Michael Marcy, MD, Torrance, California; Cody Meissner, MD, Boston, Massachusetts; Kathleen Neuzil, MD, University of Washington; Seattle, Washington; Mark Sawyer, MD, San Diego, California; Ciro Valent Sumaya, MD, Texas A&M University System Health Science Center, Bryan-College Station, Texas; Jonathan Temte, MD, Madison, Wisconsin.

**Ex-Officio Members:** James E. Cheek, MD, Indian Health Service, Albuquerque, New Mexico; Wayne Hachey, DO, Department of Defense, Falls Church, Virginia; Geoffrey S. Evans, MD, Health Resources and Services Administration, Rockville, Maryland; Bruce Gellin, MD, National Vaccine Program Office, Washington, District of Columbia; Linda Murphy, Centers for Medicare and Medicaid Services, Baltimore, Maryland; George T. Curlin, MD, National Institutes of Health, Bethesda, Maryland; Norman Baylor, MD, Food and Drug Administration, Bethesda, Maryland; Linda Kinsinger, MD, Department of Veterans Affairs, Durham, North Carolina.

Liaison Representatives: American Academy of Family Physicians, Doug Campos-Outcalt, MD, Phoenix, Arizona; American Academy of Pediatrics, Joseph Bocchini, MD, Shreveport, Louisiana, David Kimberlin, MD, Birmingham, Alabama; Keith Powell, MD; American Association of Health Plans, Andrea Gelzer, MD, Hartford, Connecticut; American College Health Association, James C. Turner, MD, Charlottesville, Virginia; American College of Obstetricians and Gynecologists, Stanley Gall, MD, Louisville, Kentucky; American College of Physicians, Gregory Poland, Rochester, Minnesota; American Medical Association, Litjen Tan, PhD, Chicago, Illinois; American Osteopathic Association, Stanley Grogg, DO, Tulsa, Oklahoma; American Pharmacists Association, Stephan L. Foster, PharmD, Memphis, Tennessee; America's Health Insurance Plans, Tamara Lewis, MD, Salt Lake City, Utah; Association of Teachers of Preventive Medicine, W. Paul McKinney, MD, Louisville, Kentucky; Biotechnology Industry Organization, Clement Lewin, PhD, Cambridge, Massachusetts; Canadian National Advisory Committee on Immunization, Monica Naus, MD, Vancouver, British Columbia; Healthcare Infection Control Practices Advisory Committee, Steve Gordon, MD, Cleveland, Ohio; Infectious Diseases Society of America, Samuel L. Katz, MD, Durham, North Carolina, London Department of Health, David M. Salisbury, MD, London, United Kingdom; National Association of County and City Health Officials, Nancy Bennett, MD, Rochester, New York, Jeff Duchin, MD, Seattle, Washington; National Coalition for Adult Immunization, David A. Neumann, PhD, Bethesda, Maryland; National Foundation for Infectious Diseases, William Schaffner, MD, Nashville, Tennessee; National Immunization Council and Child Health Program, Mexico, Vesta Richardson, MD, Mexico City, Mexico; National Medical Association, Patricia Whitley-Williams, MD, New Brunswick, New Jersey; National Vaccine Advisory Committee, Gary Freed, MD, Ann Arbor, Michigan; Pharmaceutical Research and Manufacturers of America, Damian A. Braga, Swiftwater, Pennsylvania, Peter Paradiso, PhD, Collegeville, Pennsylvania; Society for Adolescent Medicine, Amy Middleman, MD, Houston, Texas; Society for Health-Care Epidemiology of America, Harry Keyserling, MD, Atlanta, Georgia.

### **ACIP Influenza Working Group**

#### Chair: Kathleen Neuzil, MD, Seattle, Washington.

**Members:** Beth Bell, MD, Atlanta, Georgia; Nancy Bennett, MD, Rochester, New York; Henry Bernstein, DO, Lebanon, New Hampshire; Joseph Bresee, MD, Atlanta, Georgia; Carolyn Bridges, MD, Atlanta, Georgia; Karen Broder, MD, Atlanta, Georgia; Jay Butler, MD, Anchorage, Alaska; Doug Campos-Outcalt, MD, Phoenix, Arizona; Lance Chilton, MD, Albuquerque, New Mexico; David Cho, MD, Rockville, Maryland; Nancy Cox, PhD, Atlanta, Georgia; Therese Cvetkovich, MD, Rockville, Maryland; David Delozier, MD, Atlanta, Georgia; Jeff Duchin, MD, Seattle, Washington; Janet Englund, MD, Seattle, Washington; Anthony Fiore, MD, Atlanta, Georgia; Sandra Fryhofer, MD, Atlanta, Georgia; Stanley Gall, MD, Louisville, Kentucky; Paul Gargiullo, PhD, Atlanta, Georgia; Steven Gordon, MD, Cleveland, Ohio; Penina Haber, PhD, Atlanta, Georgia; Wayne Hachey, DO, Falls Church, Virginia; John Iskander, MD, Atlanta, Georgia; Elyse Olshen Kharbanda, MD, New York, New York; Susan Lett, MD, Boston, Massachusetts; Tamara Lewis, MD, Salt Lake City, Utah; Cynthia Nolletti, MD, Rockville, Maryland; Gregory Poland, MD, Rochester, Minnesota; William Schaffner, MD, Nashville, Tennessee; Robert Schechter, MD, Sacramento, California; Kenneth Schmader, MD, Durham, North Carolina; David Shay, MD, Atlanta, Georgia; Danuta Skowronski, MD, Vancouver, British Columbia, Canada; Patricia Stinchfield, St. Paul, Minnesota; Ray Strikas, MD, Washington, District of Columbia; Litjen Tan, PhD, Chicago, Illinois; Mary Vernon-Smiley, MD, Atlanta, Georgia; Pascale Wortley, MD, Atlanta, Georgia; Timothy Uyeki, MD, Atlanta, Georgia.

The Morbidity and Mortality Weekly Report (MMWR) Series is prepared by the Centers for Disease Control and Prevention (CDC) and is available free of charge in electronic format. To receive an electronic copy each week, visit MMWR's free subscription page at http://www.cdc.gov/mmwr/mmwrsubscribe.html. Electronic copy also is available from CDC's Internet server at http://www.cdc.gov/mmwr or from CDC's file transfer protocol server at ftp://ftp.cdc.gov/pub/publications/mmwr. Paper copy subscriptions are available through the Superintendent of Documents, U.S. Government Printing Office, Washington, DC 20402; telephone 202-512-1800.

Data in the weekly *MMWR* are provisional, based on weekly reports to CDC by state health departments. The reporting week concludes at close of business on Friday; compiled data on a national basis are officially released to the public on the following Friday. Data are compiled in the National Center for Public Health Informatics, Division of Integrated Surveillance Systems and Services. Address all inquiries about the *MMWR* Series, including material to be considered for publication, to Editor, *MMWR* Series, Mailstop E-90, CDC, 1600 Clifton Rd., N.E., Atlanta, GA 30333 or to *mmwrq@cdc.gov.* 

All material in the MMWR Series is in the public domain and may be used and reprinted without permission; citation as to source, however, is appreciated.

Use of trade names and commercial sources is for identification only and does not imply endorsement by the U.S. Department of Health and Human Services.

References to non-CDC sites on the Internet are provided as a service to *MMWR* readers and do not constitute or imply endorsement of these organizations or their programs by CDC or the U.S. Department of Health and Human Services. CDC is not responsible for the content of these sites. URL addresses listed in *MMWR* were current as of the date of publication.

☆U.S. Government Printing Office: 2009-523-019/41201 Region IV ISSN: 1057-5987