

CO-7

CO-8

Same Package Insert Whether Administered in Clinic or at Home Guides Health Care Providers, adults, and caregivers on eligibility criteria and how to administer Details who can administer and receive FluMist Includes specific information regarding self-administration and for administering to individuals 2 to 17 years old Specifies that children should not self-administer Directs self/caregivers to review Instructions for Use

7

FluMist for Self/Caregiver Administration Has Been Well Studied

• FDA approved self/caregiver use (2024) building on the original FluMist approval (2003)

Studies support effectiveness and safety of self/caregiver-administered FluMist

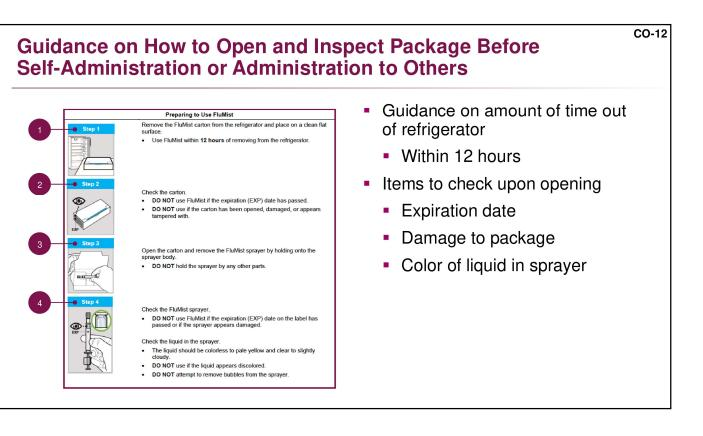
| Study | Age | Participants, N | Findings |
|---|--------------|--|--|
| Ambrose, et al¹ | 18–64 | N = 4561 • Self-administered: 2026 • HCP: 805 | Similar effectiveness against flu-like illness, immunogenicity and adverse events Reactogenicity events comparable |
| Burgess, et al ² Department of Defense | 18–49 | N = 1077 • Self-administered: 529 • HCP: 548 | Immunogenicity did not vary by administration method Similar mean genomic titers for influenza A (H1N1) 48.7 (SA) vs 45.8 (HCP) p=0.43 Local and systemic reactogenicity events similar |
| Jhaveri, et al ³ | 2.6– 17.9 | N = 27 families, including 41 children • All self-administered | 100% successfully administered FluMist All adverse events were mild in severity Some would not have been vaccinated without home access |

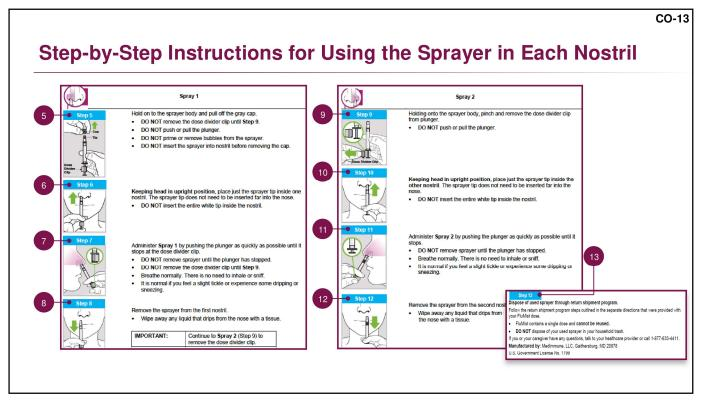
1. Ambrose CS, Wu X. Vaccine. 2012;31:857-860; 2. Burgess TH et al. Vaccine. 2015;33:3894-3899; 3. Jhaveri R, Allyne K. Clin Ther. 2017;39:204-211.e4

| Confirm intended users can administer FluMist to themselves or to an appropriate child without errors or difficulties that could result in administration failure |
|---|
| Adult patients aged 18 to 49 years (self-administered) Adult caregivers (≥18 years) who administer to adults or children (2-17 years) |
| Intended to reflect mix of male/female participants, race, educational background, right/left handedness, with or without nasal spray experience |
| |

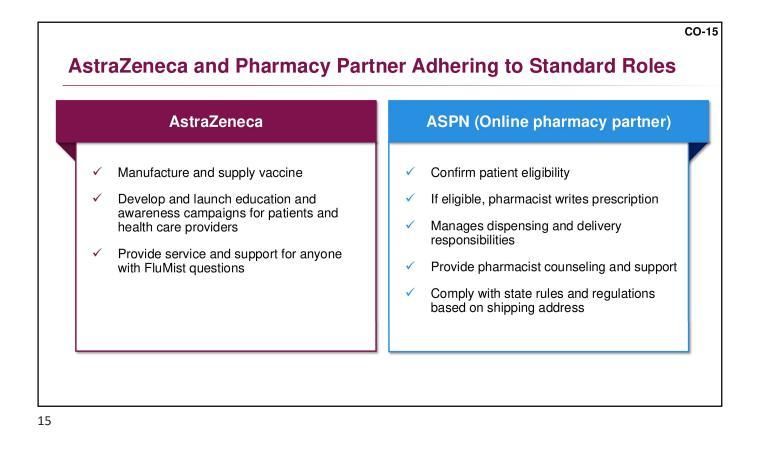
| | | y Final Study Outcomes Confirm fely and Correctly by Intended Users |
|---------------------|------------------------------------|---|
| Study Population | Representative | le adults and caregivers e of intended users for FluMist for SA s balanced between adult patients and caregivers |
| | Evaluation | Results |
| | | 1000/ of inter ded wears (20/00) demonstrated ability to |
| | Simulated Use | 100% of intended users (30/30) demonstrated ability to deliver full dose of FluMist without introducing patterns of use errors or difficulties that could result in vaccination failure or misadministration |

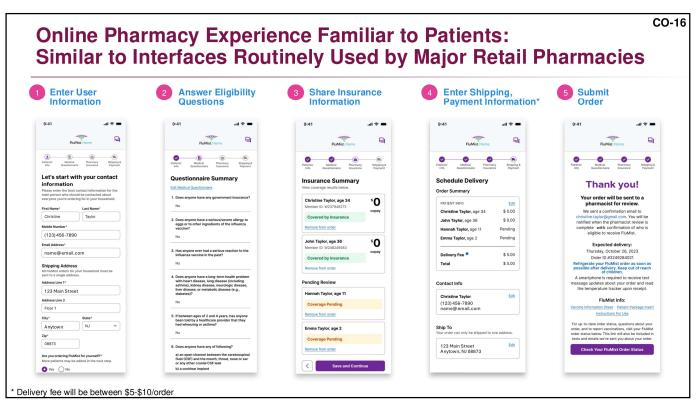
| Top of Packa | age | |
|---|--|--|
| NDC 66019-311-01 2024-2025 FORMULA Influenza Vaccine Live, Intranasal FluMist. | Rx only Store FluMist sprayer refrigerated at 35°F to 46°F (2°C to 6°C) in original carton to protect from light. Do not freeze. Do not expose to temperatures greater than 77°F (25°C). | INSTRUCTIONS FOR USE FluMist® (FLEW-mĭst) (Influenza Vaccine Live, Intranasal) Nasal Spray |
| FOR INTRANASAL USE | Keep out of reach of children. | This Instructions for Use contains information on how to use FluMist. Even if you have previously used FluMist, there may be new information. This information does not take the place of talking to a healthcare provider about whether to use FluMist. |
| ↑ Lift Here to Open | | If you or your caregiver have any questions, talk to a healthcare provider or call MedImmune information center 1-877-633-4411. |
| View Once Top I | Is Lifted | Unfold to view full Instructions for Use |
| Each FluMist Nasal Sprayer Con | ntains 1 Dose Spray 2 | Each FluMist Nasal Sprayer Contains 1 Dose (2 Sprays) |
| I Dose = 2 Barrys Barrys for scale I More than 1 Barrys for scale I More than 1 Barrys for scale I More than 1 Barrys for scale of the scale of | DR USE | 1 Dose = 2 Sprays Spray 1 Spray 2 1 spray for each nostril. Image: Constraint of the spray for each nostril. Image: Constraint of the spray for each nostril. |
| 2025-26 FluMist ima | ge to be | IMPORTANT: DO NOT remove the dose divider clip until Spray 2 (Step 9). |

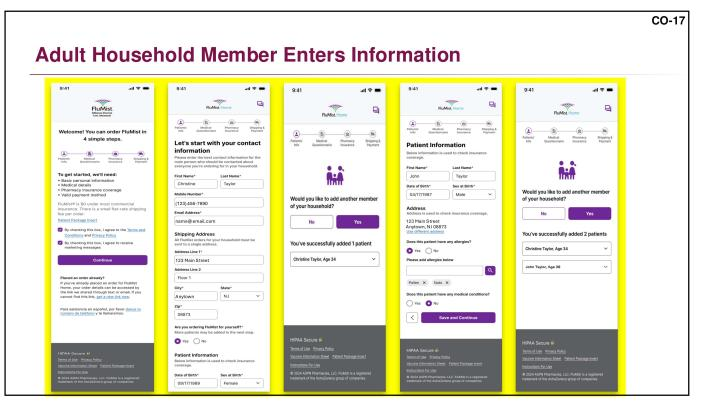


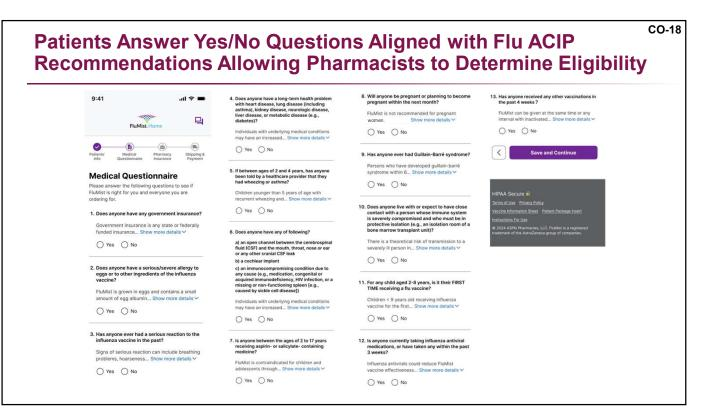


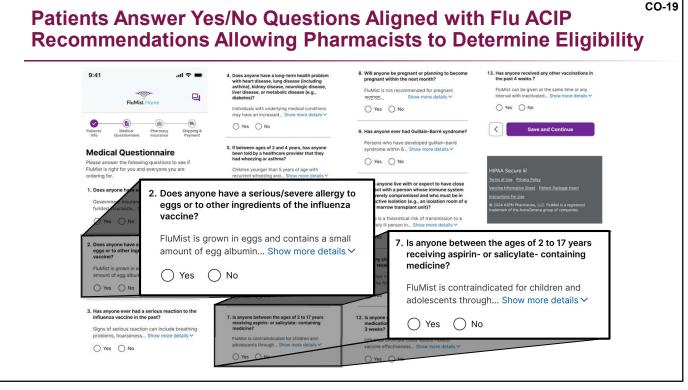


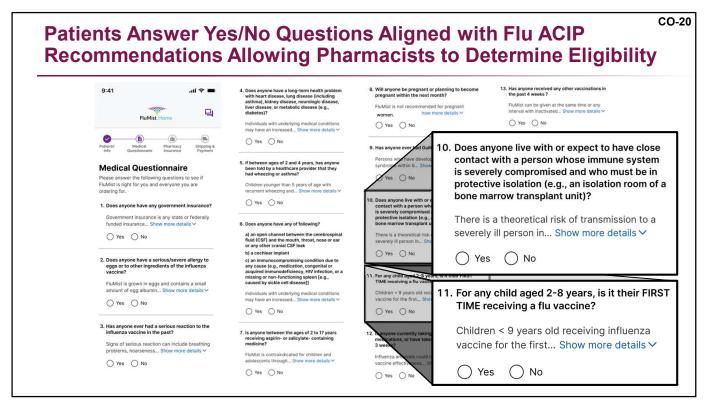


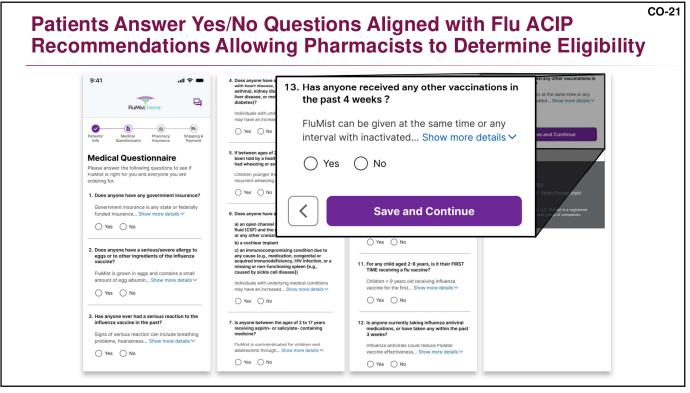


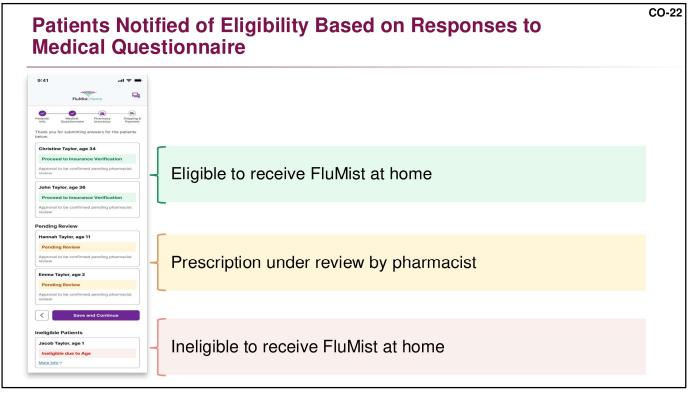


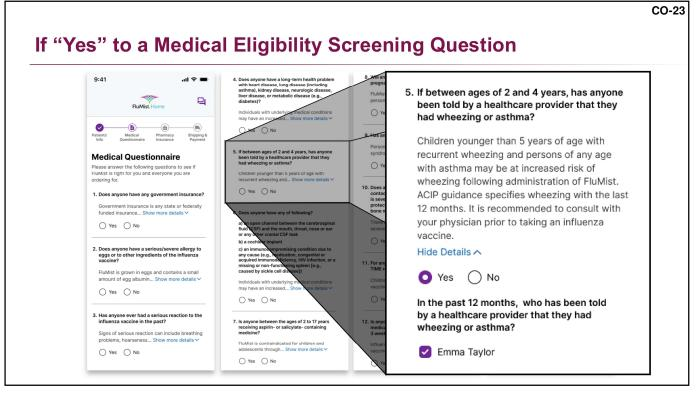




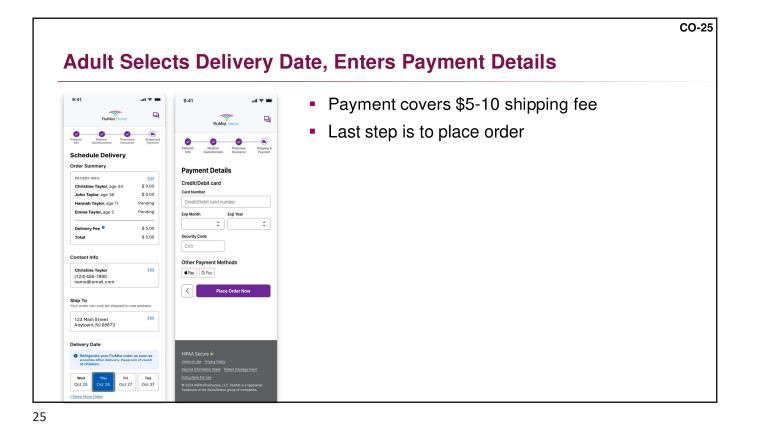


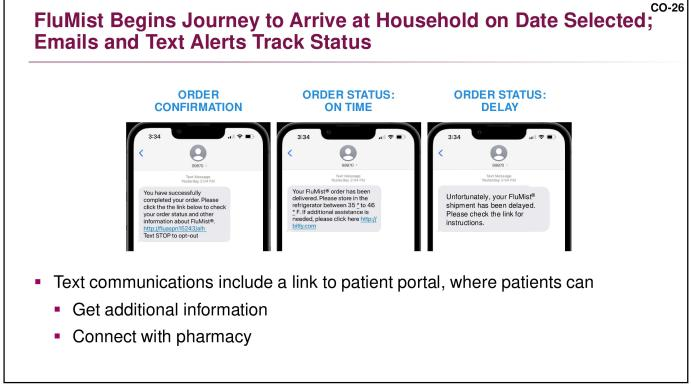






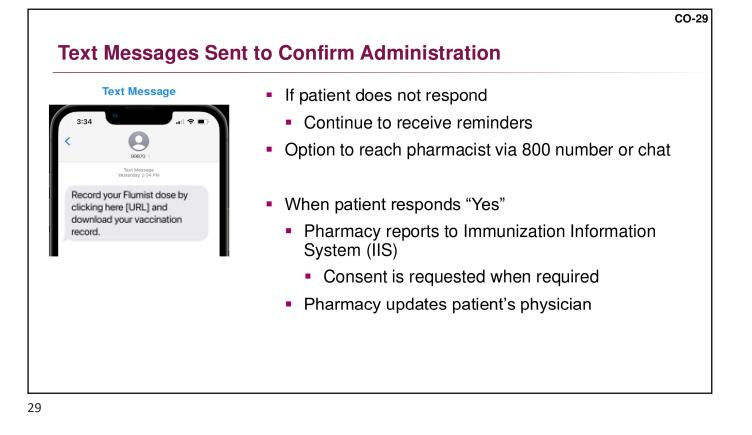


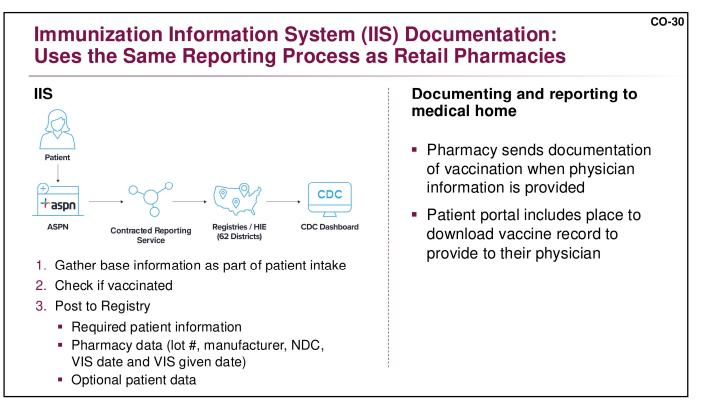




CO-27 Instructions for Storing FluMist Before Use Provided Via Text, **Email, and Included Inside Package** Messages provide exact delivery date Information sheet visible as soon as package is opened Lists contents, including FluMist devices and cold packs Our records show you received your order. Please keep FluMist Includes instructions for storing in refrigerator until refrigerated. For next steps on how to use FluMist, please click use here: http://fluaspn15243/alh. Provides multiple ways to access administration instructions **Influenza Vaccine** QR code links to Live, Intranasal FluMist. "how-to" videos on website Scan to learn more or visit www.flumist.com How-to videos not yet available 27

CO-28 Shipping and Handling Process Delivers FluMist to the Right Patient, at the Right Time, at the Right Temperature Shipped under strict cold chain procedures Instructions + disposal envelope using validated storage, packaging, and delivery methods Cooler lid Reviewed, approved by FDA as part of sBLA Chill packs Requires 2-day shipping or less Inner box Packaging can hold up to 4 FluMist devices (FluMist and temperature monitor) Chill packs Includes Vaccine Information Statement (VIS) Cooler Patients can scan a temperature monitor to Outer box confirm vaccine stayed within temperature range during shipping process





CO-31 **Return Shipment Program Ensures Appropriate Disposal** Return shipment instructions and materials included in FluMist packaging Used FluMist devices placed inside prepaid, pre-labeled envelope Holds multiple used FluMist devices Placed into home mailbox **HUARDAN** THIS PACKAGE MUST BE USED Delivered to medical waste company for disposal



